

REPORT-I

DAILY OBLIGATION SUMMARY REPORT

Daily Trade Report

Period	Qty in MW	Rate/MWh	Amount in ₹	Period	Qty in MW	Rate/MWh	Amount in ₹
00:00 - 00:15	7.00	1,969.62	-3,446.84	12:00 - 12:15	7.00	1,979.47	-3,464.0
00:15 - 00:30	7.00	1,959.98	-3,429.97	12:15 - 12:30	7.00	1,979.32	-3,463.8
00:30 - 00:45	7.00	1,969.71	-3,446.99	12:30 - 12:45	7.00	1,979.20	-3,463.6
00:45 - 01:00	7.00	1,969.23	-3,446.15	12:45 - 13:00	7.00	1,979.07	-3,463.3
01:00 - 01:15	7.00	1,959.61	-3,429.32	13:00 - 13:15	7.00	1,889.90	-3,307.3
01:15 - 01:30	7.00	1,939.99	-3,394.98	13:15 - 13:30	7.00	1,889.98	-3,307.4
01:30 - 01:45	7.00	1,939.94	-3,394.90	13:30 - 13:45	7.00	1,899.49	-3,324.1
01:45 - 02:00	7.00	1,939.65	-3,394,39	13:45 - 14:00	7.00	1,979.35	-3,463,8
02:00 - 02:15	7.00	1,959.87	-3,429.77	14:00 - 14:15	7.00	1,979.80	-3,464.6
02:15 - 02:30	7.00	1,959.42	-3,428.99	14:15 - 14:30	7.00	1,999.43	-3,499,0
02:30 - 02:45	7.00	1,959.25	-3,428.69	14:30 - 14:45	7.00	1,999.66	-3,499.4
02:45 - 03:00	7.00	1,959.76	-3,429.58	14:45 - 15:00	7.00	1,999.99	-3,499.9
03:00 - 03:15	7.00	2,139.03	-3,743.30	15:00 - 15:15	7.00	2,000.59	-3,501.0
03:15 - 03:30	7.00	2,069.80	-3,622.15	15:15 - 15:30	7.00	1,979.17	-3,463.5
03:30 - 03:45	7.00	2,069.26	-3,621.21	15:30 - 15:45	7.00	1,979.12	-3,463.4
03:45 - 04:00	7.00	1,999.49	-3,499.11	15:45 - 16:00	7.00	1,830.00	-3,202.5
04:00 - 04:15	7.00	1,999.13	-3,498.48	16:00 - 16:15	7.00	1,889.02	-3,305.7
04:15 - 04:30	7.00	1,979.79	-3,464.63	16:15 - 16:30	7.00	1,839.61	-3,219.3
04:30 - 04:45	7.00	1,979.52	-3,464,16	16:30 - 16:45	7.00	1,839.06	-3,218.3
04:45 - 05:00	7.00	1,969.45	-3,446.54	16:45 - 17:00	7.00	1,829.95	-3,202.4
05:00 - 05:15	7,00	1,959.61	-3,429,32	17:00 - 17:15	7.00	1,829.78	-3,202.1
05:15 - 05:30	7.00	1,939.24	-3,393.67	17:15 - 17:30	7.00	1,829.32	-3,201.3
05:30 - 05:45	7.00	1,839.97	-3,219.95	17:30 - 17:45	7.00	1,829.15	-3,201.0
05:45 - 06:00	7.00	1,839.14	-3,218.50	17:45 - 18:00	7.00	1,829.05	-3,200.8
06:00 - 06:15	7.00	1,900.84	-3,326.47	18:00 - 18:15	7.00	1,919.69	-3,359.4
06:15 - 06:30	7.00	1,909.43	-3,341.50	18:15 - 18:30	7.00	1,939.49	-3,394.1
06:30 - 06:45	7.00	1,909.83	-3,342.20	18:30 - 18:45	7.00	2,069.85	-3,622.2
06:45 - 07:00	7.00	1,909.82	-3,342.19	18:45 - 19:00	7.00	2,069.50	-3,621.6
07:00 - 07:15	7.00	1,929.23	-3,376.15	19:00 - 19:15	7.00	2,689.99	-4,707.4
07:15 - 07:30	7.00	1,929.29	-3,376.26	19:15 - 19:30	7.00	2,999.20	-5,248.6
07:30 - 07:45	7.00	1,929.07	-3,375.87	19:30 - 19:45	7.00	3,049.57	-5,336.7
07:45 - 08:00	7.00	1,929.08	-3,375.89	19:45 - 20:00	7.00	3,150.56	-5,513.4
08:00 - 08:15	7.00	1,929.45	-3,376.54	20:00 - 20:15	7.00	3,149.34	-5,511.3
08:15 - 08:30	7.00	1,929.78	-3,377.12	20:15 - 20:30	7.00	3,099.35	-5,423.8
08:30 - 08:45	7.00	1,969.64	-3.446.87	20:30 - 20:45	7.00	3,049.35	-5,336.3
08:45 - 09:00	7.00	1,969.02	-3,445.79	20:45 - 21:00	7.00	3,000.14	-5,250.2
09:00 - 09:15	7.00	1,989.51	-3,481.64	21:00 - 21:15	7.00	2,999.75	-5,249.5
09:15 - 09:30	7.00	2,000.31	-3,500.54	21:15 - 21:30	7.00	2,999.50	-5,249.1
09:30 - 09:45	7.00	2,049.37	-3,586.40	21:30 - 21:45	7.00	2,999.34	-5,248.8
09:45 - 10:00	7.00	2,049.45	-3,586.54		7.00	2,999.32	-5,248.8
10:00 - 10:15	7.00	1,989.90	Contraction of the second second	22:00 - 22:15	7.00	2,582.72	-4,519.7
10:15 - 10:30	7.00	1,989.61	-3,481.82	22:15 - 22:30	7.00	2,600.51	-4,519.7
10:30 - 10:30	7.00	2,019.50	-3,461.62		7.00	2,600.51	-4,500.8
10:30 - 10:45	7.00	2,019.50	-3,534.13	22:30 - 22:45	7.00	2,571.92	-4,500.8
11:00 - 11:15 11:15 - 11:30	7.00	2,049.28	-3,586.24	23:00 - 23:15	7.00	2,399.00	-4,198.2
	7.00	2,049.42	-3,586.49	23:15 - 23:30	7.00	2,349.82	-4,112.1
11:30 - 11:45	7.00	2,049.88	-3,587.29	23:30 - 23:45	7.00	2,299.20	-4,023.6
11:45 - 12:00	7.00	2,049.83 Total Trade	-3,587.20	23:45 - 24:00	7.00	2,249.63	-3,936.8



Authorised Signatory

Name

: Akhilesh Awasthy



Trading Date Entity ID Portfolio Code : 1-Sep-16 : N1HR0MPL0000 : E1DV0MPL0572 Delivery Date Entity Name Portfolio Name : 2-Sep-16

REPORT - I

: Mittal Processors Pvt Ltd : India_Power_Corporation_Limited_(I

PCL)

-440,928.00	Funds Payin(-) / Payout(+)			
	Charges			
-4.51	> NLDC Application Fees			
-38,254.80	> CTU Transmission Charges			
-200.00*	> NLDC Scheduling & Operating Charges - Buy			
0.00	> NLDC Scheduling & Operating Charges - Sell			
-17,960.00	> STU Transmission Charges			
0.00	> Distribution Charges			
0.00	> Any other Charges			
-1,000.00	> SLDC Scheduling and Operating Charges			
0.00	> ALDC Scheduling and Operating Charges			
-4,490.00	Fees			
-628.60	> Service Tax on Fees			
-22.45	> Swachh Bharat Cess			
-22.45	> Krishi Kalyan Cess			
-503,510.81	Total			

Remarks :

- NLDC Application Fee = ₹ 5,000.00 / (No of Successful Portfolios - 1,108).

- Injection CTU Transmission Charges = ₹ 120.90/ MWh.

- Drawal CTU Transmission Charges = ₹ 170.40/ MWh.

- NLDC Scheduling & Operating Charges - Buy = ₹ 1.00 x (Total Traded Buy Qty in MWh)

NLDC Scheduling & Operating Charges - Sell = ₹ 1.00 x (Total Traded Sell Qty in MWh)

* Max Charges applied

- State Transmission/Distribution Charges and Scheduling and Operating Charges are as per the Rate specified in Standing Clearance.






REPORT - I

Daily Trade Report

Period	Qty in MW	Rate/MWh	Amount in ₹	Period	Qty in MW	Rate/MWh	Amount in ₹
00:00 - 00:15	9.50	1,889.75	-4,488.16	12:00 - 12:15	10.00	1,889.21	-4,723.0
00:15 - 00:30	9.50	1,889.38	-4,487.28	12:15 - 12:30	10.00	1,889.12	-4,722.8
00:30 - 00:45	9.50	1,889.23	-4,486.92	12:30 - 12:45	10.00	1,889.28	-4,723.2
00:45 - 01:00	9.50	1,869.88	-4,440.97	12:45 - 13:00	10.00	1,889.04	-4,722.6
01:00 - 01:15	9.50	1,869.37	-4,439.75	13:00 - 13:15	10.00	1,860.10	-4,650,2
01:15 - 01:30	9.50	1,869.09	-4,439.09	13:15 - 13:30	10.00	1,840.61	-4,601.5
01:30 - 01:45	9.50	1,819.92	-4,322.31	13:30 - 13:45	10.00	1,846.76	-4,616.9
01:45 - 02:00	9.50	1,819.70	-4,321.79	13:45 - 14:00	10.00	1,859.08	-4,647.7
02:00 - 02:15	9.50	1,830.26	-4,346.87	14:00 - 14:15	10.00	1,889.30	-4,723.2
02:15 - 02:30	9.50	1,869.26	-4,439.49	14:15 - 14:30	10.00	1,889.71	-4,724.2
02:30 - 02:45	9.50	1,869.16	-4,439.26	14:30 - 14:45	10.00	1,900.30	-4,750.7
02:45 - 03:00	9.50	1,869.11	-4,439.14	14:45 - 15:00	10.00	1,969.25	-4,923.1
03:00 - 03:15	9.50	1,829.87	-4,345.94	15:00 - 15:15	10.00	1,889.07	-4,722.6
03:15 - 03:30	9.50	1,829.70	-4,345.54	15:15 - 15:30	10.00	1,889.15	-4,722.8
03:30 - 03:45	9.50	1,829.57	-4,345.23	15:30 - 15:45	10.00	1,884.42	-4,711.0
03:45 - 04:00	9.50	1,829.32	-4,344.64	15:45 - 16:00	10.00	1,849.84	-4,624.6
04:00 - 04:15	9.50	1,829.47	-4,344.99	16:00 - 16:15	10.00	1,819.88	-4,549.7
04:15 - 04:30	9.50	1,829.23	-4,344.42	16:15 - 16:30	10.00	1,819.99	-4,549.9
04:30 - 04:45	9.50	1,829.37	-4,344.75	16:30 - 16:45	10.00	1,819.84	-4,549.6
04:45 - 05:00	9.50	1,829.25	-4,344.47	16:45 - 17:00	10.00	1,819.57	-4,548.9
05:00 - 05:15	9.50	1,829.05	-4,343.99	17:00 - 17:15	10.00	1,819.52	-4,548.8
05:15 - 05:30	9.50	1,819.65	-4,321.67	17:15 - 17:30	10.00	1,819.35	-4,548.3
05:30 - 05:45	9.50	1,729.91	-4,108.54	17:30 - 17:45	10.00	1,819,10	-4,547.7
05:45 - 06:00	9.50	1,800.70	-4,276.66	17:45 - 18:00	10.00	1,819.31	-4,548.2
06:00 - 06:15	9.50	1,819.19	-4,320.58	18:00 - 18:15	10.00	1,889.31	-4,723.2
06:15 - 06:30	9.50	1,819.37	-4,321.00	18:15 - 18:30	10.00	1,929.90	-4,824.7
06:30 - 06:45	9.50	1,819.17	-4,320.53	18:30 - 18:45	10.00	2,069.32	-5,173.3
06:45 - 07:00	9.50	1,819.37	-4,321.00	18:45 - 19:00	10.00	2,029.16	-5,072.9
07:00 - 07:15	10.00	1,850.17	-4,625.43	19:00 - 19:15	10.00	2,299.20	-5,748.0
07:15 - 07:30	10.00	1,820.02	-4,550.05	19:15 - 19:30	10.00	2,699.55	-6,748.8
07:30 - 07:45	10.00	1,819.86	-4,549.65	19:30 - 19:45	10.00	3,010.23	
07:45 - 08:00	10.00	1,819.86	-4,549.65	19:45 - 20:00	10.00		-7,525.5
08:00 - 08:15	10.00	1,850.05	-4,625.13	20:00 - 20:15	7.00	3,010.20	-7,525.5
08:15 - 08:30	10.00	1,870.72	-4,676.80	20:00 - 20:15	7.00	2,999.46	-5,249.0
08:30 - 08:45	10.00	1,870.72	-4,723.00	20:15 - 20:30	7.00	2,899.90	-5,074.8
08:45 - 09:00	10.00	1,889.19	-4,722.98		7.00		-5,076.5
09:00 - 09:15	10.00	1,819.45	-4,722.98	20:45 - 21:00	7.00	2,899.18	-5,073.5
09:15 - 09:30	10.00	1,819.67	-4,549.18	21:00 - 21:15 21:15 - 21:30		2,699.05	-4,723.3
09:30 - 09:45	10.00				7.00	2,529.57	-4,426.7
09:45 - 10:00	10.00	1,819.85	-4,549.63	21:30 - 21:45	7.00	2,420.19	-4,235.3
	10.00	1,820.00	-4,550.00	21:45 - 22:00	7.00	2,249.18	-3,936.0
10:00 - 10:15		1,826.88	-4,567.20	22:00 - 22:15	7.00	2,059.81	-3,604.6
10:15 - 10:30	10.00	1,889.06	-4,722.65 -4,723.03	22:15 - 22:30	7.00	2,059.59	-3,604.2
10:30 - 10:45	10.00	1,889.21		22:30 - 22:45	7.00	2,059.82	-3,604.6
10:45 - 11:00	10.00	1,889.50	-4,723.75	22:45 - 23:00	7.00	2,059.87	-3,604.7
11:00 - 11:15	10.00	1,899.47	-4,748.68	23:00 - 23:15	7.00	2,059.99	-3,604.9
11:15 - 11:30	10.00	1,900.10	-4,750.25	23:15 - 23:30	7.00	2,060.00	-3,605.0
11:30 - 11:45	10.00	1,929.14	-4,822.85	23:30 - 23:45	7.00	2,059.50	-3,604.1
11:45 - 12:00	10.00	1,929.14	-4,822.85	23:45 - 24:00	7.00	2,039.74	-3,569.5



Authorised Signatory

- N	Jai	me	2	
	- 41	in c		

Designation : Director Market Operations

: Akhilesh Awasthy



Trading Date Entity ID Portfolio Code 2-Sep-16
 N1HR0MPL0000
 E1DV0MPL0572

Delivery Date Entity Name Portfolio Name : 3-Sep-16

- Mittal Processors Pvt Ltd
- : India_Power_Corporation_Limited_(I PCL)

REPORT - I

•	Funds Payin(-) / Payout(+)	-485,021.99
•	Charges	
	> NLDC Application Fees	-4.26
	> CTU Transmission Charges	-38,254.80
	> NLDC Scheduling & Operating Charges - Buy	-200.00*
	> NLDC Scheduling & Operating Charges - Sell	0.00
	> STU Transmission Charges	-17,960.00
	> Distribution Charges	0.00
	> Any other Charges	0,00
	> SLDC Scheduling and Operating Charges	-1,000.00
	> ALDC Scheduling and Operating Charges	0.00
•	Fees	-4,490.00
	> Service Tax on Fees	-628.60
	> Swachh Bharat Cess	-22.45
	> Krishi Kalyan Cess	-22.45
	Total	-547,604.55

Remarks :

- NLDC Application Fee = ₹ 5,000.00 / (No of Successful Portfolios - 1,174).

- Injection CTU Transmission Charges = ₹ 120.90/ MWh.

- Drawal CTU Transmission Charges = ₹ 170.40/ MWh.

- NLDC Scheduling & Operating Charges - Buy = ₹ 1.00 x (Total Traded Buy Qty in MWh)

NLDC Scheduling & Operating Charges - Sell = ₹ 1.00 x (Total Traded Sell Qty in MWh)

* Max Charges applied

- State Transmission/Distribution Charges and Scheduling and Operating Charges are as per the Rate specified in Standing Clearance.





REPORT-I

Daily Trade Report

Period	Qty in MW	Rate/MWh	Amount in ₹	Period	Qty in MW	Rate/MWh	Amount in ₹
00:00 - 00:15	9.50	2,299.10	-5,460.36	12:00 - 12:15	10.00	1,889.92	-4,724.8
00:15 - 00:30	9.50	2,221.88	-5,276.97	12:15 - 12:30	10.00	1,889.95	-4,724.8
00:30 - 00:45	9.50	2,251.96	-5,348.41	12:30 - 12:45	10.00	1,889.91	-4,724.7
00:45 - 01:00	9.50	2,199.20	-5,223.10	12:45 - 13:00	10.00	1,889.83	-4,724.5
01:00 - 01:15	9.50	2,200.11	-5,225,26	13:00 - 13:15	10.00	1,889.23	-4,723.0
01:15 - 01:30	9.50	2,144.85	-5,094.02	13:15 - 13:30	10.00	1,889.34	-4,723.3
01:30 - 01:45	9.50	2,150.02	-5,106.30	13:30 - 13:45	10.00	1,889.58	-4,723.9
01:45 - 02:00	9.50	2,089.88	-4,963.47	13:45 - 14:00	10.00	1,889,89	-4,724.7
02:00 - 02:15	9.50	2,004.43	-4,760.52	14:00 - 14:15	10.00	1,969.60	-4,924.0
02:15 - 02:30	9.50	2,002.05	-4,754.87	14:15 - 14:30	10.00	2,109.01	-5,272.5
02:30 - 02:45	9.50	2,000.88	-4,752.09	14:30 - 14:45	10.00	2,109,99	-5,274.9
02:45 - 03:00	9.50	2,000.78	-4,751.85	14:45 - 15:00	10.00	2,144.95	-5,362.3
03:00 - 03:15	9.50	1,929.06	-4,581.52	15:00 - 15:15	10.00	2,199.38	-5,498.4
03:15 - 03:30	9.50	1,899.99	-4,512.48	15:15 - 15:30	10.00	2,199.13	-5,497.8
03:30 - 03:45	9.50	1,899.64	-4,511.65	15:30 - 15:45	10.00	2,109.49	-5,273.7
03:45 - 04:00	9.50	1,889.97	-4,488.68	15:45 - 16:00	10.00	2,109.04	-5,272.6
04:00 - 04:15	9.50	1,889.55	-4,487.68	16:00 - 16:15	10.00	2,109.12	-5,272.8
04:15 - 04:30	9.50	1,889.25	-4,486.97	16:15 - 16:30	10.00	2,109.12	-5,272.9
04:30 - 04:45	9.50	1,889.12	-4,486.66	16:30 - 16:45	10.00	2,109.36	-5,272.3
04:45 - 05:00	9.50	1,889.22	-4,486,90	16:45 - 17:00	10.00	2,109.02	-5,273.4
05:00 - 05:15	9.50	1,899.72	-4,480.90	17:00 - 17:15	10.00	2,109.61	
05:15 - 05:30	9.50	1,899.27			1.000		-5,274.0
05:30 - 05:45	9.50		-4,510.77 -4,488.56	17:15 - 17:30	10.00	1,900.71	-4,751.7
05:45 - 06:00		1,889.92		17:30 - 17:45	10.00	1,889.84	-4,724.6
05:45 - 06:00	9.50 9.50	1,819.61	-4,321.57	17:45 - 18:00	10.00	1,889.61	-4,724.0
	9.50	1,889.43	-4,487.40	18:00 - 18:15	10.00	2,144.52	-5,361.3
06:15 - 06:30	9.50	1,889.62	-4,487.85	18:15 - 18:30	10.00	2,287.82	-5,719.5
06:30 - 06:45		1,889.66	-4,487.94	18:30 - 18:45	10.00	2,199.83	-5,499.5
06:45 - 07:00	9.50	1,889.83	-4,488.35	18:45 - 19:00	10.00	2,500.26	-6,250.6
07:00 - 07:15	10.00	1,899.20	-4,748.00	19:00 - 19:15	10.00	2,999.04	-7,497.6
07:15 - 07:30	10.00	1,899.05	-4,747.63	19:15 - 19:30	10.00	3,569.61	-8,924.0
07:30 - 07:45	10.00	1,899.13	-4,747.83	19:30 - 19:45	10.00	3,569.55	-8,923.8
07:45 - 08:00	10.00	1,899.09	-4,747.73	19:45 - 20:00	10.00	3,600.04	-9,000.1
08:00 - 08:15	10.00	1,899.63	-4,749.08	20:00 - 20:15	7.00	3,500.82	-6,126.4
08:15 - 08:30	10.00	1,896.75	-4,741.88	20:15 - 20:30	7.00	3,249.92	-5,687.3
08:30 - 08:45	10.00	1,899.64	-4,749.10	20:30 - 20:45	7.00	3,200.74	-5,601.3
08:45 - 09:00	10.00	1,899.78	-4,749.45	20:45 - 21:00	7.00	3,200.54	-5,600.9
09:00 - 09:15	10.00	1,889.96	-4,724.90	21:00 - 21:15	7.00	2,999.11	-5,248.4
09:15 - 09:30	10.00	1,899.74	-4,749.35	21:15 - 21:30	7.00	2,601.55	-4,552.7
09:30 - 09:45	10.00	1,929.01	-4,822.53	21:30 - 21:45	7.00	2,944.08	-5,152.1
09:45 - 10:00	10.00	1,929.76	-4,824.40		7.00	2,606.66	-4,561.6
10:00 - 10:15	10.00	1,929.48		22:00 - 22:15	7.00	2,608.65	-4,565.1
10:15 - 10:30	10.00	1,989.28	-4,973.20	22:15 - 22:30	7.00	2,608.55	-4,564.9
10:30 - 10:45	10.00	1,999.39	-4,998.48	22:30 - 22:45	7.00	2,609.07	-4,565.8
10:45 - 11:00	10.00	2,009.35	-5,023.38	22:45 - 23:00	7.00	2,606.58	-4,561.5
11:00 - 11:15	10.00	1,989.98	-4,974.95	23:00 - 23:15	7.00	2,499.38	-4,373.9
11:15 - 11:30	10.00	1,999.29	-4,998.23	23:15 - 23:30	7.00	2,420.75	-4,236.3
11:30 - 11:45	10.00	2,009.18	-5,022.95	23:30 - 23:45	7.00	2,399.13	-4,198.4
11:45 - 12:00	10.00	2,009.18	-5,022.95	23:45 - 24:00	7.00	2,301.55	-4,027.7
		Total Trade	e (Buy + Sell) MWh		224.5000		-485,021.9



Authorised Signatory

Name

: Akhilesh Awasthy



REPORT-1

Trading Date Entity ID Portfolio Code 3-Sep-16 N1HR0MPL0000 E1DV0MPL0572 Delivery Date Entity Name Portfolio Name 4-Sep-16

- Mittal Processors Pvt Ltd
- : India_Power_Corporation_Limited_(I PCL)

-426,594.23	Funds Payin(-) / Payout(+)	
	Charges	•
-4.5	> NLDC Application Fees	
-38,254.80	> CTU Transmission Charges	
-200.00	> NLDC Scheduling & Operating Charges - Buy	
0.00	> NLDC Scheduling & Operating Charges - Sell	
-17,960.00	> STU Transmission Charges	
0.00	> Distribution Charges	
0.00	> Any other Charges	
-1,000.00	> SLDC Scheduling and Operating Charges	
0.00	> ALDC Scheduling and Operating Charges	
-4,490.00	Fees	•
-628.60	> Service Tax on Fees	
-22.45	> Swachh Bharat Cess	
-22.45	> Krishi Kalyan Cess	
-489,177.04	Total	

Remarks :

- NLDC Application Fee = ₹ 5,000.00 / (No of Successful Portfolios - 1,109).

- Injection CTU Transmission Charges = ₹ 120.90/ MWh.

- Drawal CTU Transmission Charges = ₹ 170.40/ MWh.

- NLDC Scheduling & Operating Charges - Buy = ₹ 1.00 x (Total Traded Buy Qty in MWh)

NLDC Scheduling & Operating Charges - Sell = ₹ 1.00 x (Total Traded Sell Qty in MWh)

* Max Charges applied

- State Transmission/Distribution Charges and Scheduling and Operating Charges are as per the Rate specified in Standing Clearance.





REPORT-1

Daily Trade Report

Period	Qty in MW	Rate/MWh	Amount in ₹	Period	Qty in MW	Rate/MWh	Amount in ₹
00:00 - 00:15	9.50	2,029.31	-4,819.61	12:00 - 12:15	10.00	1,589.92	-3,974.8
00:15 - 00:30	9.50	2,029.28	-4,819.54	12:15 - 12:30	10.00	1,589.96	-3,974.
00:30 - 00:45	9.50	2,029.07	-4,819.04	12:30 - 12:45	10.00	1,800.36	-4,500.
00:45 - 01:00	9.50	2,000.13	-4,750.31	12:45 - 13:00	10.00	1,820.24	-4,550.6
01:00 - 01:15	9.50	1,999.53	-4,748.88	13:00 - 13:15	10.00	1,589.77	-3,974.4
01:15 - 01:30	9.50	1,909.84	-4,535.87	13:15 - 13:30	10.00	1,589.66	-3,974.1
01:30 - 01:45	9.50	1,909.62	-4,535.35	13:30 - 13:45	10.00	1,589.82	-3,974.5
01:45 - 02:00	9.50	1,909.03	-4,533.95	13:45 - 14:00	10.00	1,589.91	-3,974.3
02:00 - 02:15	9.50	1,889.92	-4,488.56	14:00 - 14:15	10.00	1,809.42	-4,523.5
02:15 - 02:30	9.50	1,889.79	-4,488.25	14:15 - 14:30	10.00	1,589.91	-3,974.3
02:30 - 02:45	9.50	1,909.30	-4,534.59	14:30 - 14:45	10.00	1,589.86	-3,974.6
02:45 - 03:00	9.50	1,909.15	-4,534.23	14:45 - 15:00	10.00	1,589.86	-3,974.6
03:00 - 03:15	9.50	1,879.17	-4,463.03	15:00 - 15:15	10.00	1,889.84	-4,724.6
03:15 - 03:30	9.50	1,809.77	-4,298.20	15:15 - 15:30	10.00	1,889.88	-4,724.7
03:30 - 03:45	9.50	1,809.56	-4,297.71	15:30 - 15:45	10.00	1,889.80	-4,724.5
03:45 - 04:00	9.50	1,809.32	-4,297.14	15:45 - 16:00	10.00	1,889.76	-4,724.4
04:00 - 04:15	9.50	1,809.12	-4,296.66	16:00 - 16:15	10.00	1,869.76	-4,674.4
04:15 - 04:30	9.50	1,699.92	-4,037.31	16:15 - 16:30	10.00	1,869.71	-4,674.2
04:30 - 04:45	9.50	1,699.61	-4,036.57	16:30 - 16:45	10.00	1,880.48	-4,701.2
04:45 - 05:00	9.50	1,699.44	-4,036.17	16:45 - 17:00	10.00	1,873.46	-4,683.6
05:00 - 05:15	9.50	1,579.89	-3,752.24	17:00 - 17:15	10.00	1,889.55	-4,723.8
05:15 - 05:30	9.50	1,579.87	-3,752.19	17:15 - 17:30	10.00	1,889.46	-4,723.6
05:30 - 05:45	9.50	1,579.80	-3,752.03	17:30 - 17:45	10.00	1,889.89	-4,724.7
05:45 - 06:00	9.50	1,579.72	-3,751.84	17:45 - 18:00	10.00	1,889.47	-4,723.6
06:00 - 06:15	9.50	1,769.38	-4,202.28	18:00 - 18:15	10.00	1,929.12	-4,822.8
06:15 - 06:30	9.50	1,769.46	-4,202.47	18:15 - 18:30	10.00	1,929.03	-4,822.5
06:30 - 06:45	9.50	1,769.58	-4,202.75	18:30 - 18:45	10.00	1,909.96	-4,774.9
06:45 - 07:00	9.50	1,769.72	-4,203.09	18:45 - 19:00	10.00	1,999.78	-4,999.4
07:00 - 07:15	10.00	1,769.59	-4,423.98	19:00 - 19:15	10.00	2,199.85	-5,499.6
07:15 - 07:30	10.00	1,769.61	-4,424.03	19:15 - 19:30	10.00	2,500.81	-6,252.0
07:30 - 07:45	10.00	1,769.59	-4,423.98	19:30 - 19:45	10.00	2,606.18	-6,515.4
07:45 - 08:00	10.00	1,769.56	-4,423.90	19:45 - 20:00	10.00	2,899.26	-7,248.1
08:00 - 08:15	10.00	1,769.50	-4,423.75	20:00 - 20:15	7.00	2,756.02	-4,823.0
08:15 - 08:30	10.00	1,769.47	-4,423.68	20:00 - 20:15	7.00	2,717.14	-4,755.0
08:30 - 08:45	10.00	1,769.64	-4,424.10	20:30 - 20:45	7.00	2,609.39	-4,566.4
08:45 - 09:00	10.00	1,769.73	-4,424.33	20:45 - 21:00	7.00	2,604.66	-4,558.1
09:00 - 09:15	10.00	1,749.04	-4,372.60	21:00 - 21:15	7.00	2,539.59	-4,444.2
09:15 - 09:30	10.00	1,749.43	-4,373.58	21:15 - 21:30	7.00	2,500.91	-4,376.5
09:30 - 09:45	10.00	1,749.53	-4,373.83	21:30 - 21:45	7.00	2,499.57	-4,374.2
09:45 - 10:00	10.00	1,749.40	-4,373.50		7.00	2,462.23	-4,308.9
10:00 - 10:15	10.00	1,749.74	-4,374.35		7.00	2,350.52	-4,113.4
10:15 - 10:30	10.00	1,749.74	-4,473.23	22:00 - 22:15 22:15 - 22:30	7.00	2,350.52	-4,113.4
10:30 - 10:45	10.00	1,749.98	-4,374.95	22:15 - 22:30	7.00	2,419.15	-4,235.0
10:45 - 11:00	10.00	1,749.98	-4,374.95	22:45 - 23:00	7.00	2,199.75	
11:00 - 11:15	10.00	1,750.00	-4,475.00		7.00	i su a a a a a a a	-3,551.1
	a set to de la			23:00 - 23:15		2,029.17	-3,551.0
11:15 - 11:30	10.00	1,789.04	-4,472.60	23:15 - 23:30	7.00	2,000.99	-3,501.7
11:30 - 11:45		1,820.50	-4,551.25	23:30 - 23:45	7.00	2,029.07	-3,550.8
11:45 - 12:00	10.00	1,822.26	-4,555.65 (Buy + Sell) MWh	23:45 - 24:00	7.00	2,000.72	-3,501.2



Authorised Signatory

Name

: Akhilesh Awasthy



Trading Date Entity ID Portfolio Code 4-Sep-16 N1HR0MPL0000 E1DV0MPL0572 Delivery Date Entity Name Portfolio Name 5-Sep-16
 Mittal Processors Pvt Ltd
 India_Power_Corporation_Limited_(I PCL)

REPORT - I

•	Funds Payin(-) / Payout(+)	-439,054,43
•	Charges	
	> NLDC Application Fees	-4.37
-	> CTU Transmission Charges	-38,254.80
	> NLDC Scheduling & Operating Charges - Buy	-200.00*
	> NLDC Scheduling & Operating Charges - Sell	0.00
	> STU Transmission Charges	-17,960.00
	> Distribution Charges	0.00
	> Any other Charges	0.00
	> SLDC Scheduling and Operating Charges	-1,000.00
	> ALDC Scheduling and Operating Charges	0.00
•	Fees	-4,490.00
	> Service Tax on Fees	-628.60
	> Swachh Bharat Cess	-22.45
	> Krishi Kalyan Cess	-22.45
•	Total	-501,637.10

Remarks :

- NLDC Application Fee = ₹ 5,000.00 / (No of Successful Portfolios - 1,144).

- Injection CTU Transmission Charges = ₹ 120.90/ MWh.

- Drawal CTU Transmission Charges = ₹ 170.40/ MWh.

- NLDC Scheduling & Operating Charges - Buy = ₹ 1.00 x (Total Traded Buy Qty in MWh)

NLDC Scheduling & Operating Charges - Sell = ₹ 1.00 x (Total Traded Sell Qty in MWh)

* Max Charges applied

- State Transmission/Distribution Charges and Scheduling and Operating Charges are as per the Rate specified in Standing Clearance.

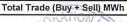




REPORT - I

Daily Trade Report

Period	Qty in MW	Rate/MWh	Amount in ₹	Period	Qty in MW	Rate/MWh	Amount in ₹
00:00 - 00:15	9.50	2,029.04	-4,818.97	12:00 - 12:15	10.00	1,889.62	-4,724.0
00:15 - 00:30	9.50	1,969.31	-4,677.11	12:15 - 12:30	10.00	1,889.65	-4,724.
00:30 - 00:45	9.50	1,900.94	-4,514.73	12:30 - 12:45	10.00	1,889.58	-4,723.9
00:45 - 01:00	9.50	1,889.97	-4,488.68	12:45 - 13:00	10.00	1,889.62	-4,724.0
01:00 - 01:15	9.50	1,969.13	-4,676.68	13:00 - 13:15	10.00	1,889.17	-4,722.9
01:15 - 01:30	9.50	1,909.22	-4,534.40	13:15 - 13:30	10.00	1,889.07	-4,722.0
01:30 - 01:45	9.50	1,889.70	-4,488,04	13:30 - 13:45	10.00	1,889.50	-4,723.3
01:45 - 02:00	9.50	1,889.15	-4,486.73	13:45 - 14:00	10.00	1,889.58	-4,723.9
02:00 - 02:15	9.50	1,889.40	-4,487.33	14:00 - 14:15	10.00	1,889.37	-4,723.4
02:15 - 02:30	9.50	1,889.32	-4,487.14	14:15 - 14:30	10.00	1,889.44	-4,723.0
02:30 - 02:45	9.50	1,889.17	-4,486.78	14:30 - 14:45	10.00	1,859.89	-4,649.
02:45 - 03:00	9.50	1,889.04	-4,486,47	14:45 - 15:00	10.00	1,889.21	-4,723.0
03:00 - 03:15	9.50	1,819.48	-4,321.27	15:00 - 15:15	10.00	1,890.00	-4,725.0
03:15 - 03:30	9,50	1,819.30	-4,320.84	15:15 - 15:30	10.00	1,889.79	-4,724.4
03:30 - 03:45	9.50	1,819.10	-4,320.36	15:30 - 15:45	10.00	1,889.56	-4,723.9
03:45 - 04:00	9.50	1,749.81	-4,155.80	15:45 - 16:00	10.00	1,889.66	-4,724.1
04:00 - 04:15	9.50	1,749.58	-4,155.25	16:00 - 16:15	10.00	1,859.59	-4,648.9
04:15 - 04:30	9.50	1,679.82	-3,989.57	16:15 - 16:30	10.00	1,859.92	-4,649.8
04:30 - 04:45	9.50	1,679.66	-3,989.19	16:30 - 16:45	10.00	1,889.71	-4,724.2
04:45 - 05:00	9.50	1,679.23	-3,988.17	16:45 - 17:00	10.00	1,889.62	-4,724.0
05:00 - 05:15	9.50	1,600.07	-3,800.17	17:00 - 17:15	10.00	1,900.86	-4,752.1
05:15 - 05:30	9.50	1,519.97	-3,609.93	17:15 - 17:30	10.00	1,900.32	-4,750.8
05:30 - 05:45	9.50	1,629.23	-3,869.42	17:30 - 17:45	10.00	1,889.85	-4,724.6
05:45 - 06:00	9.50	1,629.20	-3,869.35	17:45 - 18:00	10.00	1,889.87	-4,724.6
06:00 - 06:15	9.50	1,819.18	-4,320.55	18:00 - 18:15	10.00	1,909.11	-4,772.7
06:15 - 06:30	9.50	1,819.31	-4,320.86	18:15 - 18:30	10.00	1,889.54	-4,723.8
06:30 - 06:45	9.50	1,819.53	-4,321.38	18:30 - 18:45	10.00	1,889.08	-4,722.7
06:45 - 07:00	9.50	1,819.65	-4,321.67	18:45 - 19:00	10.00	1,929.98	-4,824.9
07:00 - 07:15	10.00	1,823.21	-4,558.03	19:00 - 19:15	10.00	2,249.79	-5,624.4
07:15 - 07:30	10.00	1,820.33	-4,550.83	19:15 - 19:30	10.00	2,529.47	-6,323.6
07:30 - 07:45	10.00	1,852.42	-4,631.05	19:30 - 19:45	10.00	3,049.66	-7,624.1
07:45 - 08:00	10.00	1,850.14	-4,625.35	19:45 - 20:00	10.00	3,199.03	-7,997.5
08:00 - 08:15	10.00	1,889.16	-4,722.90	20:00 - 20:15	7.00	2,980.84	-5,216.4
08:15 - 08:30	10.00	1,889.38	-4,723.45	20:15 - 20:30	7.00	2,900.73	-5,076.2
08:30 - 08:45	10.00	1,889.38	-4,723.45	20:30 - 20:45	7.00	2,910.19	-5,092.8
08:45 - 09:00	10.00	1,889.79	-4,724.48	20:45 - 21:00	7.00	2,529.64	-4,426.8
09:00 - 09:15	10.00	1,889.17	-4,722.93	21:00 - 21:15	7.00	2,529.05	-4,425.8
09:15 - 09:30	10.00	1,889.26	-4,723.15	21:15 - 21:30	7.00	2,499.36	-4,423.0
09:30 - 09:45	10.00	1,889.41	-4,723.53	21:30 - 21:45	7.00	2,249.68	-3,936.9
09:45 - 10:00	10.00	1,889.57	-4,723.93		7.00	2,249.06	-3,935.8
10:00 - 10:15	10.00	1,889.40		22:00 - 22:15	7.00	2,120.65	-3,933.0
10:15 - 10:30	10.00	1,889.62		22:15 - 22:30	7.00	2,120.03	
10:30 - 10:45	10.00	1,889.73	-4,724.03	22:15 - 22:30	7.00	2,149.13	-3,760.9
10:45 - 11:00	10.00	1,889.86		22:30 - 22:45	7.00		-3,752.1
11:00 - 11:15	10.00	1,889.72				2,099.98	-3,674.9
11:15 - 11:30	10.00	1,889.75	-4,724.30	23:00 - 23:15	7.00	1,969.64	-3,446.8
11:30 - 11:45			-4,724.38	23:15 - 23:30	7.00	1,939.92	-3,394.8
	10.00	1,889.84	-4,724.60	23:30 - 23:45	7.00	1,929.93	-3,377.3
11:45 - 12:00	10.00	1,889.82	-4,724.55 (Buy + Sell) MWh	23:45 - 24:00	7.00	1,929.51	-3,376.6



Authorised Signatory



: Akhilesh Awasthy Name



Trading Date Entity ID Portfolio Code 5-Sep-16
 N1HR0MPL0000
 E1WB0MPL0428

Delivery Date Entity Name Portfolio Name : 6-Sep-16

Mittal Processors Pvt Ltd India_Power_Corporation_Ltd_(Form erly_DPSC_Ltd)

REPORT - I

•	Funds Payin(-) / Payout(+)	-2,026,772.78
•	Charges	
	> NLDC Application Fees	-4.20
	> CTU Transmission Charges	-178,711.60
	> NLDC Scheduling & Operating Charges - Buy	-200.00*
	> NLDC Scheduling & Operating Charges - Sell	0.00
	> STU Transmission Charges	-73,280.00
	> Distribution Charges	0.00
	> Any other Charges	0.00
	> SLDC Scheduling and Operating Charges	-1,000.00
	> ALDC Scheduling and Operating Charges	0.00
•	Fees	-18,320.00
	> Service Tax on Fees	-2,564.80
	> Swachh Bharat Cess	-91.60
	> Krishi Kalyan Cess	-91.60
	Total	-2,301,036.58

Remarks :

- NLDC Application Fee = ₹ 5,000.00 / (No of Successful Portfolios - 1,191).

- Injection CTU Transmission Charges = ₹ 269.40/ MWh.

- Drawal CTU Transmission Charges = ₹ 195.10/ MWh.

- NLDC Scheduling & Operating Charges - Buy = ₹ 1.00 x (Total Traded Buy Qty in MWh)

NLDC Scheduling & Operating Charges - Sell = ₹ 1.00 x (Total Traded Sell Qty in MWh)

* Max Charges applied

- State Transmission/Distribution Charges and Scheduling and Operating Charges are as per the Rate specified in Standing Clearance.





REPORT - I

Daily Trade Report

Period	Qty in MW	Rate/MWh	Amount in ₹	Period	Qty in MW	Rate/MWh	Amount in ₹
00:00 - 00:15	42.00	2,249.05	-23,615.03	12:00 - 12:15	22.00	2,249.86	-12,374.2
00:15 - 00:30	42.00	2,144.63	-22,518.62	12:15 - 12:30	22.00	2,249.60	-12,372.8
00:30 - 00:45	42.00	2,144.61	-22,518.41	12:30 - 12:45	22.00	2,249.32	-12,371.2
00:45 - 01:00	42.00	2,000.69	-21,007.25	12:45 - 13:00	22.00	2,249.25	-12,370.8
01:00 - 01:15	42.00	2,169.14	-22,775.97	13:00 - 13:15	22.00	2,089.21	-11,490.6
01:15 - 01:30	42.00	2,109.14	-22,145.97	13:15 - 13:30	22.00	2,089.21	-11,490.6
01:30 - 01:45	42.00	1,969.86	-20,683.53	13:30 - 13:45	22.00	2,249.70	-12,373.3
01:45 - 02:00	42.00	1,969.28	-20,677.44	13:45 - 14:00	22.00	2,290.09	-12,595.5
02:00 - 02:15	42.00	1,911.69	-20,072.75	14:00 - 14:15	42.00	2,089.38	-21,938.4
02:15 - 02:30	42.00	1,969.26	-20,677.23	14:15 - 14:30	42.00	2,089.35	-21,938.1
02:30 - 02:45	42.00	1,900.97	-19,960.19	14:30 - 14:45	42.00	2,060.32	-21,633.3
02:45 - 03:00	42.00	1,900.43	-19,954.52	14:45 - 15:00	42.00	2,089.38	-21,938.4
03:00 - 03:15	42.00	1,889.76	-19,842.48	15:00 - 15:15	42.00	2,090.28	-21,947.9
03:15 - 03:30	42.00	1,889.39	-19,838.60	15:15 - 15:30	42.00	2,090.16	-21,946.6
03:30 - 03:45	42.00	1,889.24	-19,837.02	15:30 - 15:45	42.00	2,080.81	-21,848.5
03:45 - 04:00	42.00	1,889.23	-19,836.92	15:45 - 16:00	42.00	2,090.13	-21,946.3
04:00 - 04:15	42.00	1,839.89	-19,318.85	16:00 - 16:15	42.00	2,060.33	-21,633.4
04:15 - 04:30	42.00	1,839.91	-19,319.06	16:15 - 16:30	42.00	2,060.46	-21,634.8
04:30 - 04:45	42.00	1,839.80	-19,317.90	16:30 - 16:45	42.00	2,090.69	-21,952.2
04:45 - 05:00	42.00	1,839.33	-19,312.97	16:45 - 17:00	42.00	2,090.78	-21,953.1
05:00 - 05:15	42.00	1,823.46	-19,146.33	17:00 - 17:15	42.00	2,101.99	-22,070.9
05:15 - 05:30	42.00	1,819.07	-19,100.24	17:15 - 17:30	42.00	2,100.74	-22,070.3
05:30 - 05:45	42.00	1,829.59	-19,210.70	17:30 - 17:45	42.00	2,090.62	-21,951.5
05:45 - 06:00	42.00	1,829.38	-19,208.49	17:45 - 18:00	42.00	2,090.90	-21,951.4
06:00 - 06:15	42.00	1,859.29	-19,522.55	18:00 - 18:15	42.00	2,109.84	-22,153.3
06:15 - 06:30	42.00	1,859.63	-19,526.12	18:15 - 18:30	42.00	2,090.77	-21,953.0
06:30 - 06:45	42.00	1,889.23	-19,836.92	18:30 - 18:45	42.00	2,089.10	-21,935.5
06:45 - 07:00	42.00	1,889.23	-19,836.92	18:45 - 19:00	42.00	2,039.10	-22,372.4
07:00 - 07:15	38.00	1,889.67	-17,951.87	19:00 - 19:15	42.00	2,941.67	-30,887.5
07:15 - 07:30	38.00	1,889.63	-17,951.49	19:15 - 19:30	42.00	3,000.55	-31,505.7
07:30 - 07:45	38.00	1,889.79	-17,953.01	19:30 - 19:45	42.00	3,949.17	-41,466.2
07:45 - 08:00	38.00	1,889.85	-17,953.58	19:45 - 20:00	42.00	4,000.28	-42,002.9
08:00 - 08:15	38.00	1,969.77	-18,712.82	20:00 - 20:15	42.00	3,800.06	-39,900.6
08:15 - 08:30	38.00	1,969.73	-18,712.44	20:00 - 20:15	42.00	3,569.85	-39,900.0
08:30 - 08:45	38.00	2,069.86	-19,663.67	20:30 - 20:45	42.00	3,569.94	-37,484.3
08:45 - 09:00	38.00	2,090.01	-19,855.10	20:45 - 21:00	42.00	3,530.23	-37,067.4
09:00 - 09:15	38.00	1,929.69	-18,332.06	21:00 - 21:15	42.00	3,001.79	
09:15 - 09:30	38.00	1,969.49	-18,710.16	21:15 - 21:30	42.00	3,002.60	-31,518.8
09:30 - 09:45	38.00	1,999.83	-18,998.39	21:30 - 21:45	42.00	3,099.29	-32,542.5
09:45 - 10:00	38.00	2,069.60	-19,661.20	21:45 - 22:00	42.00	2,589.05	-32,342.3
10:00 - 10:15	22.00	1,969.46	-10,832.03				-
	22.00	1,969.83	-10,834.07	A Contract of the second	42.00	2,321.85 2,349.83	-24,379.4
10:15 - 10:30 10:30 - 10:45	22.00	1,999.20		22:15 - 22:30	42.00		-24,673.2
	22.00		-10,995.60	22:30 - 22:45	42.00	2,344.59	-24,618.2
10:45 - 11:00		2,069.22	-11,380.71	22:45 - 23:00	42.00	2,300.40	-24,154.2
11:00 - 11:15	22.00	2,090.24	-11,496.32	23:00 - 23:15	42.00	2,170.58	-22,791.0
11:15 - 11:30	22.00	2,245.08	-12,347.94	23:15 - 23:30	42.00	2,140.23	-22,472.4
11:30 - 11:45	22.00	2,150.31	-11,826.71	23:30 - 23:45	42.00	2,030.00	-21,315.0
11:45 - 12:00	22.00	2,090.43	-11,497.37	23:45 - 24:00	42.00	2,029.69	-21,311.7

Authorised Signatory

Name

: Akhilesh Awasthy

Designation : Director Market Operations

** This is a computer generated report.





REPORT - I

Trading Date Entity ID Portfolio Code : 6-Sep-16 : N1HR0MPL0000 : E1DV0MPL0572 Delivery Date Entity Name Portfolio Name 7-Sep-16

- : Mittal Processors Pvt Ltd
- : India_Power_Corporation_Limited_(I PCL)

	-516,884.41
	-4.28
ges	-38,254.80
erating Charges - Buy	-200.00
erating Charges - Sell	0.00
ges	-17,960.00
	0.00
	0.00
perating Charges	-1,000.00
perating Charges	0.00
	-4,490.00
	-628.60
	-22.45
	-22.45
Fotal	-579,466.99

Remarks :

- NLDC Application Fee = ₹ 5,000.00 / (No of Successful Portfolios - 1,168).

- Injection CTU Transmission Charges = ₹ 120.90/ MWh.

- Drawal CTU Transmission Charges = ₹ 170.40/ MWh.

- NLDC Scheduling & Operating Charges - Buy = ₹ 1.00 x (Total Traded Buy Qty in MWh)

NLDC Scheduling & Operating Charges - Sell = ₹ 1.00 x (Total Traded Sell Qty in MWh)

* Max Charges applied

- State Transmission/Distribution Charges and Scheduling and Operating Charges are as per the Rate specified in Standing Clearance.

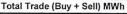




REPORT-I

Daily Trade Report

Period	Qty in MW	Rate/MWh	Amount in ₹	Period	Qty in MW	Rate/MWh	Amount in ₹
00:00 - 00:15	9.50	2,499.70	-5,936.79	12:00 - 12:15	10.00	2,249.83	-5,624.5
00:15 - 00:30	9.50	2,399.24	-5,698.20	12:15 - 12:30	10.00	2,199.85	-5,499.6
00:30 - 00:45	9.50	2,395.75	-5,689.91	12:30 - 12:45	10.00	2,199.88	-5,499.7
00:45 - 01:00	9.50	2,251.73	-5,347.86	12:45 - 13:00	10.00	2,199.78	-5,499.4
01:00 - 01:15	9.50	2,419.31	-5,745.86	13:00 - 13:15	10.00	2,080.41	-5,201.0
01:15 - 01:30	9.50	2,359.55	-5,603.93	13:15 - 13:30	10.00	1,989.87	-4,974.6
01:30 - 01:45	9.50	2,220.37	-5,273.38	13:30 - 13:45	10.00	2,080.49	-5,201.2
01:45 - 02:00	9.50	2,219.24	-5,270,70	13:45 - 14:00	10.00	2,084.05	-5,210.1
02:00 - 02:15	9.50	2,162.10	-5,134.99	14:00 - 14:15	10.00	2,099.20	-5,248.0
02:15 - 02:30	9.50	2,219.33	-5,270.91	14:15 - 14:30	10.00	2,099.03	-5,247.5
02:30 - 02:45	9.50	2,151.43	-5,109.65	14:30 - 14:45	10.00	2,099.54	-5,248.8
02:45 - 03:00	9.50	2,150.62	-5,107.72	14:45 - 15:00	10.00	2,099.53	-5,248.8
03:00 - 03:15	9.50	2,140.15	-5,082.86	15:00 - 15:15	10.00	2,099.93	-5,249.8
03:15 - 03:30	9.50	2,084.65	-4,951.04	15:15 - 15:30	10.00	2,099.10	-5,247.7
03:30 - 03:45	9.50	2,000.40	-4,750.95	15:30 - 15:45	10.00	2,069.73	-5,174.3
03:45 - 04:00	9.50	1,980.42	-4,703.50	15:45 - 16:00	10.00	2,084.19	-5,210.4
04:00 - 04:15	9.50	1,919.15	-4,557.98	16:00 - 16:15	10.00	2,099.42	-5,248.5
04:15 - 04:30	9.50	1,911.64	-4,540.15	16:15 - 16:30	10.00	2,169.79	-5,424.4
04:30 - 04:45	9.50	1,911.65	-4,540.17	16:30 - 16:45	10.00	2,341.28	-5,853.2
04:45 - 05:00	9.50	1,980.72	-4,704.21	16:45 - 17:00	10.00	2,341.31	-5,853.2
05:00 - 05:15	9.50	1,919.14	-4,557.96	17:00 - 17:15	10.00	2,352.53	-5,881.3
05:15 - 05:30	9.50	1,919.94	-4,559,86	17:15 - 17:30	10.00	2,351.44	-5,878.6
05:30 - 05:45	9.50	1,889.96	-4,488.66	17:30 - 17:45	10.00	2,299.76	-5,749.4
05:45 - 06:00	9.50	1,889.95	-4,488.63	17:45 - 18:00	10.00	2,290.34	-5,725.8
06:00 - 06:15	9.50	1,889.84	-4,488.37	18:00 - 18:15	10.00	2,360.44	-5,901.1
06:15 - 06:30	9.50	1,900.31	-4,513.24	18:15 - 18:30	10.00	2,341.45	-5,853.6
06:30 - 06:45	9.50	1,989.21	-4,724.37	18:30 - 18:45	10.00	2,339.74	-5,849.3
06:45 - 07:00	9.50	1,989.56	-4,725.21	18:45 - 19:00	10.00	2,597.08	-6,492.7
07:00 - 07:15	10.00	1,999.02	-4,997.55	19:00 - 19:15	10.00	3,190.22	-7,975.5
07:15 - 07:30	10.00	1,989.74	-4,974.35	19:15 - 19:30	10.00	3,251.43	-8,128.5
07:30 - 07:45	10.00	2,084.08	-5,210.20	19:30 - 19:45	10.00	3,569.98	-8,924.9
07:45 - 08:00	10.00	2,084.45	-5,211.13	19:45 - 20:00	10.00	3,569.18	-8,922.9
08:00 - 08:15	10.00	1,989.99	-4,974.98	20:00 - 20:15	7.00	3,400.53	-5,950.9
08:15 - 08:30	10.00	2,000.45	-5,001.13	20:15 - 20:30	7.00	3,300.65	-5,776.1
08:30 - 08:45	10.00	2,149.12	-5,372.80	20:30 - 20:45	7.00	3,397.26	-5,945.2
08:45 - 09:00	10.00	2,149.12	-5,372.98	20:45 - 21:00	7.00	3,249.60	-5,686.8
09:00 - 09:15	10.00	1,989.32	-4,973.30	21:00 - 21:15	7.00	3,249.80	1997.00
09:15 - 09:30	10.00	1,999.35	-4,998.38	21:15 - 21:30	7.00	3,253.67	-5,692.5
09:30 - 09:45	10.00	2,049.91	-5,124.78	21:30 - 21:45	7.00	3,223.04	-5,693.9 -5,640.3
09:45 - 10:00	10.00	2,149.46		21:45 - 22:00	7.00	1. 1. 1. 1. 1. 1. 1. 1. 1. 1. 1. 1. 1. 1	
10:00 - 10:15	10.00	2,084.67		21:45 - 22:00		2,910.03	-5,092.5
10:15 - 10:30	10.00	2,064.67	-5,377.20	22:00 - 22:15	7.00	2,596.89	
10:30 - 10:45	10.00	2,150.88		22:15 - 22:30			-4,551.6
10:30 - 10:45	10.00				7.00	2,700.79	
11:00 - 11:15	and the second se	2,319.24	-5,798.10	22:45 - 23:00	7.00	2,688.30	-4,704.5
	10.00	2,340.68	-5,851.70	23:00 - 23:15	7.00	2,504.04	-4,382.0
11:15 - 11:30 11:30 - 11:45	10.00	2,495.31	-6,238.28	23:15 - 23:30	7.00	2,503.80	-4,381.6
	10.00	2,400.40	-6,001.00	23:30 - 23:45	7.00	2,503.62	-4,381.3
11:45 - 12:00	10.00	2,340.63	-5,851.58 (Buy + Sell) MWh	23:45 - 24:00	7.00	2,502.34	-4,379.1



ORATION

No.X



- Name
- Designation : Director Market Operations

: Akhilesh Awasthy



Trading Date Entity ID Portfolio Code 8-Sep-16
 N1HR0MPL0000
 E1DV0MPL0572

Delivery Date Entity Name Portfolio Name : 9-Sep-16

PCL)

Mittal Processors Pvt Ltd India_Power_Corporation_Limited_(I

REPORT-I

•	Funds Payin(-) / Payout(+)	-521,014.14
•	Charges	
	> NLDC Application Fees	-4.82
	> CTU Transmission Charges	-33,483.60
	> NLDC Scheduling & Operating Charges - Buy	-196.50
	> NLDC Scheduling & Operating Charges - Sell	0.00
	> STU Transmission Charges	-15,720.00
	> Distribution Charges	0.00
	> Any other Charges	0.00
	> SLDC Scheduling and Operating Charges	-1,000.00
	> ALDC Scheduling and Operating Charges	0.00
	Fees	-3,930.00
	> Service Tax on Fees	-550.20
	> Swachh Bharat Cess	-19.65
	> Krishi Kalyan Cess	-19.65
	Total	-575,938.56

Remarks :

- NLDC Application Fee = ₹ 5,000.00 / (No of Successful Portfolios - 1,037).

- Injection CTU Transmission Charges = ₹ 120.90/ MWh.

- Drawal CTU Transmission Charges = ₹ 170.40/ MWh.

- NLDC Scheduling & Operating Charges - Buy = ₹ 1.00 x (Total Traded Buy Qty in MWh)

NLDC Scheduling & Operating Charges - Sell = ₹ 1.00 x (Total Traded Sell Qty in MWh)

- State Transmission/Distribution Charges and Scheduling and Operating Charges are as per the Rate specified in Standing Clearance.





REPORT - I

Daily Trade Report

Period	Qty in MW	Rate/MWh	Amount in ?	Period	Qty in MW	Rate/MWh	Amount in ₹
00:00 - 00:15	9.50	2,529.71	-6,008.06	12:00 - 12:15	10.00	2,619.54	-6,548.8
00:15 - 00:30	9.50	2,529.76	-6,008.18	12:15 - 12:30	10.00	2,700.80	-6,752.0
00:30 - 00:45	9.50	2,529.54	-6,007.66	12:30 - 12:45	10.00	2,700.41	-6,751.0
00:45 - 01:00	9.50	2,499.60	-5,936.55	12:45 - 13:00	10.00	2,750.77	-6,876.9
01:00 - 01:15	9.50	2,299.66	-5,461.69	13:00 - 13:15	10.00	2,609.41	-6,523.5
01:15 - 01:30	9.50	2,399.47	-5,698.74	13:15 - 13:30	10.00	2,609.70	-6,524.2
01:30 - 01:45	9.50	2,400.04	-5,700.10	13:30 - 13:45	10.00	2,609.72	-6,524.3
01:45 - 02:00	9.50	2,179.63	-5,176.62	13:45 - 14:00	10.00	2,609.90	-6,524.7
02:00 - 02:15	9.50	2,179.02	-5,175.17	14:00 - 14:15	10.00	2,609.29	-6,523.2
02:15 - 02:30	9.50	2,179.16	-5,175.51	14:15 - 14:30	10.00	2,619.27	-6,548.1
02:30 - 02:45	9.50	2,152.40	-5,111.95	14:30 - 14:45	10.00	2,800.24	-7,000.6
02:45 - 03:00	9.50	2,179.51	-5,176.34	14:45 - 15:00	10.00	2,809.80	-7,024.5
03:00 - 03:15	9.50	2,079.41	-4,938.60	15:00 - 15:15	10.00	2,900.19	-7,250.4
03:15 - 03:30	9.50	2,059.48	-4,891.27	15:15 - 15:30	10.00	2,700.77	-6,751.9
03:30 - 03:45	9.50	2,059.85	-4,892.14	15:30 - 15:45	10.00	2,689.43	-6,723.5
03:45 - 04:00	9.50	2,029.44	-4,819.92	15:45 - 16:00	10.00	2,689.57	-6,723.9
04:00 - 04:15	9.50	2,029.88	-4,820.97	16:00 - 16:15	10.00	2,699.90	-6,749.7
04:15 - 04:30	9.50	2,059.22	-4,890.65	16:15 - 16:30	10.00	2,909.64	-7,274.1
04:30 - 04:45	9.50	2,029.48	-4,820.02	16:30 - 16:45	10.00	2,909.65	-7.274.1
04:45 - 05:00	9.50	2,029.71	-4,820,56	16:45 - 17:00	10.00	2,909.01	-7,272.5
05:00 - 05:15	9.50	2,152.69	-5,112.64	17:00 - 17:15	10.00	2,789.88	-6,974.7
05:15 - 05:30	9.50	2,093.85	-4,972.89	17:15 - 17:30	10.00	2,909.73	-7,274.3
05:30 - 05:45	9.50	2,069.42	-4,914.87	17:30 - 17:45	10.00	2,919.17	-7,297.9
05:45 - 06:00	9.50	2,059.47	-4,891.24	17:45 - 18:00	10.00	3,000.26	-7,500.6
06:00 - 06:15	9.50	2,270.67	-5,392.84	18:00 - 18:15	10.00	3,100.93	-7,752.3
06:15 - 06:30	9.50	2,279.87	-5,414.69	18:15 - 18:30	10.00	3,187.42	-7,968.5
06:30 - 06:45	9.50	2,280.86	-5,417.04	18:30 - 18:45	10.00	3,100.85	-7,752.1
06:45 - 07:00	9.50	2,280.70	-5,416.66	18:45 - 19:00	10.00	3,500.38	-8,750.9
07:00 - 07:15	10.00	2,269.80	-5,674.50	19:00 - 19:15	10.00	4,000.92	-10,002.3
07:15 - 07:30	10.00	2,269.79	-5,674.48	19:15 - 19:30	10.00	4,250.67	-10,626.6
07:30 - 07:45	10.00	2,270.77	-5,676.93	19:30 - 19:45	10.00	4,500.23	-11,250.58
07:45 - 08:00	10.00	2,269.76	-5,674.40	19:45 - 20:00	10.00	4,500.17	-11,250.43
08:00 - 08:15	10.00	2,619.85	-6,549.63	20:00 - 20:15	0.00	4,499.12	0.00
08:15 - 08:30	10.00	2,689.17	-6,722.93	20:15 - 20:30	0.00	4,350.99	0.0
08:30 - 08:45	10.00	2,689.35	-6,723.38	20:30 - 20:45	0.00	4,350.93	0.0
08:45 - 09:00	10.00	2,689.47	-6,723.68	20:45 - 21:00	0.00	4,350.22	0.00
09:00 - 09:15	10.00	2,689.38	-6,723.45	21:00 - 21:15	0.00	3,700.53	0.00
09:15 - 09:30	10.00	2,689.66	-6,724.15	21:15 - 21:30	0.00	3,696.74	0.0
09:30 - 09:45	10.00	2,689.76	-6,724.40	21:30 - 21:45	0.00	3,510.45	0.0
09:45 - 10:00	10.00	2,689.80	-6,724.50	21:45 - 22:00	0.00	3,504.94	0.00
10:00 - 10:15	10.00	2,689.78	-6,724.45	22:00 - 22:15	0.00	3,104.91	0.00
10:15 - 10:30	10.00	2,909.40	-7,273.50	22:15 - 22:30	0.00	3,200.72	0.00
10:30 - 10:45	10.00	2,909.28	-7,273.20	22:30 - 22:45	0.00	3,500.09	0.0
10:45 - 11:00	10.00	2,689.98	-6,724.95	22:45 - 23:00	0.00	3,192.55	0.0
11:00 - 11:15	10.00	2,909.49	-7,273.73		0.00		
11:15 - 11:30	10.00	2,909.49	-7,274.25	23:00 - 23:15	0.00	3,049.90	0.0
11:30 - 11:45	10.00	2,909.70		23:15 - 23:30		3,099.01	0.00
11:45 - 12:00			-7,272.50	23:30 - 23:45	0.00	3,049.02	0.00
11.45 - 12.00	10.00	2,909.42	-7,273.55 e (Buy + Sell) MWh	23:45 - 24:00	0.00	3,000.62	0.00

Total Trade (Buy + Sell) MWh

Authorised Signatory

Name

: Akhilesh Awasthy





Trading Date Entity ID Portfolio Code

9-Sep-16 N1HR0MPL0000 E1WB0MPL0428 Delivery Date Entity Name Portfolio Name 10-Sep-16
 Mittal Processors Pvt Ltd
 India_Power_Corporation_Ltd_(Form erly_DPSC_Ltd)

REPORT - I

•	Funds Payin(-) / Payout(+)	-1,982,821.03
•	Charges	
	> NLDC Application Fees	-4.81
	> CTU Transmission Charges	-137,350.40
_	> NLDC Scheduling & Operating Charges - Buy	-200.00*
	> NLDC Scheduling & Operating Charges - Sell	0.00
	> STU Transmission Charges	-56,320.00
	> Distribution Charges	0.00
	> Any other Charges	0.00
	> SLDC Scheduling and Operating Charges	-1,000.00
	> ALDC Scheduling and Operating Charges	0.00
•	Fees	-14,080.00
	> Service Tax on Fees	-1,971.20
	> Swachh Bharat Cess	-70.40
	> Krishi Kalyan Cess	-70.40
	Total	-2,193,888.24

Remarks :

- NLDC Application Fee = ₹ 5,000.00 / (No of Successful Portfolios - 1,040).

- Injection CTU Transmission Charges = ₹ 269.40/ MWh.

- Drawal CTU Transmission Charges = ₹ 195.10/ MWh.

- NLDC Scheduling & Operating Charges - Buy = ₹ 1.00 x (Total Traded Buy Qty in MWh)

NLDC Scheduling & Operating Charges - Sell = ₹ 1.00 x (Total Traded Sell Qty in MWh)

* Max Charges applied

- State Transmission/Distribution Charges and Scheduling and Operating Charges are as per the Rate specified in Standing Clearance.





REPORT - I

Daily Trade Report

Period	Qty in MW	Rate/MWh	Amount in ₹	Period	Qty in MW	Rate/MWh	Amount in ₹
00:00 - 00:15	30.00	2,800.47	-21,003.53	12:00 - 12:15	30.00	2,750.09	-20,625.6
00:15 - 00:30	30.00	2,689.51	-20,171.33	12:15 - 12:30	30.00	2,529.91	-18,974.3
00:30 - 00:45	30.00	2,650.50	-19,878.75	12:30 - 12:45	30.00	2,910.97	-21,832.2
00:45 - 01:00	30.00	2,529.52	-18,971.40	12:45 - 13:00	30.00	2,942.46	-22,068.4
01:00 - 01:15	30.00	2,520.74	-18,905.55	13:00 - 13:15	30.00	2,909.09	-21,818.1
01:15 - 01:30	30.00	2,500.21	-18,751.58	13:15 - 13:30	30.00	2,700.73	-20,255.4
01:30 - 01:45	30.00	2,299.67	-17,247.53	13:30 - 13:45	30.00	2,700.75	-20,255.6
01:45 - 02:00	30.00	2,199.33	-16,494.98	13:45 - 14:00	30.00	2,529.46	-18,970.9
02:00 - 02:15	30.00	2,179.40	-16,345.50	14:00 - 14:15	30.00	2,529.94	-18,974.5
02:15 - 02:30	30.00	2,179.63	-16,347.23	14:15 - 14:30	30.00	2,756.68	-20,675.1
02:30 - 02:45	30.00	2,179.44	-16,345.80	14:30 - 14:45	30.00	2,529.72	-18,972.9
02:45 - 03:00	30.00	2,179.35	-16,345.13	14:45 - 15:00	30.00	2,529.87	-18,974.0
03:00 - 03:15	30.00	2,199.34	-16,495.05	15:00 - 15:15	30.00	2,529.45	-18,970.8
03:15 - 03:30	30.00	2,170.84	-16,281.30	15:15 - 15:30	30.00	2,529.56	-18,971.7
03:30 - 03:45	30.00	2,150.38	-16,127.85	15:30 - 15:45	30.00	2,529.98	-18,974.8
03:45 - 04:00	30.00	2,089.81	-15,673.58	15:45 - 16:00	30.00	2,689.05	-20,167.8
04:00 - 04:15	30.00	2,089.48	-15,671.10	16:00 - 16:15	30.00	2,750.84	-20,107.0
04:15 - 04:30	30.00	2,089.89	-15,674.18	16:15 - 16:30	30.00	2,789.11	
04:30 - 04:45	30.00	2,199.31	-16,494.83	16:30 - 16:45	30.00	2,789.64	-20,918.3
04:45 - 05:00	30.00	2,199.31	-15,672.83		30.00		-20,922.3
04:45 - 05:00	30.00			16:45 - 17:00		2,789.86	-20,923.9
The second s		2,300.07	-17,250.53	17:00 - 17:15	30.00	2,909.64	-21,822.3
05:15 - 05:30	30.00	2,089.35	-15,670.13	17:15 - 17:30	30.00	2,910.72	-21,830.4
05:30 - 05:45	30.00	2,079.57	-15,596.78	17:30 - 17:45	30.00	2,999.47	-22,496.0
05:45 - 06:00	30.00	2,079.49	-15,596.18	17:45 - 18:00	30.00	3,069.03	-23,017.7
06:00 - 06:15	30.00	2,199.47	-16,496.03	18:00 - 18:15	30.00	3,179.01	-23,842.5
06:15 - 06:30	30.00	2,269.05	-17,017.88	18:15 - 18:30	30.00	2,936.36	-22,022.7
06:30 - 06:45	30.00	2,369.44	-17,770.80	18:30 - 18:45	30.00	2,999.40	-22,495.5
06:45 - 07:00	30.00	2,369.06	-17,767.95	18:45 - 19:00	30.00	3,499.30	-26,244.7
07:00 - 07:15	26.00	2,529.32	-16,440.58	19:00 - 19:15	30.00	4,200.46	-31,503.4
07:15 - 07:30	26.00	2,529.11	-16,439.22	19:15 - 19:30	30.00	4,500.17	-33,751.2
07:30 - 07:45	26.00	2,529.35	-16,440.78	19:30 - 19:45	30.00	4,499.82	-33,748.6
07:45 - 08:00	26.00	2,529.23	-16,440.00	19:45 - 20:00	30.00	4,348.97	-32,617.2
08:00 - 08:15	26.00	2,689.96	-17,484.74	20:00 - 20:15	30.00	4,250.41	-31,878.0
08:15 - 08:30	26.00	2,689.91	-17,484.42	20:15 - 20:30	30.00	4,300.16	-32,251.2
08:30 - 08:45	26.00	2,689.90	-17,484.35	20:30 - 20:45	30.00	4,348.21	-32,611.5
08:45 - 09:00	26.00	2,690.00	-17,485.00	20:45 - 21:00	30.00	4,000.57	-30,004.2
09:00 - 09:15	26.00	2,529.90	-16,444.35	21:00 - 21:15	30.00	3,750.52	-28,128,9
09:15 - 09:30	26.00	2,689.13	-17,479.35	21:15 - 21:30	30.00	3,623.72	-27,177.9
09:30 - 09:45	26.00	2,689.09	-17,479.09	21:30 - 21:45	30.00	3,504.10	-26,280.7
09:45 - 10:00	26.00	2,689.20	-17,479.80	21:45 - 22:00	30.00	3,504.29	-26,282.1
10:00 - 10:15	26.00	2,689:16	-17,479.54	22:00 - 22:15	30.00	3,501.42	-26,260.6
10:15 - 10:30	26.00	2,689.58	-17,482.27	22:15 - 22:30	30.00	3,501.69	-26,262.6
10:30 - 10:45	26.00	2,689.81	-17,483.77	22:30 - 22:45	30.00	3,500.59	-26,254.4
10:45 - 11:00	26.00	2,689.95	-17,484.68	22:45 - 23:00	30.00	3,479.98	-26,099.8
11:00 - 11:15	30.00	2,689.72	-20,172.90	23:00 - 23:15	30.00	3,099.03	-23,242.7
11:15 - 11:30	30.00	2,911.87	-21,839.03	23:15 - 23:30	30.00	3,049.26	-22,869.4
11:30 - 11:45	30.00	2,912.93	-21,846.98	23:30 - 23:45	30.00	2,709.89	-20,324.1
11:45 - 12:00	30.00	2,914.93	-21,861.98	23:45 - 24:00	30.00	2,709.72	-20,322.9
			e (Buy + Sell) MWh	Contractor Part Price of	704.0000		-1,982,821.0



ATIO

Plot No. 7

Authorised Signatory



: Akhilesh Awasthy

Designation : Director Market Operations

** This is a computer generated report.



REPORT - I

Trading Date Entity ID Portfolio Code 10-Sep-16 N1HR0MPL0000 E1DV0MPL0572

Delivery Date Entity Name Portfolio Name 11-Sep-16 Mittal Processors Pvt Ltd

 India_Power_Corporation_Limited_(I PCL)

•	Funds Payin(-) / Payout(+)	-524,462.72
•	Charges	
	> NLDC Application Fees	-4.58
	> CTU Transmission Charges	-38,254.80
	> NLDC Scheduling & Operating Charges - Buy	-200.00*
	> NLDC Scheduling & Operating Charges - Sell	0.00
	> STU Transmission Charges	-17,960.00
	> Distribution Charges	0.00
1	> Any other Charges	0.00
	> SLDC Scheduling and Operating Charges	-1,000.00
	> ALDC Scheduling and Operating Charges	0.00
•	Fees	-4,490.00
	> Service Tax on Fees	-628.60
	> Swachh Bharat Cess	-22.45
15	> Krishi Kalyan Cess	-22.45
	Total	-587,045.60

Remarks :

- NLDC Application Fee = ₹ 5,000.00 / (No of Successful Portfolios - 1,091).

- Injection CTU Transmission Charges = ₹ 120.90/ MWh.

- Drawal CTU Transmission Charges = ₹ 170.40/ MWh.

- NLDC Scheduling & Operating Charges - Buy = ₹ 1.00 x (Total Traded Buy Qty in MWh)

NLDC Scheduling & Operating Charges - Sell = ₹ 1.00 x (Total Traded Sell Qty in MWh)

* Max Charges applied

- State Transmission/Distribution Charges and Scheduling and Operating Charges are as per the Rate specified in Standing Clearance.





REPORT - I

Daily Trade Report

Period	Qty in MW	Rate/MWh	Amount in ₹	Period	Qty in MW	Rate/MWh	Amount in ₹
00:00 - 00:15	9.50	2,520.46	-5,986.09	12:00 - 12:15	10.00	2,299.26	-5,748.1
00:15 - 00:30	9.50	2,500.23	-5,938.05	12:15 - 12:30	10.00	2,299.25	-5,748.1
00:30 - 00:45	9.50	2,500.38	-5,938.40	12:30 - 12:45	10.00	2,299.67	-5,749.1
00:45 - 01:00	9.50	2,500.47	-5,938.62	12:45 - 13:00	10.00	2,299.69	-5,749.2
01:00 - 01:15	9.50	2,574.16	-6,113.63	13:00 - 13:15	10.00	2,299.63	-5,749.0
01:15 - 01:30	9.50	2,529.96	-6,008.66	13:15 - 13:30	10.00	2,299.47	-5,748.6
01:30 - 01:45	9.50	2,529.72	-6,008.09	13:30 - 13:45	10.00	2,299.51	-5,748.7
01:45 - 02:00	9.50	2,529.34	-6,007.18	13:45 - 14:00	10.00	2,299.54	-5,748.8
02:00 - 02:15	9.50	2,400.60	-5,701.43	14:00 - 14:15	10.00	2,299.59	-5,748.9
02:15 - 02:30	9.50	2,399.11	-5,697.89	14:15 - 14:30	10.00	2,299.77	-5,749.4
02:30 - 02:45	9.50	2,249.93	-5,343.58	14:30 - 14:45	10.00	2,299.65	-5,749.1
02:45 - 03:00	9.50	2,249.31	-5,342.11	14:45 - 15:00	10.00	2,299.85	-5,749.6
03:00 - 03:15	9.50	2,402.23	-5,705.30	15:00 - 15:15	10.00	2,160.00	-5,400.0
03:15 - 03:30	9.50	2,402.22	-5,705.27	15:15 - 15:30	10.00	2,159.37	-5,398.4
03:30 - 03:45	9.50	2,403.11	-5,707.39	15:30 - 15:45	10.00	2,159.17	-5,397.9
03:45 - 04:00	9.50	2,403.43	-5,708.15	15:45 - 16:00	10.00	2,159.06	-5,397.6
04:00 - 04:15	9.50	2,399.48	-5,698.77	16:00 - 16:15	10.00	2,159.46	-5,398.6
04:15 - 04:30	9.50	2,350.95	-5,583,51	16:15 - 16:30	10.00	2,159.87	-5,399.6
04:30 - 04:45	9.50	2,304.41	-5,472.97	16:30 - 16:45	10.00	2,179.16	-5,447.9
04:45 - 05:00	9.50	2,304.95	-5,474.26	16:45 - 17:00	10.00	2,179.31	-5,448.2
05:00 - 05:15	9.50	2,500.37	-5,938.38	17:00 - 17:15	10.00	2,159,74	-5.399.3
05:15 - 05:30	9.50	2,200.17	-5,225.40	17:15 - 17:30	10.00	2,159.86	-5,399.6
05:30 - 05:45	9.50	2,069.81	-4,915.80	17:30 - 17:45	10.00	2,159.87	-5,399.6
05:45 - 06:00	9.50	2,069.65	-4,915.42	17:45 - 18:00	10.00	2,119.34	-5,298.3
06:00 - 06:15	9.50	2,179.70	-5,176.79	18:00 - 18:15	10.00	2,109.99	-5,274.9
06:15 - 06:30	9.50	2,169.71	-5,153.06	18:15 - 18:30	10.00	2,100.08	-5,250.2
06:30 - 06:45	9.50	2,169.02	-5,151.42	18:30 - 18:45	10.00	2,109.14	-5,272.8
06:45 - 07:00	9.50	2,100.74	-4,989.26	18:45 - 19:00	10.00	2,299.11	-5,747.7
07:00 - 07:15	10.00	2,039.85	-5,099.63	19:00 - 19:15	10.00	2,499.20	-6,248.0
07:15 - 07:30	10.00	2,039.86	-5,099.65	19:15 - 19:30	10.00	2,600.36	-6,500.9
07:30 - 07:45	10.00	2,039.72	-5,099.30	19:30 - 19:45	10.00	3,408.06	-8,520.1
07:45 - 08:00	10.00	2,039.15	-5,097.88	19:45 - 20:00	10.00	3,446.28	-8,615.7
08:00 - 08:15	10.00	1,999.58	-4,998.95	20:00 - 20:15	7.00	3,499.31	-6,123.7
08:15 - 08:30	10.00	1,999.26	-4,998.15	20:15 - 20:30	7.00	3,499.86	-6,124.7
08:30 - 08:45	10.00	1,929.69	-4,824.23	20:30 - 20:45	7.00	3,499.26	-6,123.7
08:45 - 09:00	10.00	1,929.19	-4,822.98	20:45 - 21:00	7.00	3,479.72	-6,089.5
09:00 - 09:15	10.00	1,999.82	-4,999.55	21:00 - 21:15	7.00	3,000.96	-5,251.6
09:15 - 09:30	10.00	2,049.53	-5,123.83	21:15 - 21:30	7.00	2,999.94	-5,249.9
09:30 - 09:45	10.00	2,089.02	-5,222.55	21:30 - 21:45	7.00	2,666.88	-4,667.0
09:45 - 10:00	10.00	2,049.12	-5,122.80	21:45 - 22:00	7.00	2,606.43	-4,561.2
10:00 - 10:15	10.00	1,889.89	-4,724.73	22:00 - 22:15	7.00	2,608.10	-4,564.1
10:15 - 10:30	10.00	1,999.51	-4,998.78		7.00	2,771.18	-4,849.5
10:30 - 10:45	10.00	2,049.48	-5,123.70		7.00	2,932.31	-5,131.5
10:45 - 11:00	10.00	2,049.28	-5,123.20	22:45 - 23:00	7.00	2,669.27	-4,671.2
11:00 - 11:15	10.00	2,049.93	-5,124.83	23:00 - 23:15	7.00	2,500.45	-4,071.2
11:15 - 11:30	10.00	2,150.51	-5,376.28	23:15 - 23:30	7.00	2,500.43	-4,375.3
11:30 - 11:45	10.00	2,200.80	-5,502.00	23:30 - 23:45	7.00	2,300.21	-4,373.5
11:45 - 12:00	10.00	2,200.00	-5,500.15	23:45 - 24:00	7.00	2,499.17	-4,373.5
	10.00		e (Buy + Sell) MWh	23.43 - 24.00	224.5000	2,355.22	-4,190.0



: Akhilesh Awasthy

Director Market Operations



Trading Date Entity ID Portfolio Code 11-Sep-16
 N1HR0MPL0000
 E1DV0MPL0572

Delivery Date Entity Name Portfolio Name : 12-Sep-16

 Mittal Processors Pvt Ltd
 India_Power_Corporation_Limited_(I PCL)

REPORT - I

•	Funds Payin(-) / Payout(+)	-598,749.87
•	Charges	
	> NLDC Application Fees	-4.82
	> CTU Transmission Charges	-38,254.80
	> NLDC Scheduling & Operating Charges - Buy	-200.00*
	> NLDC Scheduling & Operating Charges - Sell	0.00
	> STU Transmission Charges	-17,960.00
	> Distribution Charges	0.00
	> Any other Charges	0.00
	> SLDC Scheduling and Operating Charges	-1,000.00
	> ALDC Scheduling and Operating Charges	0.00
	Fees	-4,490.00
	> Service Tax on Fees	-628.60
	> Swachh Bharat Cess	-22.45
	> Krishi Kalyan Cess	-22.45
	Total	-661,332.99

Remarks :

- NLDC Application Fee = ₹ 5,000.00 / (No of Successful Portfolios - 1,037).

- Injection CTU Transmission Charges = ₹ 120.90/ MWh.

- Drawal CTU Transmission Charges = ₹ 170.40/ MWh.

- NLDC Scheduling & Operating Charges - Buy = ₹ 1.00 x (Total Traded Buy Qty in MWh)

NLDC Scheduling & Operating Charges - Sell = ₹ 1.00 x (Total Traded Sell Qty in MWh)

* Max Charges applied

- State Transmission/Distribution Charges and Scheduling and Operating Charges are as per the Rate specified in Standing Clearance.





REPORT - I

Daily Trade Report

Period	Qty in MW	Rate/MWh	Amount in ₹	Period	Qty in MW	Rate/MWh	Amount in ₹
00:00 - 00:15	9.50	2,529.67	-6,007.97	12:00 - 12:15	10.00	2,529.44	-6,323.6
00:15 - 00:30	9.50	2,529.19	-6,006.83	12:15 - 12:30	10.00	2,529.56	-6,323.9
00:30 - 00:45	9.50	2,500.14	-5,937.83	12:30 - 12:45	10.00	2,529.74	-6,324.3
00:45 - 01:00	9.50	2,449.97	-5,818.68	12:45 - 13:00	10.00	2,600.64	-6,501.6
01:00 - 01:15	9.50	2,689.09	-6,386.59	13:00 - 13:15	10.00	2,529.86	-6,324.6
01:15 - 01:30	9.50	2,559.96	-6,079.91	13:15 - 13:30	10.00	2,529.27	-6,323.1
01:30 - 01:45	9.50	2,559.65	-6,079.17	13:30 - 13:45	10.00	2,529.49	-6,323.7
01:45 - 02:00	9.50	2,200.32	-5,225.76	13:45 - 14:00	10.00	2,529.52	-6,323.8
02:00 - 02:15	9.50	2,079.67	-4,939.22	14:00 - 14:15	10.00	2,529.29	-6,323.2
02:15 - 02:30	9.50	2,079.71	-4,939.31	14:15 - 14:30	10,00	2,529.80	-6,324.5
02:30 - 02:45	9.50	2,079.80	-4,939.53	14:30 - 14:45	10.00	2,750.14	-6,875.3
02:45 - 03:00	9.50	2,079.81	-4,939.55	14:45 - 15:00	10.00	2,830.06	-7,075.1
03:00 - 03:15	9.50	2,199.58	-5,224.00	15:00 - 15:15	10.00	2,829.12	-7,072.8
03:15 - 03:30	9.50	2,199.32	-5,223.39	15:15 - 15:30	10.00	2,689.58	-6,723.9
03:30 - 03:45	9.50	2,199.07	-5,222.79	15:30 - 15:45	10.00	2,689.64	-6,724.1
03:45 - 04:00	9.50	2,130.83	-5,060.72	15:45 - 16:00	10.00	2,689.52	-6,723.8
04:00 - 04:15	9.50	2,130.86	-5,060.79	16:00 - 16:15	10.00	2,750.92	-6,877.3
04:15 - 04:30	9.50	2,249.37	-5,342.25	16:15 - 16:30	10.00	2,899.70	-7,249.2
04:30 - 04:45	9.50	2,249.88	-5,343.47	16:30 - 16:45	10.00	2,910,26	-7,275.6
04:45 - 05:00	9.50	2,302.89	-5,469.36	16:45 - 17:00	10.00	2,910.29	-7,275.7
05:00 - 05:15	9.50	2,502.55	-5,943,56	17:00 - 17:15	10.00	2,720.07	-6,800.1
05:15 - 05:30	9.50	2,389.29	-5,674.56	17:15 - 17:30	10.00	2,910.96	-7,277.4
05:30 - 05:45	9.50	2,301.10	-5,465.11	17:30 - 17:45	10.00	2,919.70	-7,299.2
05:45 - 06:00	9.50	2,301.02	-5,464.92	17:45 - 18:00	10.00	2,975.50	-7,438.7
06:00 - 06:15	9.50	2,049.63	-4,867.87	18:00 - 18:15	10.00	2,989.54	-7,473.8
06:15 - 06:30	9.50	2,049.96	-4,868.66	18:15 - 18:30	10.00	2,689.58	-6,723.9
06:30 - 06:45	9.50	2,099.90	-4,987.26	18:30 - 18:45	10.00	2,689.04	-6,722.6
06:45 - 07:00	9.50	2,149.90	-5,106.01	18:45 - 19:00	10.00	3,179.03	-7,947.5
07:00 - 07:15	10.00	2,469.62	-6,174.05	19:00 - 19:15	10.00	3,479.82	-8,699.5
07:15 - 07:30	10.00	2,492.17	-6,230.43	19:15 - 19:30	10.00	3,623.57	-9,058.9
07:30 - 07:45	10.00	2,500.22	-6,250.55	19:30 - 19:45	10.00	3,800.02	-9,500.0
07:45 - 08:00	10.00	2,481.05	-6,202.63	19:45 - 20:00	10.00	3,623.82	-9,059.5
08:00 - 08:15	10.00	2,299.68	-5,749.20	20:00 - 20:15	7.00	3,623.83	-6,341.7
08:15 - 08:30	10.00	2,300.38	-5,750.95	20:15 - 20:30	7.00	3,623.79	-6,341.6
08:30 - 08:45	10.00	2,469.66	-6,174.15	20:30 - 20:45	7.00	3,623.59	-6,341.2
08:45 - 09:00	10.00	2,529.37	-6,323.43	20:45 - 21:00	7.00	3,510.86	-6,144.0
09:00 - 09:15	10.00	2,529.54	-6,323.85	21:00 - 21:15	7.00	3,623,32	-6,340.8
09:15 - 09:30	10.00	2,689.00	-6,722.50	21:15 - 21:30	7.00	3,510.61	-6,143.5
09:30 - 09:45	10.00	2,689.28	-6,723,20	21:30 - 21:45	7.00	3,404.02	-5,957.0
09:45 - 10:00	10.00	2,689.66	Contraction and the second	21:45 - 22:00	7.00	3,402.98	-5,955.2
10:00 - 10:15	10.00	2,689.07	-6,722.68		7.00	3,200.22	-5,600.3
10:15 - 10:30	10.00	2,689.07	-6,722.68	22:15 - 22:30	7.00	3,119.62	-5,459.3
10:30 - 10:45	10.00	2,689.12	-6,722.80	22:30 - 22:45	7.00	2,910.78	-5,093.8
10:45 - 11:00	10.00	2,689.19	-6,722.98	22:45 - 23:00	7.00	3,299.45	-5,774.0
11:00 - 11:15	10.00	2,689.28	-6,723.20	23:00 - 23:15	7.00	2,801.32	-4,902.3
11:15 - 11:30	10.00	2,689.44	-6,723.60	23:15 - 23:30	7.00	2,800.77	-4,901.3
11:30 - 11:45	10.00	2,600.54	-6,501.35	23:30 - 23:45	7.00	2,800.34	-4,900.6
11:45 - 12:00	10.00	2,619.21	-6,548.03	23:45 - 24:00	7.00	2,800.05	-4,900.0
	10.00		e (Buy + Sell) MWh	20.70 - 24.00	224.5000	2,000.00	-598,749.8



Name

: Akhilesh Awasthy Designation : Director Market Operations





REPORT - I

Trading Date Entity ID Portfolio Code 12-Sep-16
 N1HR0MPL0000
 E1DV0MPL0572

Delivery Date Entity Name Portfolio Name 13-Sep-16 Mittal Processors Pvt Ltd

: India_Power_Corporation_Limited_(I PCL)

•	Funds Payin(-) / Payout(+)	-556,719.67
•	Charges	
	> NLDC Application Fees	-4.50
	> CTU Transmission Charges	-38,254.80
	> NLDC Scheduling & Operating Charges - Buy	-200.00*
	> NLDC Scheduling & Operating Charges - Sell	0.00
	> STU Transmission Charges	-17,960.00
	> Distribution Charges	0.00
	> Any other Charges	0.00
	> SLDC Scheduling and Operating Charges	-1,000.00
	> ALDC Scheduling and Operating Charges	0.00
•	Fees	-4,490.00
-	> Service Tax on Fees	-628.60
	> Swachh Bharat Cess	-22.45
	> Krishi Kalyan Cess	-22.45
	Total	-619,302.47

Remarks :

- NLDC Application Fee = ₹ 5,000.00 / (No of Successful Portfolios - 1,111).

- Injection CTU Transmission Charges = ₹ 120.90/ MWh.

- Drawal CTU Transmission Charges = ₹ 170.40/ MWh.

- NLDC Scheduling & Operating Charges - Buy = ₹ 1.00 x (Total Traded Buy Qty in MWh)

NLDC Scheduling & Operating Charges - Sell = ₹ 1.00 x (Total Traded Sell Qty in MWh)

* Max Charges applied

- State Transmission/Distribution Charges and Scheduling and Operating Charges are as per the Rate specified in Standing Clearance.





REPORT - I

Daily Trade Report

Period	Qty in MW	Rate/MWh	Amount in ₹	Period	Qty in MW	Rate/MWh	Amount in ₹
00:00 - 00:15	9.50	2,239.58	-5,319.00	12:00 - 12:15	10.00	2,399.27	-5,998.1
00:15 - 00:30	9.50	2,239.21	-5,318.12	12:15 - 12:30	10.00	2,399.26	-5,998.1
00:30 - 00:45	9.50	2,239.02	-5,317,67	12:30 - 12:45	10.00	2,399.00	-5,997.5
00:45 - 01:00	9.50	2,200.17	-5,225.40	12:45 - 13:00	10.00	2,359.62	-5,899.0
01:00 - 01:15	9.50	2,429.49	-5,770.04	13:00 - 13:15	10.00	2,300.04	-5,750.1
01:15 - 01:30	9,50	2,429.53	-5,770.13	13:15 - 13:30	10.00	2,299.95	-5,749.8
01:30 - 01:45	9.50	2,419.91	-5,747.29	13:30 - 13:45	10.00	2,300.84	-5,752.1
01:45 - 02:00	9.50	2,399.24	-5,698.20	13:45 - 14:00	10.00	2,300.71	-5,751.7
02:00 - 02:15	9.50	2,319.38	-5,508.53	14:00 - 14:15	10.00	2,319.21	-5,798.0
02:15 - 02:30	9.50	2,319.59	-5,509.03	14:15 - 14:30	10.00	2,319.39	-5,798.4
02:30 - 02:45	9.50	2,319.55	-5,508.93	14:30 - 14:45	10.00	2,319.53	-5,798.8
02:45 - 03:00	9.50	2,319.69	-5,509.26	14:45 - 15:00	10.00	2,319.65	-5,799.1
03:00 - 03:15	9.50	2,339.37	-5,556.00	15:00 - 15:15	10.00	2,299.77	-5,749.4
03:15 - 03:30	9.50	2,339.77	-5,556.95	15:15 - 15:30	10.00	2,299.92	-5,749.8
03:30 - 03:45	9.50	2,339.23	-5,555.67	15:30 - 15:45	10.00	2,399.04	-5,997.6
03:45 - 04:00	9.50	2,339.23	-5,555.67	15:45 - 16:00	10.00	2,399.05	-5,997.6
04:00 - 04:15	9.50	2,319.73	-5,509.36	16:00 - 16:15	10.00	2,500.06	-6,250.1
04:15 - 04:30	9.50	2,319.68	-5,509.24	16:15 - 16:30	10.00	2,500.22	-6,250.5
04:30 - 04:45	9.50	2,319.29	-5,508.31	16:30 - 16:45	10.00	2,500.43	-6,251.0
04:45 - 05:00	9.50	2,319.02	-5,507.67	16:45 - 17:00	10.00	2,500.87	-6,252.1
05:00 - 05:15	9.50	2,339.37	-5.556.00	17:00 - 17:15	10.00	2,499.34	-6,248.3
05:15 - 05:30	9,50	2,319.47	-5,508.74	17:15 - 17:30	10.00	2,529.27	-6,323.1
05:30 - 05:45	9.50	2,269.53	-5,390.13	17:30 - 17:45	10.00	2,529.69	-6,324.2
05:45 - 06:00	9.50	2,269.78	-5,390.73	17:45 - 18:00	10.00	2,539.54	-6,348.8
06:00 - 06:15	9.50	2,200.11	-5,225.26	18:00 - 18:15	10.00	2,500.33	-6,250.8
06:15 - 06:30	9.50	2,200.69	-5,226.64	18:15 - 18:30	10.00	2,500.26	-6,250.6
06:30 - 06:45	9.50	1,988.39	-4,722.43	18:30 - 18:45	10.00	2,519.36	-6,298.4
06:45 - 07:00	9.50	1,989.72	-4,725.59	18:45 - 19:00	10.00	2,529.70	-6,324.2
07:00 - 07:15	10.00	2,200.78	-5,501.95	19:00 - 19:15	10.00	3,400.35	-8,500.8
07:15 - 07:30	10.00	2,250.59	-5,626.48	19:15 - 19:30	10.00	3,502.95	-8,757.3
07:30 - 07:45	10.00	2,200.98	-5,502.45	19:30 - 19:45	10.00	3,503.07	-8,757.6
07:45 - 08:00	10.00	2,090.47	-5,226.18	19:45 - 20:00	10.00	3,502.99	-8,757.4
08:00 - 08:15	10.00	2,369.36	-5,923.40	20:00 - 20:15	7.00	3,503.22	-6,130.6
08:15 - 08:30	10.00	2,369.54	-5,923.85	20:15 - 20:30	7.00	3,502.89	-6,130.0
08:30 - 08:45	10.00	2,459.46	-6,148.65	20:30 - 20:45	7.00	3,503.82	-6,131.6
08:45 - 09:00	10.00	2,459.91	-6,149.78	20:45 - 21:00	7.00	3,503.15	-6,130.5
09:00 - 09:15	10.00	2,399.41	-5,998.53	21:00 - 21:15	7.00	3,503.65	-6,131.3
09:15 - 09:30	10.00	2,399.53	-5,998.83	21:15 - 21:30	7.00	3,500.23	-6,125.4
09:30 - 09:45	10.00	2,399.60	-5,999.00	21:30 - 21:45	7.00	3,000.99	-5,251.7
09:45 - 10:00	10.00	2,399.61	-5,999.03	21:45 - 22:00	7.00	2,749.87	-4,812.2
10:00 - 10:15	10.00	2,419,41	-6,048.53	22:00 - 22:15	7.00	2,529.11	-4,425.9
10:15 - 10:30	10.00	2,419.76	-6,049.40	22:15 - 22:30	7.00	2,519.70	-4,409.4
10:30 - 10:45	10.00	2,429.10	-6,072.75	22:30 - 22:45	7.00	2,519.57	-4,409.2
10:45 - 11:00	10.00	2,429.10	-6,072.95	22:45 - 23:00	7.00	2,519.57	-4,409.2
11:00 - 11:15	10.00	2,429.10	-6,072.95		7.00		-4,409.9
11:15 - 11:30	10.00	2,429.81	-6,073.35	23:00 - 23:15		2,549.69	
11:15 - 11:30	10.00	2,429.34		23:15 - 23:30	7.00	2,539.97	-4,444.9
		2,419.64	-6,049.60	23:30 - 23:45	7.00	2,539.86	-4,444.7
11:45 - 12:00	10.00		-6,048.90 e (Buy + Sell) MWh	23:45 - 24:00	7.00	2,539.64	-4,444.3



Authorised Signatory

: Akhilesh Awasthy



Trading Date Entity ID Portfolio Code 13-Sep-16
 N1HR0MPL0000
 E1DV0MPL0572

Delivery Date Entity Name Portfolio Name 14-Sep-16
 Mittal Processors Pvt Ltd
 India_Power_Corporation_Limited_(I
 PCL)

REPORT - I

	Funds Payin(-) / Payout(+)	-554,834.12
6	Charges	
	> NLDC Application Fees	-4.48
	> CTU Transmission Charges	-38,254.80
	> NLDC Scheduling & Operating Charges - Buy	-200.00*
	> NLDC Scheduling & Operating Charges - Sell	0.00
	> STU Transmission Charges	-17,960.00
	> Distribution Charges	0.00
_	> Any other Charges	0.00
	> SLDC Scheduling and Operating Charges	-1,000.00
	> ALDC Scheduling and Operating Charges	0.00
•	Fees	-4,490.00
	> Service Tax on Fees	-628.60
	> Swachh Bharat Cess	-22.45
	> Krishi Kalyan Cess	-22.45
	Total	-617,416.90

Remarks :

- NLDC Application Fee = ₹ 5,000.00 / (No of Successful Portfolios - 1,116).

- Injection CTU Transmission Charges = ₹ 120.90/ MWh.

- Drawal CTU Transmission Charges = ₹ 170.40/ MWh.

- NLDC Scheduling & Operating Charges - Buy = ₹ 1.00 x (Total Traded Buy Qty in MWh)

NLDC Scheduling & Operating Charges - Sell = ₹ 1.00 x (Total Traded Sell Qty in MWh)

* Max Charges applied

- State Transmission/Distribution Charges and Scheduling and Operating Charges are as per the Rate specified in Standing Clearance.





REPORT - I

Daily Trade Report

Period	Qty in MW	Rate/MWh	Amount in ₹	Period	Qty in MW	Rate/MWh	Amount in ₹
00:00 - 00:15	9.50	2,399.61	-5,699.07	12:00 - 12:15	10.00	2,399.97	-5,999.9
00:15 - 00:30	9.50	2,399.61	-5,699.07	12:15 - 12:30	10.00	2,399.97	-5,999.9
00:30 - 00:45	9.50	2,399.51	-5,698.84	12:30 - 12:45	10.00	2,399.81	-5,999.5
00:45 - 01:00	9.50	2,399.37	-5,698.50	12:45 - 13:00	10.00	2,400.11	-6,000.2
01:00 - 01:15	9.50	2,399.23	-5,698.17	13:00 - 13:15	10.00	2,399.29	-5,998.2
01:15 - 01:30	9.50	2,399.12	-5,697.91	13:15 - 13:30	10.00	2,399.15	-5,997.8
01:30 - 01:45	9.50	2,399.04	-5,697.72	13:30 - 13:45	10.00	2,399.15	-5,997.8
01:45 - 02:00	9.50	2,179.59	-5,176.53	13:45 - 14:00	10.00	2,399.32	-5,998.3
02:00 - 02:15	9.50	2,179.41	-5,176.10	14:00 - 14:15	10.00	2,399.39	-5,998.4
02:15 - 02:30	9.50	2,059.47	-4,891.24	14:15 - 14:30	10.00	2,399.49	-5,998.7
02:30 - 02:45	9.50	2,059.44	-4,891.17	14:30 - 14:45	10.00	2,399.59	-5,998.9
02:45 - 03:00	9.50	2,059.49	-4,891.29	14:45 - 15:00	10.00	2,399.69	-5,999.2
03:00 - 03:15	9.50	2,059.31	-4,890.86	15:00 - 15:15	10.00	2,399.87	-5,999.6
03:15 - 03:30	9.50	2,059.42	-4,891.12	15:15 - 15:30	10.00	2,399.97	-5,999.9
03:30 - 03:45	9.50	2,059.27	-4,890.77	15:30 - 15:45	10.00	2,400.66	-6,001.6
03:45 - 04:00	9.50	2,059.26	-4,890.74	15:45 - 16:00	10.00	2,499.02	-6,247.5
04:00 - 04:15	9.50	2,059.12	-4,890.41	16:00 - 16:15	10.00	2,424.77	-6,061.
04:15 - 04:30	9.50	2,059.26	-4,890.74	16:15 - 16:30	10.00	2,499.98	-6,249.9
04:30 - 04:45	9.50	2,037.14	-4,838.21	16:30 - 16:45	10.00	2,529,20	-6,323.0
04:45 - 05:00	9.50	1,999.83	-4,749.60	16:45 - 17:00	10.00	2,529.32	-6,323.3
05:00 - 05:15	9.50	2,350.01	-5,581.27	17:00 - 17:15	10.00	2,529.98	-6,324.9
05:15 - 05:30	9.50	2,179.29	-5,175.81	17:15 - 17:30	10.00	2,619.01	-6,547.5
05:30 - 05:45	9.50	2,170.72	-5,155.46	17:30 - 17:45	10.00	2,895.68	-7,239.2
05:45 - 06:00	9.50	2,400.19	-5,700.45	17:45 - 18:00	10.00	2,898.83	-7,235.2
06:00 - 06:15	9.50	2,400.19	-5,153.49	17:45 - 18:00	10.00	2,515.05	-6,287.6
06:15 - 06:30	9.50	2,169.85	-5,153.39	18:15 - 18:30	10.00	2,529.06	-6,322.6
06:30 - 06:45	9.50	2,029.07	-4,819.04	18:30 - 18:45	10.00	2,529.69	-6,324.3
06:45 - 07:00	9,50	2,029.41	-4,819.85	18:45 - 19:00	10.00	2,689.29	-6,723.2
07:00 - 07:15	10.00	2,029.41	-5,627.08	19:00 - 19:15	10.00	3,369.94	-8,424.8
07:15 - 07:30	10.00	2,250.93	-5,627.33	19:15 - 19:30	10.00	3,500.98	-8,752.4
07:30 - 07:45	10.00				10.00	1	
07:45 - 08:00	10.00	2,226.80	-5,567.00	19:30 - 19:45	10.00	3,500.92	-8,752.3
07:45 - 08:00	10.00	2,109.42	-5,423.55	19:45 - 20:00		3,500.49	-8,751.2
08:15 - 08:30	10.00	2,399.40	-5,998.65	20:00 - 20:15	7.00	3,500.72	-6,126.2
and the second of the second	a conderes	and the second second	-5,751.95 -5,998.08	20:15 - 20:30	and the second sec	3,479.96	-6,089.9
08:30 - 08:45	10.00	2,399.23		20:30 - 20:45	7.00	3,501.53	-6,127.6
08:45 - 09:00 09:00 - 09:15	10.00	2,399.66	-5,999.15	20:45 - 21:00	7.00	3,502.09	-6,128.6
09:15 - 09:15	10.00	2,169.80	-5,424.50	21:00 - 21:15		3,502.50	-6,129.3
	10.00	2,288.66	-5,721.65	21:15 - 21:30 21:30 - 21:45	7.00	3,501.65	-6,127.8
09:30 - 09:45		2,486.94	-6,217.35		7.00	3,250.44	-5,688.2
09:45 - 10:00	10.00	2,499.75	-6,249.38	21:45 - 22:00	7.00	3,064.37	-5,362.6
10:00 - 10:15	10.00	2,400.72 2,399.50	-6,001.80	22:00 - 22:15	7.00	2,500.35	-4,375.6
10:15 - 10:30	10.00	1.	-5,998.75	22:15 - 22:30	7.00	2,499.51	-4,374.1
10:30 - 10:45	10.00	2,399.65	-5,999.13	22:30 - 22:45	7.00	2,499.75	-4,374.5
10:45 - 11:00	10.00	2,399.76	-5,999.40	22:45 - 23:00	7.00	2,499.06	-4,373.3
11:00 - 11:15	10.00	2,499.50	-6,248.75	23:00 - 23:15	7.00	2,500.74	-4,376.3
11:15 - 11:30	10.00	2,499.68	-6,249.20	23:15 - 23:30	7.00	2,500.04	-4,375.0
11:30 - 11:45	10.00	2,399.99	-5,999.98	23:30 - 23:45	7.00	2,402.31	-4,204.0
11:45 - 12:00	10.00	2,400.03	-6,000.08	23:45 - 24:00	7.00	2,399.53	-4,199.1



Authorised Signatory

Name

Designation : Director Market Operations

: Akhilesh Awasthy







Trading Date Entity ID Portfolio Code : 14-Sep-16 : N1HR0MPL0000 : E1DV0MPL0572 Delivery Date Entity Name Portfolio Name 15-Sep-16
 Mittal Processors Pvt Ltd
 India_Power_Corporation_Limited_(I PCL)

REPORT - I

	Funds Payin(-) / Payout(+)	-530,366.96
•	Charges	
	> NLDC Application Fees	-4.33
	> CTU Transmission Charges	-38,254.80
-	> NLDC Scheduling & Operating Charges - Buy	-200.00*
	> NLDC Scheduling & Operating Charges - Sell	0.00
	> STU Transmission Charges	-17,960.00
	> Distribution Charges	0.00
	> Any other Charges	0.00
	> SLDC Scheduling and Operating Charges	-1,000.00
	> ALDC Scheduling and Operating Charges	0.00
	Fees	-4,490.00
	> Service Tax on Fees	-628.60
	> Swachh Bharat Cess	-22.45
	> Krishi Kalyan Cess	-22.45
	Total	-592,949.59

Remarks :

- NLDC Application Fee = ₹ 5,000.00 / (No of Successful Portfolios - 1,156).

- Injection CTU Transmission Charges = ₹ 120.90/ MWh.

- Drawal CTU Transmission Charges = ₹ 170.40/ MWh.

- NLDC Scheduling & Operating Charges - Buy = ₹ 1.00 x (Total Traded Buy Qty in MWh)

NLDC Scheduling & Operating Charges - Sell = ₹ 1.00 x (Total Traded Sell Qty in MWh)

* Max Charges applied

- State Transmission/Distribution Charges and Scheduling and Operating Charges are as per the Rate specified in Standing Clearance.





REPORT - I

Daily Trade Report

00:00 - 00:15						and the second se	
	9.50	2,399.63	-5,699.12	12:00 - 12:15	10.00	2,500.43	-6,251.0
00:15 - 00:30	9.50	2,399.79	-5,699.50	12:15 - 12:30	10.00	2,500.46	-6,251.1
00:30 - 00:45	9.50	2,399.64	-5,699.15	12:30 - 12:45	10.00	2,500.04	-6,250.1
00:45 - 01:00	9.50	2,350.46	-5,582.34	12:45 - 13:00	10.00	2,500.07	-6,250.1
01:00 - 01:15	9.50	2,059.93	-4,892.33	13:00 - 13:15	10.00	2,399.17	-5,997.9
01:15 - 01:30	9.50	2,059.60	-4,891.55	13:15 - 13:30	10.00	2,287.41	-5,718.5
01:30 - 01:45	9.50	2,399.16	-5,698.01	13:30 - 13:45	10.00	2,200.97	-5,502.4
01:45 - 02:00	9.50	2,200.43	-5,226.02	13:45 - 14:00	10.00	2,299.38	-5,748.4
02:00 - 02:15	9.50	2,029.65	-4,820.42	14:00 - 14:15	10.00	2,399.46	-5,998.6
02:15 - 02:30	9,50	2,029.73	-4,820.61	14:15 - 14:30	10.00	2,399.46	-5,998.6
02:30 - 02:45	9.50	2,029.69	-4,820.51	14:30 - 14:45	10.00	2,399,63	-5,999.0
02:45 - 03:00	9.50	2,029.63	-4,820.37	14:45 - 15:00	10.00	2,399.91	-5,999.7
03:00 - 03:15	9.50	2,029.35	-4,819.71	15:00 - 15:15	10.00	2,499.54	-6,248.8
03:15 - 03:30	9.50	2,029.29	-4,819.56	15:15 - 15:30	10.00	2,499.59	-6,248.9
03:30 - 03:45	9.50	2,000.96	-4,752.28	15:30 - 15:45	10.00	2,500.07	-6,250.1
03:45 - 04:00	9,50	1,999.70	-4,749.29	15:45 - 16:00	10.00	2,500.19	-6,250.4
04:00 - 04:15	9.50	1,974.08	-4,688.44	16:00 - 16:15	10.00	2,500.18	-6,250.4
04:15 - 04:30	9.50	1,974.74	-4,690.01	16:15 - 16:30	10.00	2,500.10	-6,250.6
04:30 - 04:45	9.50	1,974.89	-4,690.36	16:30 - 16:45	10.00	2,500.20	-6,250.9
04:45 - 05:00	9.50	1,999.34	-4,748.43	16:45 - 17:00	10.00	2,500.30	-6,251.1
05:00 - 05:15	9.50	2,099.43	-4,748,45	17:00 - 17:15	10.00	2,300.46	-6,000.4
05:15 - 05:30	9.50	2,099.36			10.00		
05:30 - 05:45	9.50		-4,985.98	17:15 - 17:30	10.00	2,499.04	-6,247.6
	9.50	2,000.57	-4,751.35	17:30 - 17:45			-6,251.9
05:45 - 06:00	9.50	1,974.56	-4,689.58	17:45 - 18:00	10.00	2,519.68	-6,299.2
		1,969.11	-4,676.64	18:00 - 18:15	10.00	2,520.31	-6,300.7
06:15 - 06:30	9.50	1,974.64	-4,689.77	18:15 - 18:30	10.00	2,499.66	-6,249.1
06:30 - 06:45	9.50	1,911.76	-4,540.43	18:30 - 18:45	10.00	2,469.78	-6,174.4
06:45 - 07:00	9.50	1,889.98	-4,488.70	18:45 - 19:00	10.00	2,689.06	-6,722.6
07:00 - 07:15	10.00	1,969.72	-4,924.30	19:00 - 19:15	10.00	2,547.27	-6,368.1
07:15 - 07:30	10.00	1,969.55	-4,923.88	19:15 - 19:30	10.00	2,533.45	-6,333.6
07:30 - 07:45	10.00	1,969.58	-4,923.95	19:30 - 19:45	10.00	2,829.13	-7,072.8
07:45 - 08:00	10.00	1,987.12	-4,967.80	19:45 - 20:00	10.00	2,829.79	-7,074.4
08:00 - 08:15	10.00	2,029.96	-5,074.90	20:00 - 20:15	7.00	2,662.63	-4,659.6
08:15 - 08:30	10.00	2,029.95	-5,074.88	20:15 - 20:30	7.00	2,500.75	-4,376.3
08:30 - 08:45	10.00	2,090.53	-5,226.33	20:30 - 20:45	7.00	3,502.75	-6,129.8
08:45 - 09:00	10.00	2,029.96	-5,074.90	20:45 - 21:00	7.00	3,502.64	-6,129.6
09:00 - 09:15	10.00	2,269.46	-5,673.65	21:00 - 21:15	7.00	3,501.76	-6,128.0
09:15 - 09:30	10.00	2,300.53	-5,751.33	21:15 - 21:30	7.00	3,501.10	-6,126.9
09:30 - 09:45	10.00	2,399.25	-5,998.13	21:30 - 21:45	7.00	3,500.76	-6,126.3
09:45 - 10:00	10.00	2,399.92	-5,999.80	21:45 - 22:00	7.00	3,201.82	-5,603.1
10:00 - 10:15	10.00	2,500.24	-6,250.60	22:00 - 22:15	7.00	2,610.40	-4,568.2
10:15 - 10:30	10.00	2,500.83	-6,252.08	22:15 - 22:30	7.00	2,700.99	-4,726.7
10:30 - 10:45	10.00	2,519.00	-6,297.50	22:30 - 22:45	7.00	2,600.21	-4,550.3
10:45 - 11:00	10.00	2,519.49	-6,298.73	22:45 - 23:00	7.00	2,501.54	-4,377.7
11:00 - 11:15	10.00	2,500.95	-6,252.38	23:00 - 23:15	7.00	2,399.48	-4,199.0
11:15 - 11:30	10.00	2,510.31	-6,275.78	23:15 - 23:30	7.00	2,299.34	-4,023.8
11:30 - 11:45	10.00	2,510.05	-6,275.13	23:30 - 23:45	7.00	2,200.14	-3,850.2
11:45 - 12:00	10.00	2,510.03	-6,275.08	23:45 - 24:00	7.00	2,000.23	-3,500.4



: Akhilesh Awasthy



REPORT-I

Trading Date Entity ID Portfolio Code 15-Sep-16 N1HR0MPL0000 E1DV0MPL0572 Delivery Date Entity Name Portfolio Name 16-Sep-16 Mittal Processors Pvt Ltd

 India_Power_Corporation_Limited_(I PCL)

-548,8	Funds Payin(-) / Payout(+)					
	Charges					
	> NLDC Application Fees					
-38,2	> CTU Transmission Charges					
-20	> NLDC Scheduling & Operating Charges - Buy					
	> NLDC Scheduling & Operating Charges - Sell					
-17,9	> STU Transmission Charges					
	> Distribution Charges					
	> Any other Charges					
-1,0	> SLDC Scheduling and Operating Charges					
	> ALDC Scheduling and Operating Charges					
-4,4	Fees					
-6	> Service Tax on Fees					
	> Swachh Bharat Cess					
	> Krishi Kalyan Cess					
-611.3	Total					

Remarks :

- NLDC Application Fee = ₹ 5,000.00 / (No of Successful Portfolios - 1,121).

- Injection CTU Transmission Charges = ₹ 120.90/ MWh.

- Drawal CTU Transmission Charges = ₹ 170.40/ MWh.

- NLDC Scheduling & Operating Charges - Buy = ₹ 1.00 x (Total Traded Buy Qty in MWh)

NLDC Scheduling & Operating Charges - Sell = ₹ 1.00 x (Total Traded Sell Qty in MWh)

* Max Charges applied

- State Transmission/Distribution Charges and Scheduling and Operating Charges are as per the Rate specified in Standing Clearance.





REPORT - I

Daily Trade Report

Period	Qty in MW	Rate/MWh	Amount in ₹	Period	Qty in MW	Rate/MWh	Amount in ₹
00:00 - 00:15	9.50	2,439.05	-5,792.74	12:00 - 12:15	10.00	2,550.64	-6,376.6
00:15 - 00:30	9.50	2,420.26	-5,748.12	12:15 - 12:30	10.00	2,550.12	-6,375.3
00:30 - 00:45	9.50	2,399.73	-5,699.36	12:30 - 12:45	10.00	2,529.67	-6,324.1
00:45 - 01:00	9.50	2,299.71	-5,461.81	12:45 - 13:00	10.00	2,529.54	-6,323.8
01:00 - 01:15	9.50	2,399.17	-5,698.03	13:00 - 13:15	10.00	2,499.13	-6,247.8
01:15 - 01:30	9.50	2,399.30	-5,698.34	13:15 - 13:30	10.00	2,499.09	-6,247.7
01:30 - 01:45	9.50	2,350.37	-5,582.13	13:30 - 13:45	10.00	2,499.52	-6,248.8
01:45 - 02:00	9.50	2,399.25	-5,698.22	13:45 - 14:00	10.00	2,499.69	-6,249.2
02:00 - 02:15	9.50	2,200.13	-5,225.31	14:00 - 14:15	10.00	2,500.14	-6,250.3
02:15 - 02:30	9,50	2,150.37	-5,107.13	14:15 - 14:30	10.00	2,500.42	-6,251.0
02:30 - 02:45	9,50	2,148.58	-5,102.88	14:30 - 14:45	10.00	2,500.58	-6,251.4
02:45 - 03:00	9.50	2,100.01	-4,987.52	14:45 - 15:00	10.00	2,500.64	-6,251.6
03:00 - 03:15	9.50	1,974.77	-4,690.08	15:00 - 15:15	10.00	2,500.01	-6,250.0
03:15 - 03:30	9.50	1,911.64	-4,540.15	15:15 - 15:30	10.00	2,409.72	-6,024.3
03:30 - 03:45	9.50	1,889.88	-4,488.47	15:30 - 15:45	10.00	2,409.77	-6,024.4
03:45 - 04:00	9.50	1,889.86	-4,488.42	15:45 - 16:00	10.00	2,409.60	-6,024.0
04:00 - 04:15	9.50	1,889.50	-4,487.56	16:00 - 16:15	10.00	2,505.48	-6,263.7
04:15 - 04:30	9.50	1,889.51	-4,487.59	16:15 - 16:30	10.00	2,529.62	-6,324.0
04:30 - 04:45	9.50	1,900.66	-4,514.07	16:30 - 16:45	10.00	2,599.40	-6,498.5
04:45 - 05:00	9.50	1,974.68	-4,689.87	16:45 - 17:00	10.00	2,599.72	-6,499.3
05:00 - 05:15	9.50	1,889.33	-4,487.16	17:00 - 17:15	10.00	2,550.66	-6,376.6
05:15 - 05:30	9.50	1,889.70	-4,488.04	17:15 - 17:30	10.00	2,550.81	-6,377.0
05:30 - 05:45	9.50	1,890.71	-4,490.44	17:30 - 17:45	10.00	2,689.08	-6,722.7
05:45 - 06:00	9.50	1,900.22	-4,513.02	17:45 - 18:00	10.00	2,689.49	-6,723.7
06:00 - 06:15	9.50	1,889.81	-4,488.30	18:00 - 18:15	10.00	2,688.23	-6,720.5
06:15 - 06:30	9.50	1,890.00	-4,488.75	18:15 - 18:30	10.00	2,550.52	-6,376.3
06:30 - 06:45	9.50	1,911.86	-4,540.67	18:30 - 18:45	10.00	2,685.15	-6,712.8
06:45 - 07:00	9.50	1,889.96	-4,488.66	18:45 - 19:00	10.00	2,796.67	-6,991.6
07:00 - 07:15	10.00	1,969.43	-4,923.58	19:00 - 19:15	10.00	3,479.25	-8,698.1
07:15 - 07:30	10.00	1,969.35	-4,923.38	19:15 - 19:30	10.00	3,300.18	-8,250.4
07:30 - 07:45	10.00	1,969.35	-4,923.38	19:30 - 19:45	10.00	3,119.88	-7,799.7
07:45 - 08:00	10.00	1,969.61	-4,924.03	19:45 - 20:00	10.00	3,064.82	-7,662.0
08:00 - 08:15	10.00	1,974.69	-4,936.73	20:00 - 20:15	7.00	2,798.16	-4,896.7
08:15 - 08:30	10.00	1,999.41	-4,998.53	20:00 - 20:15	7.00	2,796.53	-4,893.9
08:30 - 08:45	10.00	2,029.23	-5,073.08	20:30 - 20:45	7.00	3,501.69	-6,127.9
08:45 - 09:00	10.00	2,029.39	-5,248.48	20:45 - 21:00	7.00	3,501.46	-6,127.5
09:00 - 09:15	10.00	2,379.19	-5,947.98	21:00 - 21:15	7.00	3,500.64	-6,126.1
09:15 - 09:30	10.00	2,400.71	-6,001.78	21:15 - 21:30	7.00	3,500.40	-6,125.7
09:30 - 09:45	10.00	2,469.58	-6,173.95	21:30 - 21:45	7.00	3,479.11	-6,088.4
09:45 - 10:00	10.00	2,500.85		21:45 - 22:00	7.00	3,300.47	-5,775.8
10:00 - 10:15	10.00	2,600.67	-6,501.68	22:00 - 22:15	7.00	2,700.49	-4,725.8
10:15 - 10:30	10.00	2,689.24	-6,723.10		7.00	2,639.56	
10:30 - 10:45	10.00	2,689.53	-6,723.83	22:15 - 22:30 22:30 - 22:45	7.00	2,839.58	-4,619.2 -4,813.7
10:45 - 11:00	10.00	2,689.65	-6,724.13	22:30 - 22:45	7.00		-4,013.7 -4,584.4
11:00 - 11:15	10.00					2,619.71	
	10.00	2,700.60	-6,751.50	23:00 - 23:15	7.00	2,702.52	-4,729.4
11:15 - 11:30 11:30 - 11:45			-6,377.00	23:15 - 23:30	7.00	2,604.96	-4,558.6
	10.00	2,599.19	-6,497.98	23:30 - 23:45	7.00	2,512.12	-4,396.2
11:45 - 12:00	10.00		-6,324.35 e (Buy + Sell) MWh	23:45 - 24:00	7.00	2,504.67	-4,383.1 -548,814.4



Authorised Signatory

: Akhilesh Awasthy



Trading Date Entity ID Portfolio Code 16-Sep-16 N1HR0MPL0000 E1DV0MPL0572 Delivery Date Entity Name Portfolio Name : 17-Sep-16 : Mittal Processors Pvt Ltd : India_Power_Corporation_Limited_(I PCL)

REPORT - I

	Funds Payin(-) / Payout(+)	-513,899.61
•	Charges	
	> NLDC Application Fees	-4.49
	> CTU Transmission Charges	-38,254.80
	> NLDC Scheduling & Operating Charges - Buy	-200.00*
	> NLDC Scheduling & Operating Charges - Sell	0.00
	> STU Transmission Charges	-17,960.00
	> Distribution Charges	0.00
	> Any other Charges	0.00
	> SLDC Scheduling and Operating Charges	-1,000.00
	> ALDC Scheduling and Operating Charges	0.00
•	Fees	-4,490.00
	> Service Tax on Fees	-628.60
	> Swachh Bharat Cess	-22,45
	> Krishi Kalyan Cess	-22.45
	Total	-576,482.40

Remarks :

- NLDC Application Fee = ₹ 5,000.00 / (No of Successful Portfolios - 1,114).

- Injection CTU Transmission Charges = ₹ 120.90/ MWh.

- Drawal CTU Transmission Charges = ₹ 170.40/ MWh.

- NLDC Scheduling & Operating Charges - Buy = ₹ 1.00 x (Total Traded Buy Qty in MWh)

NLDC Scheduling & Operating Charges - Sell = ₹ 1.00 x (Total Traded Sell Qty in MWh)

* Max Charges applied

- State Transmission/Distribution Charges and Scheduling and Operating Charges are as per the Rate specified in Standing Clearance.





REPORT - I

Daily Trade Report

Period	Qty in MW	Rate/MWh	Amount in ₹	Period	Qty in MW	Rate/MWh	Amount in ₹
00:00 - 00:15	9.50	2,399.12	-5,697.91	12:00 - 12:15	10.00	2,250.84	-5,627.1
00:15 - 00:30	9.50	2,399.14	-5,697.96	12:15 - 12:30	10.00	2,250.30	-5,625.7
00:30 - 00:45	9.50	2,179.40	-5,176.08	12:30 - 12:45	10.00	2,300.40	-5,751.0
00:45 - 01:00	9.50	2,179.52	-5,176.36	12:45 - 13:00	10.00	2,359.15	-5,897.8
01:00 - 01:15	9.50	2,399.38	-5,698.53	13:00 - 13:15	10.00	2,399.38	-5,998.4
01:15 - 01:30	9.50	2,399.51	-5,698.84	13:15 - 13:30	10.00	2,359.96	-5,899.9
01:30 - 01:45	9.50	2,148.78	-5,103.35	13:30 - 13:45	10.00	2,399.26	-5,998.1
01:45 - 02:00	9.50	2,000.98	-4,752.33	13:45 - 14:00	10.00	2,399.59	-5,998.9
02:00 - 02:15	9.50	1,989.79	-4,725.75	14:00 - 14:15	10.00	2,399.41	-5,998.5
02:15 - 02:30	9.50	1,989.88	-4,725.97	14:15 - 14:30	10.00	2,399.67	-5,999.1
02:30 - 02:45	9.50	1,989.84	-4,725.87	14:30 - 14:45	10.00	2,399.51	-5,998.7
02:45 - 03:00	9.50	1,989.90	-4,726.01	14:45 - 15:00	10.00	2,399.76	-5,999.4
03:00 - 03:15	9.50	2,399.06	-5,697.77	15:00 - 15:15	10.00	2,349.19	-5,872.9
03:15 - 03:30	9.50	2,170.54	-5,155.03	15:15 - 15:30	10.00	2,349.27	-5,873.1
03:30 - 03:45	9.50	2,000.45	-4,751.07	15:30 - 15:45	10.00	2,349.23	-5,873.0
03:45 - 04:00	9.50	1,999.76	-4,749.43	15:45 - 16:00	10.00	2,349.35	-5,873.3
04:00 - 04:15	9.50	1,889.97	-4,488.68	16:00 - 16:15	10.00	2,379.61	-5,949.0
04:15 - 04:30	9.50	1,889.89	-4,488.49	16:15 - 16:30	10.00	2,399.21	-5,998.0
04:30 - 04:45	9.50	1,974.99	-4,690.60	16:30 - 16:45	10.00	2,399.49	-5,998.7
04:45 - 05:00	9.50	1,999.55	-4,748.93	16:45 - 17:00	10.00	2,399.72	-5,999.3
05:00 - 05:15	9.50	1,889.77	-4,488.20	17:00 - 17:15	10.00	2,399.32	-5,998.3
05:15 - 05:30	9.50	1,889.89	-4,488.49	17:15 - 17:30	10.00	2,399.52	-5,998.8
05:30 - 05:45	9.50	1,889.84	-4,488.37	17:30 - 17:45	10.00	2,420.37	-6,050.9
05:45 - 06:00	9.50	1,889.87	-4,488.44	17:45 - 18:00	10.00	2,402.10	-6,005.2
06:00 - 06:15	9.50	1,889.96	-4,488.66	18:00 - 18:15	10.00	2,469.59	-6,173.9
06:15 - 06:30	9.50	1,889.81	-4,488.30	18:15 - 18:30	10.00	2,389.20	-5,973.0
06:30 - 06:45	9.50	1,889.84	-4,488.37	18:30 - 18:45	10.00	2,359.63	-5,899.0
06:45 - 07:00	9.50	1,889.82	-4,488.32	18:45 - 19:00	10.00	2,389.79	-5,974.4
07:00 - 07:15	10.00	1,999.74	-4,999.35	19:00 - 19:15	10.00	2,528.50	-6,321.2
07:15 - 07:30	10.00	2,029.63	-5,074.08	19:15 - 19:30	10.00	2,500.55	-6,251.3
07:30 - 07:45	10.00	2,029.77	-5,074.43	19:30 - 19:45	10.00	2,609.69	-6,524.2
07:45 - 08:00	10.00	2,029.55	-5,073.88	19:45 - 20:00	10.00	2,609.57	-6,523.9
08:00 - 08:15	10.00	1,974.90	-4,937.25	20:00 - 20:15	7.00	2,894.68	-5,065.6
08:15 - 08:30	10.00	1,981.46	-4,953.65	20:15 - 20:30	7.00	2,894.88	-5,066.0
08:30 - 08:45	10.00	1,974.47	-4,936.18	20:30 - 20:45	7.00	3,249.25	-5,686.1
08:45 - 09:00	10.00	1,974.43	-4,936.08	20:45 - 21:00	7.00	3,249.24	-5,686.1
09:00 - 09:15	10.00	1,982.47	-4,956.18	21:00 - 21:15	7.00	2,999.94	-5,249.9
09:15 - 09:30	10.00	2,099.01	-5,247.53	21:15 - 21:30	7.00	2,999.63	-5,249.3
09:30 - 09:45	10.00	2.099.15	-5.247.88	21:30 - 21:45	7.00	2,749.97	-4,812.4
09:45 - 10:00	10.00	2,200.35	-5.500.88	21:45 - 22:00	7.00	2,749.76	-4,812.0
10:00 - 10:15	10.00	2,369.14	-5,922.85	22:00 - 22:15	7.00	2,579.90	-4,514.8
10:15 - 10:30	10.00	2,300.56	-5,751.40	22:15 - 22:30	7.00	2,579.74	-4,514.5
10:30 - 10:45	10.00	2,369.04	-5,922.60	22:30 - 22:45	7.00	2,589.23	-4,514.5
10:45 - 11:00	10.00	2,287.70	-5,719.25	22:45 - 23:00	7.00	2,589.41	-4,531.4
11:00 - 11:15	10.00	2,207.70	-5,751.93	23:00 - 23:15	7.00	2,599.43	-4,549.0
11:15 - 11:30	10.00	2,369.07	-5,922.68	23:00 - 23:15	7.00	2,599.43	-4,548.9
11:30 - 11:45	10.00	2,369.07	-5,922.83	23:15 - 23:30			-4,348.9
11:45 - 12:00		2,369.13			7.00	2,519.97	-4,409.9
11.40 - 12.00	10.00	l	-5,922.75 e (Buy + Sell) MWh	23:45 - 24:00	224.5000	2,509.07	-4,390.8



: Akhilesh Awasthy



. .

Trading Date

Portfolio Code

Entity ID

17-Sep-16
 N1HR0MPL0000
 E1DV0MPL0572

Delivery Date Entity Name Portfolio Name : 18-Sep-16 : Mittal Processors Pvt Ltd : India_Power_Corporation_Limited_(I PCL)

REPORT - I

-482,288.15	Funds Payin(-) / Payout(+)	
	Charges	•
-4.52	> NLDC Application Fees	
-38,254.80	> CTU Transmission Charges	
-200.00*	> NLDC Scheduling & Operating Charges - Buy	
0.00	> NLDC Scheduling & Operating Charges - Sell	
-17,960.00	> STU Transmission Charges	
0.00	> Distribution Charges	
0.00	> Any other Charges	
-1,000.00	> SLDC Scheduling and Operating Charges	
0.00	> ALDC Scheduling and Operating Charges	
-4,490.00	Fees	8
-628.60	> Service Tax on Fees	
-22.45	> Swachh Bharat Cess	
-22.45	> Krishi Kalyan Cess	
-544.870.97	Total	

Remarks :

- NLDC Application Fee = ₹ 5,000.00 / (No of Successful Portfolios - 1,106).

- Injection CTU Transmission Charges = ₹ 120.90/ MWh.

- Drawal CTU Transmission Charges = ₹ 170.40/ MWh.

- NLDC Scheduling & Operating Charges - Buy = ₹ 1.00 x (Total Traded Buy Qty in MWh)

NLDC Scheduling & Operating Charges - Sell = ₹ 1.00 x (Total Traded Sell Qty in MWh)

* Max Charges applied

- State Transmission/Distribution Charges and Scheduling and Operating Charges are as per the Rate specified in Standing Clearance.





REPORT - I

Daily Trade Report

Period	Qty in MW	Rate/MWh	Amount in ₹	Period	Qty in MW	Rate/MWh	Amount in ₹
00:00 - 00:15	9,50	1,889.50	-4,487.56	12:00 - 12:15	10.00	2,200.34	-5,500.8
00:15 - 00:30	9.50	1,889.72	-4,488.09	12:15 - 12:30	10.00	2,200.38	-5,500.9
00:30 - 00:45	9.50	1,889.87	-4,488.44	12:30 - 12:45	10.00	2,269.07	-5,672.6
00:45 - 01:00	9.50	1,910.42	-4,537.25	12:45 - 13:00	10.00	2,269.03	-5,672.5
01:00 - 01:15	9.50	1,911.97	-4,540.93	13:00 - 13:15	10.00	2,100.00	-5,250.0
01:15 - 01:30	9.50	1,974.55	-4,689,56	13:15 - 13:30	10.00	2,059.52	-5,148.8
01:30 - 01:45	9.50	1,999.64	-4,749.15	13:30 - 13:45	10.00	2,059.61	-5,149.0
01:45 - 02:00	9.50	1,974.92	-4,690.44	13:45 - 14:00	10.00	2,059.65	-5,149.1
02:00 - 02:15	9.50	1,911.83	-4,540.60	14:00 - 14:15	10.00	2,059.81	-5,149.5
02:15 - 02:30	9.50	1,911.30	-4,539.34	14:15 - 14:30	10.00	2,059.98	-5,149.9
02:30 - 02:45	9.50	1,974.26	-4,688.87	14:30 - 14:45	10.00	2,059.66	-5,149.1
02:45 - 03:00	9.50	1,974.12	-4,688.54	14:45 - 15:00	10.00	2,059.76	-5,149.4
03:00 - 03:15	9.50	1,889.99	-4,488.73	15:00 - 15:15	10.00	2,059.98	-5,149.9
03:15 - 03:30	9.50	1,889.96	-4,488.66	15:15 - 15:30	10.00	2,148.64	-5,371.6
03:30 - 03:45	9.50	1,910.46	-4,537.34	15:30 - 15:45	10.00	2,150.25	-5,375.0
03:45 - 04:00	9.50	1,889.99	-4,488.73	15:45 - 16:00	10.00	2,148.52	-5,371.3
04:00 - 04:15	9.50	1,889.72	-4,488.09	16:00 - 16:15	10.00	2,200.38	-5,500.9
04:15 - 04:30	9.50	1,889.71	-4,488.06	16:15 - 16:30	10.00	2,279.02	-5,697.5
04:30 - 04:45	9.50	1,889,53	-4,487.63	16:30 - 16:45	10.00	2,279.20	-5,698,0
04:45 - 05:00	9.50	1,889.36	-4,487.23	16:45 - 17:00	10.00	2,279.14	-5,697.8
05:00 - 05:15	9.50	1,800.49	-4,276.16	17:00 - 17:15	10.00	2,200.33	-5,500.0
05:15 - 05:30	9.50	1,800.38	-4,275.90	17:15 - 17:30	10.00	2,059.88	-5,149.1
05:30 - 05:45	9.50	1,800.00	-4,275.00	17:30 - 17:45	10.00	2,250.59	-5,626.4
05:45 - 06:00	9.50	1,719.96	-4,084.91	17:45 - 18:00	10.00	2,279.52	-5,698.8
06:00 - 06:15	9.50	1,889.01	-4,486.40	18:00 - 18:15	10.00	2,300.66	-5,751.0
06:15 - 06:30	9.50	1,889.11	-4,486.64	18:15 - 18:30	10.00	2,339.01	-5,847.5
06:30 - 06:45	9.50	1,889.39	-4,487.30	18:30 - 18:45	10.00	2,299.52	-5,748.8
06:45 - 07:00	9.50	1,889.97	-4,488.68	18:45 - 19:00	10.00	2,339.61	-5,849.0
07:00 - 07:15	10.00	1,969.66	-4,924.15	19:00 - 19:15	10.00	2,399.21	-5,998.0
07:15 - 07:30	10.00	2,029.60	-5,074.00	19:15 - 19:30	10.00	2,449.40	-6,123.
07:30 - 07:45	10.00	2,029.00	-5,247.73	19:30 - 19:45	10.00	2,449.40	-6,248.
07:45 - 08:00	10.00	2,039.32	-5,098.30	19:45 - 20:00	10.00	2,499.74	-6,249.3
07:45 - 08:00	10.00	2,039.32	-5,098.30	20:00 - 20:15	7.00	2,459.74	-4,304.6
08:00 - 08:15	10.00	2,039.12	-5,248.28	20:00 - 20:15	7.00	2,599.12	-4,548.4
08:30 - 08:45	10.00			20:15 - 20:30	7.00	2,599.09	-4,548.4
08:45 - 09:00	10.00	2,179.88	-5,449.70 -5,685.63		7.00	2,599.04	-4,548.3
5-5325 (\$4557.6.)	10.00	2,274.25		20:45 - 21:00	7.00	2,599.51	-4,549.1
09:00 - 09:15	10.00		-5,623.75	21:00 - 21:15 21:15 - 21:30	7.00	2,499.46	-4,374.0
09:15 - 09:30	10.00	2,249.56	-5,623.90	21:15 - 21:30	7.00	2,499.07	-4,374.0
09:30 - 09:45 09:45 - 10:00	10.00	2,249.74	-5,624.35	and the second s	7.00	2,499.07	-4,373.
		2,249.78		21:45 - 22:00		2,439.34	-4,304.
10:00 - 10:15	10.00	2,249.74		22:00 - 22:15	7.00		-4,233.
10:15 - 10:30	10.00	2,249.36	-5,623.40	22:15 - 22:30	7.00	2,419.14	-4,233.8
10:30 - 10:45	10.00	2,249.23	-5,623.08	22:30 - 22:45	7.00	2,419.36	
10:45 - 11:00	10.00	2,249.02	-5,622.55	22:45 - 23:00	7.00	2,419.31	-4,233.
11:00 - 11:15	10.00	2,249.74	-5,624.35	23:00 - 23:15	7.00	2,498.31	-4,372.
11:15 - 11:30	10.00	2,249.63	-5,624.08	23:15 - 23:30	7.00	2,459.83	-4,304.7
11:30 - 11:45	10.00	2,249.50	-5,623.75	23:30 - 23:45	7.00	2,449.91	-4,287.3
11:45 - 12:00	10.00	2,249.32 Total Trade	-5,623.30	23:45 - 24:00	7.00 224.5000	2,449.54	-4,286.



Authorised Signatory

: Akhilesh Awasthy



Trading Date Entity ID Portfolio Code : 18-Sep-16 : N1HR0MPL0000 : E1DV0MPL0572 Delivery Date Entity Name Portfolio Name : 19-Sep-16 Mittal Processors But Ltd

 Mittal Processors Pvt Ltd
 India_Power_Corporation_Limited_(I PCL)

REPORT-I

-528,461.14	Funds Payin(-) / Payout(+)	•
	Charges	•
-4.3	> NLDC Application Fees	
-38,254.80	> CTU Transmission Charges	
-200.00	> NLDC Scheduling & Operating Charges - Buy	
0.0	> NLDC Scheduling & Operating Charges - Sell	
-17,960.00	> STU Transmission Charges	
0.00	> Distribution Charges	
0.00	> Any other Charges	
-1,000.00	> SLDC Scheduling and Operating Charges	
0.00	> ALDC Scheduling and Operating Charges	2
-4,490.00	Fees	Þ
-628.60	> Service Tax on Fees	
-22.4	> Swachh Bharat Cess	
-22.4	> Krishi Kalyan Cess	
-591,043,77	Total	

Remarks :

- NLDC Application Fee = ₹ 5,000.00 / (No of Successful Portfolios - 1,155).

- Injection CTU Transmission Charges = ₹ 120.90/ MWh.

- Drawal CTU Transmission Charges = ₹ 170.40/ MWh.

- NLDC Scheduling & Operating Charges - Buy = ₹ 1.00 x (Total Traded Buy Qty in MWh)

NLDC Scheduling & Operating Charges - Sell = ₹ 1.00 x (Total Traded Sell Qty in MWh)

* Max Charges applied

- State Transmission/Distribution Charges and Scheduling and Operating Charges are as per the Rate specified in Standing Clearance.





REPORT - I

Daily Trade Report

Period	Qty in MW	Rate/MWh	Amount in ₹	Period	Qty in MW	Rate/MWh	Amount in ₹
00:00 - 00:15	9.50	2,066.24	-4,907.32	12:00 - 12:15	10.00	2,459.50	-6,148.7
00:15 - 00:30	9,50	2,170.99	-5,156.10	12:15 - 12:30	10.00	2,450.80	-6,127.0
00:30 - 00:45	9,50	2,200.89	-5,227.11	12:30 - 12:45	10.00	2,410.67	-6,026.6
00:45 - 01:00	9.50	2,200.31	-5,225.74	12:45 - 13:00	10.00	2,379.74	-5,949.3
01:00 - 01:15	9.50	1,911.59	-4,540.03	13:00 - 13:15	10.00	2,339.61	-5,849.0
01:15 - 01:30	9.50	2,000.63	-4,751.50	13:15 - 13:30	10.00	2,339.39	-5,848.4
01:30 - 01:45	9.50	2,100.44	-4,988.55	13:30 - 13:45	10.00	2,339.43	-5,848.5
01:45 - 02:00	9.50	1,999.67	-4,749.22	13:45 - 14:00	10.00	2,339.69	-5,849.2
02:00 - 02:15	9.50	2,050.38	-4,869.65	14:00 - 14:15	10.00	2,379.19	-5,947.9
02:15 - 02:30	9.50	2,000.98	-4,752.33	14:15 - 14:30	10.00	2,379.76	-5,949.4
02:30 - 02:45	9.50	2,000.73	-4,751.73	14:30 - 14:45	10.00	2,379.97	-5,949.9
02:45 - 03:00	9.50	2,000.47	-4,751.12	14:45 - 15:00	10.00	2,407.24	-6,018.1
03:00 - 03:15	9.50	2,000.16	-4,750.38	15:00 - 15:15	10.00	2,329.03	-5,822.5
03:15 - 03:30	9.50	1,974.68	-4,689.87	15:15 - 15:30	10.00	2,329.13	-5,822.8
03:30 - 03:45	9.50	1,974.40	-4,689.20	15:30 - 15:45	10.00	2,329.20	-5,823.0
03:45 - 04:00	9.50	1,999.92	-4,749.81	15:45 - 16:00	10.00	2,309.37	-5,773.4
03:45 - 04:00	9.50	1,974.52	-4,689,49	16:00 - 16:15	10.00	2,300.94	-5,752.3
	9.50	1,974.64	-4,689,77	16:15 - 16:30	10.00	2,309.02	-5,772.5
04:15 - 04:30 04:30 - 04:45	9.50	1,974.64	-4,513.66	16:30 - 16:45	10.00	2,309.31	-5,773.2
5 000 5 0 40 00 V	9.50		-4,488.75	16:45 - 17:00	10.00	2,309.80	-5.774.5
04:45 - 05:00	the second s	1,890.00 1,889.73			10.00	2,303.00	-5,824.1
05:00 - 05:15	9.50		-4,488.11	17:00 - 17:15	10.00	2,329.80	-5,824.
05:15 - 05:30	9.50	1,952.75	-4,637.78	17:15 - 17:30	10.00	2,329.80	-5,824.3
05:30 - 05:45	9.50	1,911.08	-4,538.82	17:30 - 17:45			
05:45 - 06:00	9.50	1,911.08	-4,538.82	17:45 - 18:00	10.00	2,459.24	-6,148.
06:00 - 06:15	9.50	2,200.38	-5,225.90	18:00 - 18:15	10.00	2,459.91	-6,149.
06:15 - 06:30	9.50	2,200.55	-5,226.31	18:15 - 18:30	10.00	2,599.08	-6,497.
06:30 - 06:45	9.50	2,200.71	-5,226.69	18:30 - 18:45	10.00	2,599.47	-6,498.
06:45 - 07:00	9.50	2,300.68	-5,464.12	18:45 - 19:00	10.00	2,640.92	-6,602.3
07:00 - 07:15	10.00	2,300.79	-5,751.98	19:00 - 19:15	10.00	3,140.08	-7,850.
07:15 - 07:30	10.00	2,300.91	-5,752.28	19:15 - 19:30	10.00	3,410.71	-8,526.
07:30 - 07:45	10.00	2,319.08	-5,797.70	19:30 - 19:45	10.00	3,410.16	-8,525.4
07:45 - 08:00	10.00	2,319.35	-5,798.38	19:45 - 20:00	10.00	3,149.86	-7,874.
08:00 - 08:15	10.00	2,339.17	-5,847.93	20:00 - 20:15	7.00	3,250.08	-5,687.
08:15 - 08:30	10.00	2,359.49	-5,898.73	20:15 - 20:30	7.00	3,410.06	-5,967.
08:30 - 08:45	10.00	2,399.39	-5,998.48	20:30 - 20:45	7.00	3,149.63	-5,511.
08:45 - 09:00	10.00	2,400.96	-6,002.40	20:45 - 21:00	7.00	3,000.73	-5,251.3
09:00 - 09:15	10.00	2,299.91	-5,749.78	21:00 - 21:15	7.00	2,999.94	-5,249.
09:15 - 09:30	10.00	2,439.81	-6,099.53	21:15 - 21:30	7.00	2,699.92	-4,724.
09:30 - 09:45	10.00	2,449.38	-6,123.45	21:30 - 21:45	7.00	2,629.67	-4,601.
09:45 - 10:00	10.00	2,450.09	-6,125.23	21:45 - 22:00	7.00	2,629.43	-4,601.
10:00 - 10:15	10.00	2,439.35	-6,098.38	22:00 - 22:15	7.00	2,459.94	-4,304.
10:15 - 10:30	10.00	2,439.58	-6,098.95	22:15 - 22:30	7.00	2,179.87	-3,814.
10:30 - 10:45	10.00	2,449.10	-6,122.75	22:30 - 22:45	7.00	2,179.74	-3,814.
10:45 - 11:00	10.00	2,449.78	-6,124.45	22:45 - 23:00	7.00	2,179.62	-3,814.
11:00 - 11:15	10.00	2,459.11	-6,147.78	23:00 - 23:15	7.00	2,179.77	-3,814.
11:15 - 11:30	10.00	2,499.33	-6,248.33	23:15 - 23:30	7.00	2,179.71	-3,814.
11:30 - 11:45	10.00	2,499.48	-6,248.70	23:30 - 23:45	7.00	2,179.65	-3,814.
11:45 - 12:00	10.00	2,499.13	-6,247.83	23:45 - 24:00	7.00	2,179.61	-3,814.
			e (Buy + Sell) MWh		224.5000		-528,461.



Authorised Signatory

7.000

Name

: Akhilesh Awasthy



Trading Date Entity ID Portfolio Code 19-Sep-16 N1HR0MPL0000 E1DV0MPL0572 Delivery Date Entity Name Portfolio Name : 20-Sep-16 : Mittal Processors Pvt Ltd

: India_Power_Corporation_Limited_(I PCL)

REPORT-I

•	Funds Payin(-) / Payout(+)	-554,830.10
•	Charges	
	> NLDC Application Fees	-4.39
	> CTU Transmission Charges	-38,254.80
	> NLDC Scheduling & Operating Charges - Buy	-200.00*
	> NLDC Scheduling & Operating Charges - Sell	0.00
	> STU Transmission Charges	-17,960.00
	> Distribution Charges	0.00
	> Any other Charges	0.00
	> SLDC Scheduling and Operating Charges	-1,000.00
	> ALDC Scheduling and Operating Charges	0.00
•	Fees	-4,490.00
	> Service Tax on Fees	-628.60
	> Swachh Bharat Cess	-22.45
	> Krishi Kalyan Cess	-22.45
	Total	-617,412.79

Remarks :

- NLDC Application Fee = ₹ 5,000.00 / (No of Successful Portfolios - 1,139).

- Injection CTU Transmission Charges = ₹ 120.90/ MWh.

- Drawal CTU Transmission Charges = ₹ 170.40/ MWh.

- NLDC Scheduling & Operating Charges - Buy = ₹ 1.00 x (Total Traded Buy Qty in MWh)

NLDC Scheduling & Operating Charges - Sell = ₹ 1.00 x (Total Traded Sell Qty in MWh)

* Max Charges applied

- State Transmission/Distribution Charges and Scheduling and Operating Charges are as per the Rate specified in Standing Clearance.





REPORT - I

Daily Trade Report

Period	Qty in MW	Rate/MWh	Amount in ₹	Period	Qty in MW	Rate/MWh	Amount in ₹
00:00 - 00:15	9.50	2,029.92	-4,821.06	12:00 - 12:15	10.00	2,529.22	-6,323.0
00:15 - 00:30	9.50	2,150.01	-5,106.27	12:15 - 12:30	10.00	2,500.24	-6,250.6
00:30 - 00:45	9.50	2,188.30	-5,197.21	12:30 - 12:45	10.00	2,450.96	-6,127.4
00:45 - 01:00	9.50	2,174.36	-5,164.11	12:45 - 13:00	10.00	2,449.78	-6,124.4
01:00 - 01:15	9.50	2,197.12	-5,218.16	13:00 - 13:15	10.00	2,449.01	-6,122.5
01:15 - 01:30	9.50	2,170.50	-5,154.94	13:15 - 13:30	10.00	2,410.84	-6,027.1
01:30 - 01:45	9.50	2,200.23	-5,225.55	13:30 - 13:45	10.00	2,449.05	-6,122.6
01:45 - 02:00	9.50	2,151.85	-5,110.64	13:45 - 14:00	10.00	2,449.42	-6,123.5
02:00 - 02:15	9.50	2,200.87	-5,227.07	14:00 - 14:15	10.00	2,499.12	-6,247.8
02:15 - 02:30	9.50	2,150.21	-5,106.75	14:15 - 14:30	10.00	2,499.52	-6,248.8
02:30 - 02:45	9.50	2,100.23	-4,988.05	14:30 - 14:45	10.00	2,499.96	-6,249,9
02:45 - 03:00	9.50	2,030.78	-4,823.10	14:45 - 15:00	10.00	2,500.24	-6,250.6
03:00 - 03:15	9.50	2,000.55	-4,751.31	15:00 - 15:15	10.00	2,500.87	-6,252.1
03:15 - 03:30	9.50	1,974.80	-4,690.15	15:15 - 15:30	10.00	2,500.96	-6,252.4
03:30 - 03:45	9.50	1,974.52	-4,689.49	15:30 - 15:45	10.00	2,529.00	-6,322.5
03:45 - 04:00	9.50	1,974.39	-4,689,18	15:45 - 16:00	10.00	2,529.06	-6,322.6
04:00 - 04:15	9,50	1,911.13	-4,538.93	16:00 - 16:15	10.00	2,500.75	-6,251.8
04:15 - 04:30	9.50	1,911.35	-4,539.46	16:15 - 16:30	10.00	2,529.06	-6,322.6
04:30 - 04:45	9.50	1,889.71	-4,488.06	16:30 - 16:45	10.00	2,529.55	-6,323.8
04:45 - 05:00	9.50	1,889.68	-4,487.99	16:45 - 17:00	10.00	2,549,31	-6,373.2
05:00 - 05:15	9.50	2,000.39	-4,750.93	17:00 - 17:15	10.00	2,599.03	-6,497.5
05:15 - 05:30	9.50	2,000.65	-4,751.54	17:15 - 17:30	10.00	2,600.45	-6,501.1
05:30 - 05:45	9.50	2,000.75	-4,751.78	17:30 - 17:45	10.00	2,549.40	-6,373.5
05:45 - 06:00	9.50	2,000.87	-4,752.07	17:45 - 18:00	10.00	2,549.78	-6,374.4
06:00 - 06:15	9.50	2,299.44	-5,461.17	18:00 - 18:15	10.00	2,499.92	-6,249.8
06:15 - 06:30	9.50	2,300.39	-5,463.43	18:15 - 18:30	10.00	2,399.05	-5,997.6
06:30 - 06:45	9.50	2,300.39	-5,463.43	18:30 - 18:45	10.00	2,299.90	-5,749.7
06:45 - 07:00	9.50	2,500.59	-5,938.90	18:45 - 19:00	10.00	2,399.54	-5,998.8
07:00 - 07:15	10.00	2,350.33	-5,875.83	19:00 - 19:15	10.00	2,699.48	-6,748.7
07:15 - 07:30	10.00	2,350.87	-5,877.18	19:15 - 19:30	10.00	3,500.02	-8,750.0
07:30 - 07:45	10.00	2,369.58	-5,923.95	19:30 - 19:45	10.00	3,504.38	-8,760.9
07:45 - 08:00	10.00	2,369.40	-5,923.50	19:45 - 20:00	10.00	3,503.57	-8,758.9
08:00 - 08:15	10.00	2,399.71	-5,999.28	20:00 - 20:15	7.00	3,503.33	-6,130.8
08:15 - 08:30	10.00	2,400.42	-6,001.05	20:00 - 20:15	7.00	3,503.68	-6,131.4
08:30 - 08:45	10.00	2,399.74	-5,999.35	20:30 - 20:45	7.00	3,500.32	-6,125.5
08:45 - 09:00	10.00	2,449.41	-6,123.53	20:45 - 21:00	7.00	3,410.57	-5,968.5
09:00 - 09:15	10.00	2,349.17	-5,872.93	21:00 - 21:15	7.00	3,700.73	-6,476.2
09:15 - 09:30	10.00	2,399.21	-5,998.03	21:15 - 21:30	7.00	3,600.53	-6,300.9
09:30 - 09:45	10.00	2,449.37	-6,123.43	21:15 - 21:30	7.00	3,503.58	-6,131.2
09:45 - 10:00	10.00	2,499.77	-6,249.43	Contraction of Arrival	7.00	3,410.54	-5,968.4
	10.00	2,499.77					2 4 2 4 2 4 4 4 4 4 4 4 4 4 4 4 4 4 4 4
10:00 - 10:15 10:15 - 10:30	10.00	2,549.01	-6,372.53	22:00 - 22:15 22:15 - 22:30	7.00	2,699.20	-4,723.6
	10.00	2,549.31	-6,373.28				-4,287.1
10:30 - 10:45				22:30 - 22:45	7.00	2,499.56	-4,374.2
10:45 - 11:00	10.00	2,549.47	-6,373.68	22:45 - 23:00	7.00	2,499.14	-4,373.5
11:00 - 11:15	10.00	2,549.47	-6,373.68	23:00 - 23:15	7.00	2,699.07	-4,723.3
11:15 - 11:30	10.00	2,549.24	-6,373.10	23:15 - 23:30	7.00	2,562.97	-4,485.2
11:30 - 11:45	10.00	2,549.50	-6,373.75	23:30 - 23:45	7.00	2,549.86	-4,462.2
11:45 - 12:00	10.00	2,549.41	-6,373.53 e (Buy + Sell) MWh	23:45 - 24:00	7.00	2,549.34	-4,461.3

Authorised Signatory

Name



: Akhilesh Awasthy

Designation : Director Market Operations



Trading Date Entity ID Portfolio Code 20-Sep-16 N1HR0MPL0000 E1DV0MPL0572 Delivery Date Entity Name Portfolio Name : 21-Sep-16 : Mittal Processors Pvt Ltd : India_Power_Corporation_Limited_(I PCL)

REPORT - I

•	Funds Payin(-) / Payout(+)	-557,242.49
•	Charges	
	> NLDC Application Fees	-4.63
	> CTU Transmission Charges	-38,254.80
	> NLDC Scheduling & Operating Charges - Buy	-200.00*
	> NLDC Scheduling & Operating Charges - Sell	0.00
	> STU Transmission Charges	-17,960.00
	> Distribution Charges	0.00
	> Any other Charges	0.00
	> SLDC Scheduling and Operating Charges	-1,000.00
	> ALDC Scheduling and Operating Charges	0.00
•	Fees	-4,490.00
	> Service Tax on Fees	-628.60
	> Swachh Bharat Cess	-22.45
	> Krishi Kalyan Cess	-22.45
-	Total	-619,825.42

Remarks :

- NLDC Application Fee = ₹ 5,000.00 / (No of Successful Portfolios - 1,080).

- Injection CTU Transmission Charges = ₹ 120.90/ MWh.

- Drawal CTU Transmission Charges = ₹ 170.40/ MWh.

- NLDC Scheduling & Operating Charges - Buy = ₹ 1.00 x (Total Traded Buy Qty in MWh)

NLDC Scheduling & Operating Charges - Sell = ₹ 1.00 x (Total Traded Sell Qty in MWh)

* Max Charges applied

- State Transmission/Distribution Charges and Scheduling and Operating Charges are as per the Rate specified in Standing Clearance.





Daily Trade Report

Period	Qty in MW	Rate/MWh	Amount in ₹	Period	Qty in MW	Rate/MWh	Amount in ₹
00:00 - 00:15	9.50	2,530.29	-6,009.44	12:00 - 12:15	10.00	2,439.56	-6,098.9
00:15 - 00:30	9.50	2,529.95	-6,008.63	12:15 - 12:30	10.00	2,439.40	-6,098.5
00:30 - 00:45	9.50	2,529,39	-6,007.30	12:30 - 12:45	10.00	2,439.20	-6,098.0
00:45 - 01:00	9.50	2,529.87	-6,008.44	12:45 - 13:00	10.00	2,400.30	-6,000.7
01:00 - 01:15	9.50	2,529.66	-6,007.94	13:00 - 13:15	10.00	2,299.06	-5,747.6
01:15 - 01:30	9.50	2,574.92	-6,115.44	13:15 - 13:30	10.00	2,130.08	-5,325.2
01:30 - 01:45	9.50	2,599.19	-6,173.08	13:30 - 13:45	10.00	2,160.38	-5,400.9
01:45 - 02:00	9.50	2,530.49	-6,009.91	13:45 - 14:00	10.00	2,299.27	-5,748.1
02:00 - 02:15	9.50	2,529.66	-6,007.94	14:00 - 14:15	10.00	2,299.94	-5,749.8
02:15 - 02:30	9.50	2,530.94	-6,010.98	14:15 - 14:30	10.00	2,439.22	-6,098_0
02:30 - 02:45	9.50	2,529.74	-6,008.13	14:30 - 14:45	10.00	2,439.43	-6,098.5
02:45 - 03:00	9.50	2,529.32	-6,007.14	14:45 - 15:00	10.00	2,439.67	-6,099.1
03:00 - 03:15	9.50	2,500.37	-5,938.38	15:00 - 15:15	10.00	2,469.04	-6,172.6
03:15 - 03:30	9.50	2,475.32	-5,878.89	15:15 - 15:30	10.00	2,469.25	-6,173.1
03:30 - 03:45	9.50	2,450.66	-5,820.32	15:30 - 15:45	10.00	2,469.27	-6,173.1
03:45 - 04:00	9.50	2,200.67	-5,226.59	15:45 - 16:00	10.00	2,469.34	-6,173.3
04:00 - 04:15	9.50	2,179.81	-5,177.05	16:00 - 16:15	10.00	2,469.37	-6,173.4
04:15 - 04:30	9.50	2,179.88	-5,177.22	16:15 - 16:30	10.00	2,469.45	-6,173.6
04:30 - 04:45	9.50	2,250.44	-5,344.80	16:30 - 16:45	10.00	2,469.59	-6,173.9
04:45 - 05:00	9.50	2,200.20	-5,225,48	16:45 - 17:00	10.00	2,469.56	-6,173.9
05:00 - 05:15	9,50	2,250.78	-5,345.60	17:00 - 17:15	10.00	2,449.45	-6,123.6
05:15 - 05:30	9.50	2,250.43	-5,344.77	17:15 - 17:30	10.00	2,469.10	-6,172.7
05:30 - 05:45	9.50	2,202.57	-5,231.10	17:30 - 17:45	10.00	2,499.51	-6,248.7
05:45 - 06:00	9.50	2,170.58	-5,155,13	17:45 - 18:00	10.00	2,529.45	-6,323.6
06:00 - 06:15	9.50	2,469,52	-5,865.11	18:00 - 18:15	10.00	2,699.50	-6,748.7
06:15 - 06:30	9.50	2,499.24	-5,935.70	18:15 - 18:30	10.00	2,469.77	-6,174.4
06:30 - 06:45	9.50	2,099.24	-4,985.70	18:30 - 18:45	10.00	2,269.38	-5,673.4
06:45 - 07:00	9.50	2,099.62	-4,986.60	18:45 - 19:00	10.00	2,269.52	-5,673.8
07:00 - 07:15	10.00	1,999.20	-4,998.00	19:00 - 19:15	10.00	2,699.61	-6,749.0
07:15 - 07:30	10.00	1,999.14	-4,997.85	19:15 - 19:30	10.00	2,979.72	-7,449.3
07:30 - 07:45	10.00	1,990.60	-4,976.50	19:30 - 19:45	10.00	3,502.51	-8,756.2
07:45 - 08:00	10.00	1,974.95	-4,937.38	19:45 - 20:00	10.00	3,501.81	-8,754.5
08:00 - 08:15	10.00	2,029.35	-5,073.38	20:00 - 20:15	7.00	3,501.58	-6,127.7
08:15 - 08:30	10.00	2,029.55	-5,073.88	20:15 - 20:30	7.00	3,501.98	-6,128.4
08:30 - 08:45	10.00	2,029.58	-5.073.95	20:30 - 20:45	7.00	3,502.43	-6,129.2
08:45 - 09:00	10.00	2,029.76	-5,074.40	20:45 - 21:00	7.00	3,502.55	-6,129.4
09:00 - 09:15	10.00	2,269.25	-5,673.13	21:00 - 21:15	7.00	3,503.86	-6,131.7
09:15 - 09:30	10.00	2,299.41	-5,748.53	21:15 - 21:30	7.00	3,503.51	-6,131.1
09:30 - 09:45	10.00	2,399.42	-5,998,55	21:30 - 21:45	7.00	3,502.15	-6,128.7
09:45 - 10:00	10.00	2,399.81	-5,999.53		7.00	3,500.05	-6,125.0
10:00 - 10:15	10.00	2,399.38	-5,998.45	22:00 - 22:15	7.00	2,599.86	-4,549.7
10:15 - 10:30	10.00	2,399.59	-5,998.98	22:15 - 22:30	7.00	2,530.79	-4,428.8
10:30 - 10:45	10.00	2,429.07	-6,072.68	22:30 - 22:45	7.00	2,530.69	-4,428.7
10:45 - 11:00	10.00	2,429.08	-6,072.70	22:45 - 23:00	7.00	2,530.31	-4,428.0
11:00 - 11:15	10.00	2,429.00	-6,024.18	23:00 - 23:15	7.00	2,700.55	-4,725.9
11:15 - 11:30	10.00	2,409.07	-6,024.30	23:15 - 23:30	7.00	2,644.21	-4,627.3
11:30 - 11:45	10.00	2,409.72	-6,023.75		7.00	2,670.32	-4,673.0
11:45 - 12:00	10.00	2,409.50	-6,023.75	23:30 - 23:45 23:45 - 24:00	7.00	2,670.52	-4,673.3
11.45 - 12:00	10.00		-6,023.50 e (Buy + Sell) MWh	23.43 - 24:00	224.5000	2,070.31	-4,073.3

Authorised Signatory

: Akhilesh Awasthy Name

Designation : Director Market Operations

REPORT - I





Trading Date Entity ID Portfolio Code 21-Sep-16 N1HR0MPL0000 E1DV0MPL0572 Delivery Date Entity Name Portfolio Name : 22-Sep-16 : Mittal Processors Pvt Ltd : India_Power_Corporation_Limited_(I PCL)

REPORT-I

•	Funds Payin(-) / Payout(+)	-542,217.57
•	Charges	Sec
	> NLDC Application Fees	-4.57
	> CTU Transmission Charges	-38,254.80
	> NLDC Scheduling & Operating Charges - Buy	-200.00*
	> NLDC Scheduling & Operating Charges - Sell	0.00
	> STU Transmission Charges	-17,960.00
	> Distribution Charges	0.00
	> Any other Charges	0.00
	> SLDC Scheduling and Operating Charges	-1,000.00
	> ALDC Scheduling and Operating Charges	0.00
•	Fees	-4,490.00
	> Service Tax on Fees	-628.60
	> Swachh Bharat Cess	-22.45
	> Krishi Kalyan Cess	-22.45
	Total	-604,800.44

Remarks :

- NLDC Application Fee = ₹ 5,000.00 / (No of Successful Portfolios - 1,095).

- Injection CTU Transmission Charges = ₹ 120.90/ MWh.

- Drawal CTU Transmission Charges = ₹ 170.40/ MWh.

- NLDC Scheduling & Operating Charges - Buy = ₹ 1.00 x (Total Traded Buy Qty in MWh)

NLDC Scheduling & Operating Charges - Sell = ₹ 1.00 x (Total Traded Sell Qty in MWh)

* Max Charges applied

- State Transmission/Distribution Charges and Scheduling and Operating Charges are as per the Rate specified in Standing Clearance.





Daily Trade Report

Qty in MW	Rate/MWh	Amount in ₹	Period	Qty in MW	Rate/MWh	Amount in ₹
9.50	2,530.35	-6,009.58	12:00 - 12:15	10.00	2,319.37	-5,798.4
9.50	2,529.96	-6,008.66	12:15 - 12:30	10.00	2,319.31	-5,798.2
9.50	2,529.53	-6,007.63	12:30 - 12:45	10.00	2,319.21	-5,798.0
9.50	2,529.80	-6,008.28	12:45 - 13:00	10.00	2,319.10	-5,797.7
9.50	2,529.08	-6,006.57	13:00 - 13:15	10.00	2,250.31	-5,625.7
9.50	2,500.11	-5,937.76	13:15 - 13:30	10.00	2,200.80	-5,502.0
9,50	2,500.38	-5,938.40	13:30 - 13:45	10.00	2,250,40	-5,626.0
9.50	2,489.27	and the second second second	13:45 - 14:00	10.00		-5,690.7
9.50	2,299.97		ALL CONTRACTOR OF A CONTRACTOR OFTA CONTRACTOR	10.00	2,319.01	-5,797.5
9.50	2.059.79			10.00	2,319,14	-5,797.8
			A A DOTE - PARAMAN	A second s		-5,798.1
	and the second s		Section Cold Cold			-5,798.3
						-5,799.1
						-5,799.1
	10101010100	A MARKET COM	Contraction and the second			-5,799.2
A New York			- 1183 - 17 - 17 - 17 - 17 - 17 - 17 - 17 - 1	2 a.C.1		-5,799.2
						-5,799.3
	1000					-5,799.7
10. K (B-1)			ALL AND BANK MAR			-5,873.0
						-5,873.6
-	100 C			100 (100 CT)		-5,873.9
and the second sec		0.00000000	CLOSUP L DU R			-5,873.8
						-5,874.8
				Call State		-6,424.4
			Charles and a second second			-7,501.1
						-6,626.9
						-6,573.7
						-6,574.4
		and the second sec				-8,002.1
						-8,627.4
						-8,756.4
	10 10 10 10 10 10 10 10 10 10 10 10 10 1					-8,757.9
	and a second			1		-6,131.0
				the second s		-6,131.1
and the second se						-6,125.2
			FILE DAY TRADEM .	1		-5,496.4
						-6,133.1
						-5,688.6
and the second s						-5,072.5
	Carlos de la carlos		and the second se			-5,065.3
						-4,601.3
10.00	2,389.01	-5,972.53		7.00	2,599.98	-4,549.9
10.00	2,389.32	-5,973.30	22:30 - 22:45	7.00	2,599.08	-4,548.3
10.00	2,389.55	-5,973.88	22:45 - 23:00	7.00	2,530.19	-4,427.8
10.00	2,389.75	-5,974.38	23:00 - 23:15	7.00	2,500.35	-4,375.6
10.00	2,389.82	-5,974.55	23:15 - 23:30	7.00	2,280.34	-3,990.6
10.00	2,389.89	-5,974.73	23:30 - 23:45	7.00	2,200.67	-3,851.1
10.00	2,389.82	-5,974.55	23:45 - 24:00	7.00	2,170.58	-3,798.5
	9.50 9.50 9.50 9.50 9.50 9.50 9.50 9.50	9.50 2,529.96 9.50 2,529.80 9.50 2,529.80 9.50 2,529.80 9.50 2,500.81 9.50 2,500.38 9.50 2,500.38 9.50 2,489.27 9.50 2,059.79 9.50 2,059.79 9.50 2,059.79 9.50 2,059.74 9.50 2,059.74 9.50 2,059.74 9.50 2,059.88 9.50 2,170.30 9.50 2,150.94 9.50 2,250.76 9.50 2,250.76 9.50 2,250.76 9.50 2,250.83 9.50 2,170.54 9.50 2,170.54 9.50 2,095.86 9.50 2,070.31 9.50 2,439.74 9.50 2,439.74 9.50 2,439.74 9.50 2,439.74 9.50 2,439.24 10.00	9.50 2,529.96 -6,008.66 9.50 2,529.53 -6,007.63 9.50 2,529.08 -6,008.28 9.50 2,529.08 -6,006.57 9.50 2,500.38 -5,938.40 9.50 2,299.97 -5,462.43 9.50 2,059.79 -4,892.00 9.50 2,059.79 -4,892.00 9.50 2,059.79 -4,892.00 9.50 2,059.74 -4,891.88 9.50 2,059.67 -4,891.72 9.50 2,059.67 -4,891.88 9.50 2,170.30 -5,154.46 9.50 2,150.94 -5,108.48 9.50 2,250.76 -5,345.56 9.50 2,250.04 -5,343.85 9.50 2,250.03 -5,155.03 9.50 2,170.91 -5,155.91 9.50 2,170.91 -5,155.03 9.50 2,170.91 -5,155.03 9.50 2,170.91 -5,155.91 9.50 2,170.91 -	9.50 2,529,53 -6,008,66 12:15 - 12:30 9.50 2,529,53 -6,007,63 12:30 - 12:45 9.50 2,529,80 -6,008,28 12:45 - 13:00 9.50 2,500,11 -5,937,76 13:15 - 13:30 9.50 2,500,38 -5,938,40 13:30 - 13:45 9.50 2,299,97 -5,462,43 14:00 - 14:15 9.50 2,059,79 -4,892,00 14:15 - 14:30 9.50 2,059,79 -4,892,00 14:15 - 15:30 9.50 2,059,74 -4,892,00 14:15 - 15:30 9.50 2,059,74 -4,892,00 14:15 - 15:30 9.50 2,059,74 -4,892,00 14:15 - 15:30 9.50 2,059,88 -4,92,22 15:15 - 15:30 9.50 2,170,30 -5,154,46 15:30 - 15:45 9.50 2,250,04 -5,343,85 16:30 - 16:45 9.50 2,250,83 -5,345,72 16:45 - 17:00 9.50 2,070,31 -4,916,99 17:45 - 18:30 9.50 2,	9.50 2,503.35 -6,009.58 12:00-12:15 10.00 9.50 2,529.53 -6,007.63 12:30-12:45 10.00 9.50 2,529.80 -6,006.27 12:45-13:00 10.00 9.50 2,529.80 -6,006.27 13:00-13:15 10.00 9.50 2,529.08 -6,006.57 13:00-13:15 10.00 9.50 2,500.11 -5,937.61 13:15-13:30 10.00 9.50 2,600.38 -5,938.40 13:30-13:45 10.00 9.50 2,699.77 -5,462.43 14:00-14:15 10.00 9.50 2,059.79 -4,892.00 14:15-14:30 10.00 9.50 2,059.74 -4,891.20 15:15 10.00 9.50 2,059.67 -4,891.22 15:15 10.00 9.50 2,059.86 -4,892.22 15:15 10.00 9.50 2,170.30 -5,145.45 15:45 10.00 9.50 2,250.83 -5,26.57 16:00 15:15 10.00	9.50 2.530.35 -6.009.66 12:00 - 12:15 10.00 2.319.31 9.50 2.529.65 -6.007.65 12:30 10.00 2.319.31 9.50 2.529.60 -6.008.62 12:45 13:00 2.319.21 9.50 2.529.08 -6.006.27 13:00 13:15 10.00 2.250.31 9.50 2.500.11 -5.937.67 13:16 10.00 2.250.31 9.50 2.500.38 -5.932.02 13:45 14:00 2.250.40 9.50 2.299.97 -5.462.43 14:00 10.00 2.276.28 9.50 2.059.76 -4.892.00 14:30 14:45 10.00 2.319.41 9.50 2.059.76 -4.892.00 14:30 14:45 10.00 2.319.34 9.50 2.059.77 -4.892.00 14:30 10.00 2.319.34 9.50 2.059.76 -4.891.72 15:00 15:00 10.00 2.319.34 9.50 2.059.86 -4.892.21 15:15 <td< td=""></td<>





Name : Akhilesh Awasthy

Designation : Director Market Operations

REPORT - I



Trading Date Entity ID Portfolio Code 22-Sep-16 N1HR0MPL0000 E1DV0MPL0572 Delivery Date Entity Name Portfolio Name 23-Sep-16
 Mittal Processors Pvt Ltd
 India_Power_Corporation_Limited_(I
 PCL)

REPORT - I

	Funds Payin(-) / Payout(+)	-521,445.75
•	Charges	
	> NLDC Application Fees	-4.63
	> CTU Transmission Charges	-38,254.80
	> NLDC Scheduling & Operating Charges - Buy	-200.00*
	> NLDC Scheduling & Operating Charges - Sell	0.00
_	> STU Transmission Charges	-17,960.00
	> Distribution Charges	0.00
	> Any other Charges	0.00
	> SLDC Scheduling and Operating Charges	-1,000.00
	> ALDC Scheduling and Operating Charges	0.00
•	Fees	-4,490.00
	> Service Tax on Fees	-628.60
	> Swachh Bharat Cess	-22.45
	> Krishi Kalyan Cess	-22.45
	Total	-584,028.68

Remarks :

- NLDC Application Fee = ₹ 5,000.00 / (No of Successful Portfolios - 1,079).

- Injection CTU Transmission Charges = ₹ 120.90/ MWh.

- Drawal CTU Transmission Charges = ₹ 170.40/ MWh.

- NLDC Scheduling & Operating Charges - Buy = ₹ 1.00 x (Total Traded Buy Qty in MWh)

NLDC Scheduling & Operating Charges - Sell = ₹ 1.00 x (Total Traded Sell Qty in MWh)

* Max Charges applied

- State Transmission/Distribution Charges and Scheduling and Operating Charges are as per the Rate specified in Standing Clearance.






REPORT - I

Daily Trade Report

Period	Qty in MW	Rate/MWh	Amount in ₹	Period	Qty in MW	Rate/MWh	Amount in ₹
00:00 - 00:15	9.50	2,600.27	-6,175.64	12:00 - 12:15	10.00	2,289.05	-5,722.6
00:15 - 00:30	9.50	2,579.02	-6,125.17	12:15 - 12:30	10.00	2,270.00	-5,675.0
00:30 - 00:45	9.50	2,530.34	-6,009.56	12:30 - 12:45	10.00	2,269.89	-5,674.7
00:45 - 01:00	9.50	2,530.52	-6,009.99	12:45 - 13:00	10.00	2,269.77	-5,674.4
01:00 - 01:15	9.50	2,530.34	-6,009.56	13:00 - 13:15	10.00	2,269.51	-5,673.7
01:15 - 01:30	9.50	2,519.49	-5,983.79	13:15 - 13:30	10.00	2,269.40	-5,673.5
01:30 - 01:45	9.50	2,499.33	-5,935.91	13:30 - 13:45	10.00	2,269.46	-5,673.6
01:45 - 02:00	9.50	2,439.02	-5,792.67	13:45 - 14:00	10.00	2,269.51	-5,673.7
02:00 - 02:15	9.50	2,200.47	-5,226.12	14:00 - 14:15	10.00	2,269.73	-5,674.3
02:15 - 02:30	9.50	2,049.92	-4,868.56	14:15 - 14:30	10.00	2,269.84	-5,674.6
02:30 - 02:45	9.50	2,069.46	-4,914,97	14:30 - 14:45	10.00	2,269.98	-5,674.9
02:45 - 03:00	9.50	2,049.89	-4,868.49	14:45 - 15:00	10.00	2,289.05	-5,722.6
03:00 - 03:15	9.50	2,049.31	-4,867.11	15:00 - 15:15	10.00	2,269.99	-5,674.9
03:15 - 03:30	9.50	2,049.16	-4,866.76	15:15 - 15:30	10.00	2,299.04	-5,747.6
03:30 - 03:45	9.50	2,017.89	-4,792.49	15:30 - 15:45	10.00	2,299.10	-5,747.7
03:45 - 04:00	9.50	2,049.03	-4,866.45	15:45 - 16:00	10.00	2,299.09	-5,747.7
04:00 - 04:15	9.50	2,059.09	-4,890.34	16:00 - 16:15	10.00	2,299.79	-5,749.4
04:15 - 04:30	9.50	2,059.21	-4,890.62	16:15 - 16:30	10.00	2,299.97	-5,749.9
04:30 - 04:45	9.50	2,179.48	-5,176.27	16:30 - 16:45	10.00	2,309,15	-5,772.8
04:45 - 05:00	9.50	2,179.18	-5,175.55	16:45 - 17:00	10.00	2,309.67	-5,774.1
05:00 - 05:15	9.50	2,122.15	-5,040.11	17:00 - 17:15	10.00	2,329.07	-5,822.6
05:15 - 05:30	9.50	2,192.44	-5,207.05	17:15 - 17:30	10.00	2,309.75	-5,774.3
05:30 - 05:45	9.50	2,150.24	-5,106.82	17:30 - 17:45	10.00	2,309.11	-5,772.7
05:45 - 06:00	9.50	2,150.54	-5,107.53	17:45 - 18:00	10.00	2,489.56	-6,223.9
06:00 - 06:15	9.50	2,200.79	-5.226.88	18:00 - 18:15	10.00	2,669.48	-6,673.7
06:15 - 06:30	9.50	2,239.67	-5,319.22	18:15 - 18:30	10.00	2,529.13	-6,322.8
06:30 - 06:45	9.50	2,200.90	-5,227.14	18:30 - 18:45	10.00	2,519.24	-6,298.1
06:45 - 07:00	9.50	2,282.26	-5,420.37	18:45 - 19:00	10.00	2,689.01	-6,722.5
07:00 - 07:15	10.00	1,889.28	-4,723.20	19:00 - 19:15	10.00	3,100.97	-7,752.4
07:15 - 07:30	10.00	1,889.27	-4,723.18	19:15 - 19:30	10.00	3,200.06	-8,000.1
07:30 - 07:45	10.00	1,889.24	-4,723.10	19:30 - 19:45	10.00	3,064.36	-7,660.9
07:45 - 08:00	10.00	1,889.23	-4,723.08	19:45 - 20:00	10.00	3,000.27	-7,500.6
07:45 - 08:00	10.00	1,889.26	-4,723.05	20:00 - 20:15	7.00	3,064.95	-5,363.6
08:15 - 08:30	10.00	1,889.41	-4,723.13	20:00 - 20:15	7.00	3,064.58	-5,363.0
08:30 - 08:45	10.00	1,889,45	-4,723.63	20:19 - 20:30	7.00	3,119.62	-5,459.3
	10.00		-4,723.03	20:30 - 20:45	7.00	3,061.49	
08:45 - 09:00 09:00 - 09:15	10.00	1,889.49 1,889.35	-4,723.38	21:00 - 21:15	7.00	3,064.61	-5,357.6 -5,363.0
09:00 - 09:15	10.00		-4,723.95	21:00 - 21:15	7.00	2,719.80	-4,759.6
09:15 - 09:30	10.00	1,889.58	-4,724.28	21:15 - 21:30	7.00	2,689.68	-4,706.9
	10.00	1,889.71		21:45 - 22:00	7.00	2,669.63	-4,671.8
09:45 - 10:00		1,889.87		21:45 - 22:00	7.00	2,599.98	-4,549.9
10:00 - 10:15	10.00	1,974.44			7.00	2,539.98	-4,349.9
10:15 - 10:30	10.00	2,118.03	-5,295.08				
10:30 - 10:45	10.00	2,299.66		22:30 - 22:45	7.00	2,610.95	-4,569.1
10:45 - 11:00	10.00	2,339.15	-5,847.88		7.00	2,599.67	-4,549.4
11:00 - 11:15	10.00	2,359.18	-5,897.95	23:00 - 23:15	7.00	2,500.14	-4,375.2
11:15 - 11:30	10.00	2,359.55	-5,898.88	23:15 - 23:30	7.00	2,380.02	-4,165.0
11:30 - 11:45	10.00	2,359.90	-5,899.75	23:30 - 23:45	7.00	2,250.72	-3,938.7
11:45 - 12:00	10.00	2,359.89 Total Trade	-5,899.73	23:45 - 24:00	7.00 224.5000	2,250.20	-3,937.8



Name

Designation : Director Market Operations

: Akhilesh Awasthy





Trading Date Entity ID Portfolio Code 23-Sep-16 N1HR0MPL0000 E1DV0MPL0572 Delivery Date Entity Name Portfolio Name 24-Sep-16 Mittal Processors Pvt Ltd India_Power_Corporation_Limited_(PCL)

REPORT - I

•	Funds Payin(-) / Payout(+)	-506,779.51
•	Charges	
	> NLDC Application Fees	-4.50
	> CTU Transmission Charges	-38,254.80
	> NLDC Scheduling & Operating Charges - Buy	-200.00*
	> NLDC Scheduling & Operating Charges - Sell	0.00
	> STU Transmission Charges	-17,960.00
	> Distribution Charges	0.00
	> Any other Charges	0.00
	> SLDC Scheduling and Operating Charges	-1,000.00
1	> ALDC Scheduling and Operating Charges	0.00
•	Fees	-4,490.00
	> Service Tax on Fees	-628.60
	> Swachh Bharat Cess	-22.45
	> Krishi Kalyan Cess	-22.45
	Total	-569,362.31

Remarks :

- NLDC Application Fee = ₹ 5,000.00 / (No of Successful Portfolios - 1,112).

- Injection CTU Transmission Charges = ₹ 120.90/ MWh.

- Drawal CTU Transmission Charges = ₹ 170.40/ MWh.

- NLDC Scheduling & Operating Charges - Buy = ₹ 1.00 x (Total Traded Buy Qty in MWh)

NLDC Scheduling & Operating Charges - Sell = ₹ 1.00 x (Total Traded Sell Qty in MWh)

* Max Charges applied

- State Transmission/Distribution Charges and Scheduling and Operating Charges are as per the Rate specified in Standing Clearance.





REPORT - I

Daily Trade Report

Period	Qty in MW	Rate/MWh	Amount in ₹	Period	Qty in MW	Rate/MWh	Amount in ₹
00:00 - 00:15	9.50	2,000.01	-4,750,02	12:00 - 12:15	10.00	2,409.50	-6,023.7
00:15 - 00:30	9.50	2,150.68	-5,107.87	12:15 - 12:30	10.00	2,409.14	-6,022,0
00:30 - 00:45	9.50	2,029.21	-4,819.37	12:30 - 12:45	10.00	2,409.13	-6,022.8
00:45 - 01:00	9.50	2,029.17	-4,819.28	12:45 - 13:00	10.00	2,409.08	-6,022.3
01:00 - 01:15	9.50	2,029.40	-4,819.83	13:00 - 13:15	10.00	2,399.58	-5,998.
01:15 - 01:30	9.50	2,029.47	-4,819.99	13:15 - 13:30	10.00	2,399.54	-5,998.
01:30 - 01:45	9.50	2,029.21	-4,819.37	13:30 - 13:45	10.00	2,399.56	-5,998.
01:45 - 02:00	9.50	1,999.73	-4,749.36	13:45 - 14:00	10.00	2,399.71	-5,999.
02:00 - 02:15	9.50	1,974.60	-4,689.68	14:00 - 14:15	10.00	2,399.74	-5,999.
02:15 - 02:30	9.50	1,911.10	-4,538.86	14:15 - 14:30	10.00	2,399.91	-5,999.
02:30 - 02:45	9.50	1,900.15	-4,512.86	14:30 - 14:45	10.00	2,399.91	-5,999.
02:45 - 03:00	9.50	1,889.91	-4,488.54	14:45 - 15:00	10.00	2,400.90	-6,002.
03:00 - 03:15	9.50	1,889.16	-4,486.76	15:00 - 15:15	10.00	2,399.90	-5,999.
03:15 - 03:30	9.50	1,889.03	-4,486.45	15:15 - 15:30	10.00	2,399.92	-5,999.3
03:30 - 03:45	9.50	1,889.11	-4,486.64	15:30 - 15:45	10.00	2,399.94	-5,999.
03:45 - 04:00	9.50	1,889.04	-4,486.47	15:45 - 16:00	10.00	2,399.96	-5,999.
04:00 - 04:15	9.50	1,800.45	-4,276.07	16:00 - 16:15	10.00	2,399.75	-5,999.
04:15 - 04:30	9.50	1,817.75	-4,317.16	16:15 - 16:30	10.00	2,399.44	-5,998.
04:30 - 04:45	9.50	1,800.14	-4,275.33	16:30 - 16:45	10.00	2,179.97	-5,449.
04:45 - 05:00	9.50	1,779.23	-4,225.67	16:45 - 17:00	10.00	2,179.65	-5,449.
05:00 - 05:15	9.50	1,889.38	-4,487.28	17:00 - 17:15	10.00	2,179.39	-5,448.
05:15 - 05:30	9.50	1,889.29	-4,487.06	17:15 - 17:30	10.00	2,179.56	-5,448.
05:30 - 05:45	9.50	1,889.40	-4,487.33	17:30 - 17:45	10.00	2,179.37	-5,448.
05:45 - 06:00	9.50	1,889.54	-4,487.66	17:45 - 18:00	10.00	2,250.64	-5,626.
05:45 - 06:00	9.50	1,889.74	-4,488.13	18:00 - 18:15	10.00	2,629.57	-6,573.
06:15 - 06:30	9.50	1,890.00	-4,488.75	18:15 - 18:30	10.00	2,659.03	-6,647.
06:30 - 06:45	9.50	1,919.59	-4,559.03	18:30 - 18:45	10.00	2,599.77	-6,499.
06:45 - 07:00	9.50	1,919.96	-4,559.91	18:45 - 19:00	10.00	2,629.21	-6,573.
	10.00	1,889.90	-4,724.75	19:00 - 19:15	10.00	2,897.68	-7,244.
07:00 - 07:15 07:15 - 07:30	10.00	1,889.95	-4,724.88	19:15 - 19:30	10.00	2,900.94	-7,252.
	10.00			19:15 - 19:30	10.00	2,900.87	-7,252.
07:30 - 07:45		1,889.98	-4,724.95		10.00		-7,252.
07:45 - 08:00	10.00	1,889.99	-4,724.98	19:45 - 20:00 20:00 - 20:15	7.00	2,900.37	-7,230.
08:00 - 08:15	10.00	1,889.90	-4,724.75	20:00 - 20:15	7.00	2,900.41	-5,075.
08:15 - 08:30		1,889.91	-4,724.78	20:15 - 20:30	7.00	2,900.92	-5,075.
08:30 - 08:45	10.00	1,889.99	-4,724.98		7.00		-5,070.
08:45 - 09:00	10.00	1,911.17	-4,777.93	20:45 - 21:00	7.00	2,898.70	-5,072.
09:00 - 09:15	10.00	1,974.69	-4,936.73	21:00 - 21:15	7.00	2,892.69 2,749.61	-4,811.
09:15 - 09:30	10.00	2,117.16	-5,292.90	21:15 - 21:30			
09:30 - 09:45	10.00	2,299.36	-5,748.40	21:30 - 21:45	7.00	2,669.48	-4,671.
09:45 - 10:00	10.00	2,399.54		21:45 - 22:00	7.00	2,629.08	-4,600. -4,548.
10:00 - 10:15	10.00	2,409.36		22:00 - 22:15	7.00	2,599.31	
10:15 - 10:30	10.00	2,419.25	-6,048.13	22:15 - 22:30	7.00	2,500.07	-4,375.
10:30 - 10:45	10.00	2,419.34	-6,048.35		7.00	2,499.34	-4,373.
10:45 - 11:00	10.00	2,419.91	-6,049.78	22:45 - 23:00	7.00	2,250.52	-3,938.
11:00 - 11:15	10.00	2,419.21	-6,048.03	23:00 - 23:15	7.00	2,530.25	-4,427.
11:15 - 11:30	10.00	2,429.53	-6,073.83	23:15 - 23:30	7.00	2,499.86	-4,374.
11:30 - 11:45	10.00	2,429.80	-6,074.50	23:30 - 23:45	7.00	2,500.47	-4,375.
11:45 - 12:00	10.00	2,429.92	-6,074.80	23:45 - 24:00	7.00 224.5000	2,500.21	-4,375. -506,779.



Authorised Signatory



Name

Designation : Director Market Operations

: Akhilesh Awasthy



Trading Date Entity ID Portfolio Code : 24-Sep-16 : N1HR0MPL0000 : E1DV0MPL0572 Delivery Date Entity Name Portfolio Name : 25-Sep-16 : Mittal Processors Pvt Ltd : India_Power_Corporation_Limited_(I PCL)

REPORT - I

	Funds Payin(-) / Payout(+)	-435,203.39			
	Charges				
	> NLDC Application Fees	-4.82			
	> CTU Transmission Charges	-38,254.80			
	> NLDC Scheduling & Operating Charges - Buy	-200.00*			
	> NLDC Scheduling & Operating Charges - Sell	0.00			
	> STU Transmission Charges	-17,960.0			
	> Distribution Charges	0.00			
	> Any other Charges	0.00			
	> SLDC Scheduling and Operating Charges	-1,000.00			
	> ALDC Scheduling and Operating Charges	0.00			
•	Fees	-4,490.00			
	> Service Tax on Fees	-628.60			
	> Swachh Bharat Cess	-22.45			
	> Krishi Kalyan Cess	-22.45			
-	Total	-497,786.51			

Remarks :

- NLDC Application Fee = ₹ 5,000.00 / (No of Successful Portfolios - 1,038).

- Injection CTU Transmission Charges = ₹ 120.90/ MWh.

- Drawal CTU Transmission Charges = ₹ 170.40/ MWh.

- NLDC Scheduling & Operating Charges - Buy = ₹ 1.00 x (Total Traded Buy Qty in MWh)

NLDC Scheduling & Operating Charges - Sell = ₹ 1.00 x (Total Traded Sell Qty in MWh)

* Max Charges applied

- State Transmission/Distribution Charges and Scheduling and Operating Charges are as per the Rate specified in Standing Clearance.

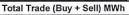




REPORT - I

Daily Trade Report


Period	Qty in MW	Rate/MWh	Amount in ₹	Period	Qty in MW	Rate/MWh	Amount in ₹
00:00 - 00:15	9.50	1,908.06	-4,531.64	12:00 - 12:15	10.00	1,984.62	-4,961.5
00:15 - 00:30	9.50	1,911.11	-4,538.89	12:15 - 12:30	10.00	1,974.96	-4,937.4
00:30 - 00:45	9.50	1,919.07	-4,557.79	12:30 - 12:45	10.00	1,974.76	-4,936.9
00:45 - 01:00	9.50	1,900.60	-4,513.93	12:45 - 13:00	10.00	1,974.68	-4,936.7
01:00 - 01:15	9.50	1,889.52	-4,487.61	13:00 - 13:15	10.00	1,911.21	-4,778.0
01:15 - 01:30	9.50	1,889.52	-4,487.61	13:15 - 13:30	10.00	1,911.09	-4,777.7
01:30 - 01:45	9.50	1,889.07	-4,486.54	13:30 - 13:45	10.00	1,911.12	-4,777.8
01:45 - 02:00	9.50	1,719.90	-4,084.76	13:45 - 14:00	10.00	1,911.05	-4,777.6
02:00 - 02:15	9.50	1,719.78	-4,084.48	14:00 - 14:15	10.00	1,969.05	-4,922.6
02:15 - 02:30	9.50	1,719.74	-4,084.38	14:15 - 14:30	10.00	1,974.12	-4,935.3
02:30 - 02:45	9.50	1,719.69	-4,084.26	14:30 - 14:45	10.00	1,974.36	-4,935.9
02:45 - 03:00	9.50	1,719.65	-4.084.17	14:45 - 15:00	10.00	1,974.62	-4,936.5
03:00 - 03:15	9.50	1,719.59	-4,084.03	15:00 - 15:15	10.00	1,974.31	-4,935.7
03:15 - 03:30	9.50	1,719.56	-4,083.96	15:15 - 15:30	10.00	1,974.86	-4,937.1
03:30 - 03:45	9.50	1,719.95	-4,084.88	15:30 - 15:45	10.00	1,974.78	-4,936.9
03:45 - 04:00	9,50	1,889.21	-4,486.87	15:45 - 16:00	10.00	1,974.53	-4,936.3
04:00 - 04:15	9.50	1,889.26	-4,486.99	16:00 - 16:15	10.00	1,911.38	-4,778.4
04:15 - 04:30	9.50	1,889.38	-4,487.28	16:15 - 16:30	10.00	1,904.60	-4,761.5
04:30 - 04:45	9.50	1,889.44	-4,487.42	16:30 - 16:45	10.00	1,845.52	-4,613.8
04:45 - 05:00	9.50	1,889.18	-4,486.80	16:45 - 17:00	10.00	1,911.05	-4,777.6
05:00 - 05:15	9.50	1,779.24	-4,225.70	17:00 - 17:15	10.00	1,919.81	-4,799.5
05:15 - 05:30	9.50	1,736.96	-4,125.28	17:15 - 17:30	10.00	1,974.18	-4,935.4
05:30 - 05:45	9.50	1,800.13	-4,275.31	17:30 - 17:45	10.00	1,919.99	-4,799.9
05:45 - 06:00	9.50	1,889.00	-4,486.38	17:45 - 18:00	10.00	2,059.33	-5,148.3
06:00 - 06:15	9.50	1,399.90	-3,324.76	18:00 - 18:15	10.00	1,919.53	-4,798.8
06:15 - 06:30	9.50	1,800.03	-4,275.07	18:15 - 18:30	10.00	1,919.89	-4,799.7
06:30 - 06:45	9.50	1,900.08	-4,512.69	18:30 - 18:45	10.00	1,974.82	-4,937.0
06:45 - 07:00	9.50	1,900.36	-4,512.09	18:45 - 19:00	10.00	2,100.67	-5,251.6
07:00 - 07:15	10.00	1,900.76	-4,751.90	19:00 - 19:15	10.00	2,500.46	-6,251.1
07:00 - 07:15	10.00	1,900.95	-4,752.38	19:15 - 19:30	10.00	2,500.40	-6,251.5
07:30 - 07:45	10.00	and the state of the state		19:30 - 19:45	10.00	2,500.02	-6,250.4
	10.00	1,900.96	-4,752.40	19:45 - 20:00	10.00	2,499.33	-6,248.3
07:45 - 08:00	10.00	1,900.97 1,816.37	-4,752.43	20:00 - 20:15	7.00	2,439.33	-4,234.6
08:00 - 08:15	10.00	1,818.37	-4,540.93 -4,452.08	20:00 - 20:15	7.00	2,419.00	-4,373.7
08:15 - 08:30	10.00		-4,432.00	20:30 - 20:45	7.00	2,435.23	-4,233.5
08:30 - 08:45		1,800.01			7.00	2,066.92	-3,617.1
08:45 - 09:00	10.00	1,800.53	-4,501.33	20:45 - 21:00	7.00	2,300.71	-4,026.2
09:00 - 09:15	10.00	1,800.29	-4,500.73	21:00 - 21:15		2,200.12	-3,850.2
09:15 - 09:30	10.00	1,820.97	-4,552.43	21:15 - 21:30 21:30 - 21:45	7.00	1,889.80	-3,850.2
09:30 - 09:45	10.00	1,911.07	-4,777.68	Store and the state of the	7.00	1,889.56	-3,307.1
09:45 - 10:00	10.00	1,911.75	-4,779.38			1,889.56	-3,306.7
10:00 - 10:15	10.00	1,911.29	-4,778.23	22:00 - 22:15	7.00	1,900.06	-3,325.
10:15 - 10:30	10.00	1,946.04	-4,865.10	22:15 - 22:30	7.00	1,889.49	-3,306.2
10:30 - 10:45	10.00	1,974.47		22:30 - 22:45	7.00		1.
10:45 - 11:00	10.00	1,991.69	-4,979.23	22:45 - 23:00	7.00	1,889.21	-3,306.1
11:00 - 11:15	10.00	1,999.28	-4,998.20	23:00 - 23:15	7.00	1,889.44	-3,306.5
11:15 - 11:30	10.00	1,999.52	-4,998.80	23:15 - 23:30	7.00	1,806.15	-3,160.7
11:30 - 11:45	10.00	2,100.48	-5,251.20	23:30 - 23:45	7.00	1,900.43	-3,325.7
11:45 - 12:00	10.00	2,109.18	-5,272.95 e (Buy + Sell) MWh	23:45 - 24:00	7.00 224.5000	1,889.59	-3,306.7



Authorised Signatory

Na	m	e
-	1.	

: Akhilesh Awasthy Designation : Director Market Operations







Trading Date Entity ID Portfolio Code 25-Sep-16 N1HR0MPL0000 E1DV0MPL0572 Delivery Date Entity Name Portfolio Name 26-Sep-16
Mittal Processors Pvt Ltd
India_Power_Corporation_Limited_(I
PCL)

REPORT-I

	Funds Payin(-) / Payout(+)	-472,689.92
•	Charges	
	> NLDC Application Fees	-4.57
	> CTU Transmission Charges	-38,254.80
	> NLDC Scheduling & Operating Charges - Buy	-200.00*
	> NLDC Scheduling & Operating Charges - Sell	0.00
	> STU Transmission Charges	-17,960.00
	> Distribution Charges	0.00
	> Any other Charges	0.00
	> SLDC Scheduling and Operating Charges	-1,000.00
	> ALDC Scheduling and Operating Charges	0.00
0	Fees	-4,490.00
	> Service Tax on Fees	-628.60
11	> Swachh Bharat Cess	-22.45
	> Krishi Kalyan Cess	-22.45
_	Total	-535,272.79

Remarks :

- NLDC Application Fee = ₹ 5,000.00 / (No of Successful Portfolios - 1,093).

- Injection CTU Transmission Charges = ₹ 120.90/ MWh.

- Drawal CTU Transmission Charges = ₹ 170.40/ MWh.

- NLDC Scheduling & Operating Charges - Buy = ₹ 1.00 x (Total Traded Buy Qty in MWh)

NLDC Scheduling & Operating Charges - Sell = ₹ 1.00 x (Total Traded Sell Qty in MWh)

* Max Charges applied

- State Transmission/Distribution Charges and Scheduling and Operating Charges are as per the Rate specified in Standing Clearance.





REPORT - I

Daily Trade Report

Period	Qty in MW	Rate/MWh	Amount in ₹	Period	Qty in MW	Rate/MWh	Amount in ₹
00:00 - 00:15	9.50	1,722.46	-4,090.84	12:00 - 12:15	10.00	2,209.84	-5,524.6
00:15 - 00:30	9.50	1,745.54	-4,145.66	12:15 - 12:30	10.00	2,209.84	-5,524.6
00:30 - 00:45	9.50	1,776.31	-4,218.74	12:30 - 12:45	10.00	2,209.72	-5,524.3
00:45 - 01:00	9.50	1,850.83	-4,395.72	12:45 - 13:00	10.00	2,209.60	-5,524.0
01:00 - 01:15	9.50	1,709.98	-4,061.20	13:00 - 13:15	10.00	2,209.32	-5,523.3
01:15 - 01:30	9.50	1,705.33	-4,050.16	13:15 - 13:30	10.00	2,209.18	-5,522.9
01:30 - 01:45	9.50	1,679.93	-3,989.83	13:30 - 13:45	10.00	2,209.24	-5,523.1
01:45 - 02:00	9.50	1,679.77	-3,989.45	13:45 - 14:00	10.00	2,209.36	-5,523.4
02:00 - 02:15	9.50	1,679.57	-3,988.98	14:00 - 14:15	10.00	2,209.68	-5,524.2
02:15 - 02:30	9.50	1,679.56	-3,988,96	14:15 - 14:30	10.00	2,209.80	-5,524.5
02:30 - 02:45	9.50	1,679.56	-3,988.96	14:30 - 14:45	10.00	2,209.81	-5,524.5
02:45 - 03:00	9.50	1,679.57	-3,988.98	14:45 - 15:00	10.00	2,209.86	-5,524.0
03:00 - 03:15	9.50	1,679.29	-3,988.31	15:00 - 15:15	10.00	2,219.99	-5,549.9
03:15 - 03:30	9.50	1,679.25	-3,988.22	15:15 - 15:30	10.00	2,250.78	-5,626.9
03:30 - 03:45	9.50	1,679.15	-3,987.98	15:30 - 15:45	10.00	2,300.90	-5,752.2
03:45 - 04:00	9.50	1,679.23	-3,988.17	15:45 - 16:00	10.00	2,300.80	-5,752.0
04:00 - 04:15	9.50	1,679.23	-3,988.17	16:00 - 16:15	10.00	2,219.93	-5,549.8
04:15 - 04:30	9.50	1,679.44	-3,988.67	16:15 - 16:30	10.00	2,219,94	-5,549.1
04:15 - 04:30	9.50	1,099.99	-2,612,48	16:30 - 16:45	10.00	2,219.82	-5,549.
04:45 - 05:00	9.50	1,249.01	-2,966.40	16:45 - 17:00	10.00	2,219.77	-5,549.4
Careford Constant Constant	9.50	1,249.01	-3,989.50	17:00 - 17:15	10.00	2,219.56	-5,548.9
05:00 - 05:15					10.00	2,219.50	-5,548.
05:15 - 05:30	9.50	1,703.85	-4,046.64	17:15 - 17:30			-5,548.
05:30 - 05:45	9.50	1,799.31	-4,273.36	17:30 - 17:45	10.00	2,219.55	
05:45 - 06:00	9.50	1,799.69	-4,274.26	17:45 - 18:00	10.00	2,299.90	-5,749.7
06:00 - 06:15	9.50	1,799.32	-4,273.39	18:00 - 18:15	10.00	2,219.84	-5,549.6
06:15 - 06:30	9.50	1,799.45	-4,273.69	18:15 - 18:30	10.00	2,219.37	-5,548.4
06:30 - 06:45	9.50	1,820.43	-4,323.52	18:30 - 18:45	10.00	2,269.92	-5,674.8
06:45 - 07:00	9.50	1,889.12	-4,486.66	18:45 - 19:00	10.00	2,499.02	-6,247.
07:00 - 07:15	10.00	1,889.08	-4,722.70	19:00 - 19:15	10.00	2,609.68	-6,524.
07:15 - 07:30	10.00	1,889.25	-4,723.13	19:15 - 19:30	10.00	2,894.47	-7,236.
07:30 - 07:45	10.00	1,889.25	-4,723.13	19:30 - 19:45	10.00	2,895.25	-7,238.
07:45 - 08:00	10.00	1,889.11	-4,722.78	19:45 - 20:00	10.00	2,799.74	-6,999.3
08:00 - 08:15	10.00	1,889.37	-4,723.43	20:00 - 20:15	7.00	2,891.60	-5,060.3
08:15 - 08:30	10.00	1,889.44	-4,723.60	20:15 - 20:30	7.00	2,799.76	-4,899.5
08:30 - 08:45	10.00	2,000.49	-5,001.23	20:30 - 20:45	7.00	2,893.28	-5,063.3
08:45 - 09:00	10.00	2,029.20	-5,073.00	20:45 - 21:00	7.00	2,893.56	-5,063.7
09:00 - 09:15	10.00	2,235.46	-5,588.65	21:00 - 21:15	7.00	2,898.24	-5,071.9
09:15 - 09:30	10.00	2,249.66	-5,624.15	21:15 - 21:30	7.00	2,897.13	-5,069.9
09:30 - 09:45	10.00	2,250.26	-5,625.65	21:30 - 21:45	7.00	2,892.92	-5,062.
09:45 - 10:00	10.00	2,269.32	-5,673.30	21:45 - 22:00	7.00	2,749.14	-4,811.
10:00 - 10:15	10.00	2,269.14	-5,672.85	22:00 - 22:15	7.00	2,150.47	-3,763.3
10:15 - 10:30	10.00	2,269.84	-5,674.60	22:15 - 22:30	7.00	1,974.90	-3,456.
10:30 - 10:45	10.00	2,279.48	-5,698.70	22:30 - 22:45	7.00	1,974.62	-3,455.
10:45 - 11:00	10.00	2,279.73	-5,699.33	22:45 - 23:00	7.00	1,889.86	-3,307.
11:00 - 11:15	10.00	2,299.12	-5,747.80	23:00 - 23:15	7.00	2,300.90	-4,026.
11:15 - 11:30	10.00	2,299.59	-5,748.98	23:15 - 23:30	7.00	2,179.07	-3,813.
11:30 - 11:45	10.00	2,299.79	-5,749.48	23:30 - 23:45	7.00	2,122.31	-3,714.
11:45 - 12:00	10.00	2,299.72	-5,749.30	23:45 - 24:00	7.00	1,974.99	-3,456.
			e (Buy + Sell) MWh		224.5000		-472,689.





3.......

Name Designation

Director Market Operations

: Akhilesh Awasthy



Trading Date Entity ID Portfolio Code 26-Sep-16
 N1HR0MPL0000
 E1DV0MPL0572

Delivery Date Entity Name Portfolio Name 27-Sep-16 Mittal Processors Pvt Ltd India_Power_Corporation_Limited_(PCL)

REPORT-I

	Funds Payin(-) / Payout(+)	-483,152.96
9	Charges	
	> NLDC Application Fees	-4.40
	> CTU Transmission Charges	-38,254.80
	> NLDC Scheduling & Operating Charges - Buy	-200.00*
	> NLDC Scheduling & Operating Charges - Sell	0.00
	> STU Transmission Charges	-17,960.00
	> Distribution Charges	0.00
	> Any other Charges	0.00
	> SLDC Scheduling and Operating Charges	-1,000.00
	> ALDC Scheduling and Operating Charges	0.00
•	Fees	-4,490.00
	> Service Tax on Fees	-628.60
	> Swachh Bharat Cess	-22.45
	> Krishi Kalyan Cess	-22.45
	Total	-545,735.66

Remarks :

- NLDC Application Fee = ₹ 5,000.00 / (No of Successful Portfolios - 1,137).

- Injection CTU Transmission Charges = ₹ 120.90/ MWh.

- Drawal CTU Transmission Charges = ₹ 170.40/ MWh.

- NLDC Scheduling & Operating Charges - Buy = ₹ 1.00 x (Total Traded Buy Qty in MWh)

NLDC Scheduling & Operating Charges - Sell = ₹ 1.00 x (Total Traded Sell Qty in MWh)

* Max Charges applied

- State Transmission/Distribution Charges and Scheduling and Operating Charges are as per the Rate specified in Standing Clearance.





REPORT - I

Daily Trade Report

Period	Qty in MW	Rate/MWh	Amount in ₹	Period	Qty in MW	Rate/MWh	Amount in ₹
00:00 - 00:15	9.50	1,889.52	-4,487.61	12:00 - 12:15	10.00	2,209.72	-5,524.3
00:15 - 00:30	9.50	1,889.56	-4,487.71	12:15 - 12:30	10.00	2,209.65	-5,524.1
00:30 - 00:45	9.50	1,889.53	-4,487.63	12:30 - 12:45	10.00	2,209.55	-5,523.8
00:45 - 01:00	9.50	1,889.69	-4,488.01	12:45 - 13:00	10.00	2,209.44	-5,523.6
01:00 - 01:15	9.50	1,869.77	-4,440.70	13:00 - 13:15	10.00	2,209.14	-5,522.8
01:15 - 01:30	9.50	1,889.03	-4,486.45	13:15 - 13:30	10.00	2,169.85	-5,424.6
01:30 - 01:45	9.50	1,889.14	-4,486.71	13:30 - 13:45	10.00	2,169.75	-5,424.3
01:45 - 02:00	9.50	1,719.76	-4,084.43	13:45 - 14:00	10.00	2,169.71	-5,424.2
02:00 - 02:15	9.50	1,800.59	-4,276.40	14:00 - 14:15	10.00	2,169.71	-5,424.2
02:15 - 02:30	9.50	1,639.55	-3,893.93	14:15 - 14:30	10.00	2,169.82	-5,424.5
02:30 - 02:45	9.50	1,639,44	-3,893.67	14:30 - 14:45	10.00	2,169.89	-5,424.7
02:45 - 03:00	9.50	1,639.37	-3,893.50	14:45 - 15:00	10.00	2,169.89	-5,424.7
03:00 - 03:15	9.50	1,639.30	-3,893.34	15:00 - 15:15	10.00	2,200.34	-5,500.8
03:15 - 03:30	9.50	1,639.27	-3,893.27	15:15 - 15:30	10.00	2,219.00	-5,547.5
03:30 - 03:45	9.50	1,639.21	-3,893.12	15:30 - 15:45	10.00	2,219.01	-5,547.5
03:45 - 04:00	9.50	1,639.18	-3,893.05	15:45 - 16:00	10.00	2,219.30	-5,548.2
04:00 - 04:15	9.50	1,639.30	-3,893.34	16:00 - 16:15	10.00	2,219.74	-5,549.3
04:15 - 04:30	9.50	1,719.16	-4.083.01	16:15 - 16:30	10.00	2,219.90	-5,549.7
04:30 - 04:45	9.50	1,800.31	-4,275.74	16:30 - 16:45	10.00	2,179.90	-5,449.
04:45 - 05:00	9.50	1,779.66	-4,226.69	16:45 - 17:00	10.00	2,179.91	-5,449.7
05:00 - 05:15	9.50	1,889.80	-4,488.28	17:00 - 17:15	10.00	2,179.73	-5,449.3
05:15 - 05:30	9.50	1,889,89	-4,488.49	17:15 - 17:30	10.00	2,179.67	-5,449.
05:30 - 05:45	9.50	1,974.99	-4,690.60	17:30 - 17:45	10.00	2,179.61	-5,449.0
05:45 - 06:00	9.50	2,000.40	-4,750.95	17:45 - 18:00	10.00	2,179.67	-5,449.
06:00 - 06:15	9.50	1,919,15	-4,557.98	18:00 - 18:15	10.00	2,219.42	-5,548.
06:15 - 06:30	9.50	1,919.81	-4,559.55	18:15 - 18:30	10.00	2,339.88	-5,849.7
06:30 - 06:45	9,50	1,974.42	-4,689.25	18:30 - 18:45	10.00	2,349.04	-5,872.0
06:45 - 07:00	9.50	1,974.50	-4,689.44	18:45 - 19:00	10.00	2,500.95	-6,252.3
07:00 - 07:15	10.00	2,029.42	-5,073.55	19:00 - 19:15	10.00	3,289.22	-8,223.
07:15 - 07:30	10.00	2,020.87	-5,227.18	19:15 - 19:30	10.00	3,119.10	-7,797.
07:30 - 07:45	10.00	2,100.59	-5,251.48	19:30 - 19:45	10.00	3,100.23	-7,750.5
07:45 - 08:00	10.00	2,029.93	-5,074.83	19:45 - 20:00	10.00	3,000.98	-7,502.4
08:00 - 08:15	10.00	2,099.54	-5,248.85	20:00 - 20:15	7.00	3,000.44	-5,250.
	10.00	2,099.80	-5,249.50	20:15 - 20:30	7.00	2,749.31	-4,811.2
08:15 - 08:30 08:30 - 08:45	10.00	2,099.80	-5,249.30	20:15 - 20:30	7.00	2,749.32	-4,811.3
08:45 - 09:00	10.00	2,150.35	-5,375.88	20:45 - 21:00	7.00	2,699.05	-4,723.3
09:00 - 09:15	10.00	2,209.51	-5,523.78	21:00 - 21:15	7.00	2,500.55	-4,375.9
09:15 - 09:30	10.00	2,209.84	-5,524.60	21:15 - 21:30	7.00	2,499.72	-4,374.
09:30 - 09:45	10.00	2,249.16	-5,622.90	21:30 - 21:45	7.00	2,489.83	-4,357.2
09:45 - 10:00	10.00	2,249.59	-5,623.98		7.00	2,489.78	-4,357.
10:00 - 10:15	10.00	2,249.33		22:00 - 22:15	7.00	2,200.23	-3,850.4
	10.00	2,249.69	-5,624.23	22:15 - 22:30	7.00	2,145.38	-3,754.4
10:15 - 10:30				22:30 - 22:45	7.00	2,100.57	-3,676.0
10:30 - 10:45	10.00	2,249.91	-5,624.78		7.00	2,060.87	-3,606.5
10:45 - 11:00	10.00	2,261.54	-5,653.85	22:45 - 23:00			
11:00 - 11:15	10.00	2,269.00	-5,672.50	23:00 - 23:15	7.00	2,179.35	-3,813.
11:15 - 11:30	10.00	2,269.17	-5,672.93	23:15 - 23:30	7.00	2,179.11	
11:30 - 11:45	10.00	2,269.18	-5,672.95	23:30 - 23:45	7.00	2,170.31	-3,798.
11:45 - 12:00	10.00	2,269.13 Total Trad	-5,672.83	23:45 - 24:00	7.00 224.5000	2,179.02	-3,813. - 483,152 .

Authorised Signatory



Name	÷	Akhilesh Awasthy
Designation		Director Market On

Designation : Director Market Operations



Trading Date Entity ID Portfolio Code 27-Sep-16 N1HR0MPL0000 E1DV0MPL0572 Delivery Date Entity Name Portfolio Name 28-Sep-16
Mittal Processors Pvt Ltd
India_Power_Corporation_Limited_(I
PCL)

REPORT - I

	Funds Payin(-) / Payout(+)	-532,118.22		
•	Charges			
	> NLDC Application Fees	-4.65		
	> CTU Transmission Charges	-38,254.80		
	> NLDC Scheduling & Operating Charges - Buy	-200.00*		
	> NLDC Scheduling & Operating Charges - Sell	0.00		
	> STU Transmission Charges	-17,960.00		
	> Distribution Charges	0.0		
	> Any other Charges	0.00		
	> SLDC Scheduling and Operating Charges	-1,000.00		
	> ALDC Scheduling and Operating Charges	0.00		
•	Fees	-4,490.00		
	> Service Tax on Fees	-628.60		
	> Swachh Bharat Cess	-22.45		
	> Krishi Kalyan Cess	-22.45		
	Total	-594,701.17		

Remarks :

- NLDC Application Fee = ₹ 5,000.00 / (No of Successful Portfolios - 1,076).

- Injection CTU Transmission Charges = ₹ 120.90/ MWh.

- Drawal CTU Transmission Charges = ₹ 170.40/ MWh.

- NLDC Scheduling & Operating Charges - Buy = ₹ 1.00 x (Total Traded Buy Qty in MWh)

NLDC Scheduling & Operating Charges - Sell = ₹ 1.00 x (Total Traded Sell Qty in MWh)

* Max Charges applied

- State Transmission/Distribution Charges and Scheduling and Operating Charges are as per the Rate specified in Standing Clearance.

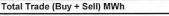




REPORT - I

Daily Trade Report

Period	Qty in MW	Rate/MWh	Amount in ₹	Period	Qty in MW	Rate/MWh	Amount in ₹
00:00 - 00:15	9.50	2,059.33	-4,890.91	12:00 - 12:15	10.00	2,300.12	-5,750.3
00:15 - 00:30	9.50	2,059.82	-4,892.07	12:15 - 12:30	10.00	2,300.03	-5,750.0
00:30 - 00:45	9.50	2,250.29	-5,344.44	12:30 - 12:45	10.00	2,299,86	-5,749.6
00:45 - 01:00	9.50	2,126.36	-5,050.11	12:45 - 13:00	10.00	2,299.57	-5,748.9
01:00 - 01:15	9.50	2,030.02	-4,821.30	13:00 - 13:15	10.00	2,300.07	-5,750.1
01:15 - 01:30	9.50	2,150.45	-5,107.32	13:15 - 13:30	10.00	2,299.85	-5,749.6
01:30 - 01:45	9.50	2,200.31	-5,225.74	13:30 - 13:45	10.00	2,299.64	-5,749.1
01:45 - 02:00	9.50	2,150.75	-5,108.03	13:45 - 14:00	10.00	2,299.61	-5,749.0
02:00 - 02:15	9.50	2,030.09	-4,821.46	14:00 - 14:15	10.00	2,299.83	-5,749.5
02:15 - 02:30	9.50	2,000.06	-4,750.14	14:15 - 14:30	10.00	2,299.83	-5,749.5
02:30 - 02:45	9.50	1,998.97	-4,747.55	14:30 - 14:45	10.00	2,300.03	-5,750.0
02:45 - 03:00	9.50	1,974.94	-4,690.48	14:45 - 15:00	10.00	2,300.11	-5,750.2
03:00 - 03:15	9.50	1,999.13	-4,747.93	15:00 - 15:15	10.00	2,300.72	-5,751.8
03:15 - 03:30	9.50	1,974.23	-4,688.80	15:15 - 15:30	10.00	2,300.77	-5,751.9
03:30 - 03:45	9.50	1,974.09	-4,688.46	15:30 - 15:45	10.00	2,299.57	-5,748.9
03:45 - 04:00	9.50	1,961.58	-4,658.75	15:45 - 16:00	10.00	2,299.79	-5,749.4
04:00 - 04:15	9.50	1,939.90	-4,607.26	16:00 - 16:15	10.00	2,279.84	-5,699.6
04:15 - 04:30	9.50	1,961.43	-4,658.40	16:15 - 16:30	10.00	2,279.98	-5,699.9
04:30 - 04:45	9.50	1,950.45	-4.632.32	16:30 - 16:45	10.00	2,279.55	-5,698.8
04:45 - 05:00	9.50	1,925.90	-4,574.01	16:45 - 17:00	10.00	2,279.40	-5,698.5
05:00 - 05:15	9.50	2,299.01	-5,460.15	17:00 - 17:15	10.00	2,250.99	-5.627.4
05:15 - 05:30	9.50	2,299.40	-5,461.08	17:15 - 17:30	10.00	2,279.02	-5,697.5
05:30 - 05:45	9.50	2,059.86	-4,892.17	17:30 - 17:45	10.00	2,299.47	-5,748.6
05:45 - 06:00	9.50	2,149.72	-5,105.59	17:45 - 18:00	10.00	2,200.47	-5,751.6
06:00 - 06:15	9.50	2,000.87	-4,752.07	18:00 - 18:15	10.00	2,500.35	-6,250.8
06:15 - 06:30	9.50	2,029.19	-4,819.33	18:15 - 18:30	10.00	2,639.02	-6,597.5
06:30 - 06:45	9.50			18:30 - 18:45	10.00	2,689.16	-6,722.9
	9.50	2,189.49	-5,200.04	18:45 - 19:00	10.00	2,872.55	-7,181.3
06:45 - 07:00		2,349.07	-5,579.04 -5,897.53		10.00	3,580.73	-8,951.8
07:00 - 07:15	10.00	2,359.01		19:00 - 19:15	10.00	3,580.95	-8,952.3
07:15 - 07:30	10.00	2,359.26	-5,898.15	19:15 - 19:30	10.00		
07:30 - 07:45	10.00	2,359.20	-5,898.00	19:30 - 19:45		3,580.44	-8,951.1 -8,755.0
07:45 - 08:00	10.00	2,349.04	-5,872.60	19:45 - 20:00	10.00	3,502.00	
08:00 - 08:15	10.00	2,300.21	-5,750.53	20:00 - 20:15	7.00	3,510.13	-6,142.7
08:15 - 08:30	10.00	2,299.99	-5,749.98	20:15 - 20:30	7.00	3,349.57	-5,861.7
08:30 - 08:45	10.00	2,300.58	-5,751.45	20:30 - 20:45	7.00	3,250.03	-5,687.5
08:45 - 09:00	10.00	2,349.04	-5,872.60	20:45 - 21:00	7.00	3,199.38	-5,598.9
09:00 - 09:15	10.00	2,300.20	-5,750.50	21:00 - 21:15	7.00	3,200.54	-5,600.9
09:15 - 09:30	10.00	2,300.52	-5,751.30	21:15 - 21:30	7.00	3,100.79	-5,426.3
09:30 - 09:45	10.00	2,300.65	-5,751.63	21:30 - 21:45	7.00	3,050.05	-5,337.5
09:45 - 10:00	10.00	2,300.98		21:45 - 22:00	7.00	2,900.85	-5,076.4
10:00 - 10:15	10.00	2,300.97	-5,752.43	22:00 - 22:15	7.00	2,530.43	-4,428.2
10:15 - 10:30	10.00	2,319.62	-5,799.05	22:15 - 22:30	7.00	2,500.74	-4,376.3
10:30 - 10:45	10.00	2,319.81	-5,799.53	22:30 - 22:45	7.00	2,500.92	-4,376.6
10:45 - 11:00	10.00	2,319.91	-5,799.78	22:45 - 23:00	7.00	2,500.64	-4,376.1
11:00 - 11:15	10.00	2,319.86	-5,799.65	23:00 - 23:15	7.00	2,250.83	-3,938.9
11:15 - 11:30	10.00	2,329.27	-5,823.18	23:15 - 23:30	7.00	2,250.51	-3,938.3
11:30 - 11:45	10.00	2,329.29	-5,823.23	23:30 - 23:45	7.00	2,250.34	-3,938.1
11:45 - 12:00	10.00	2,329.36	-5,823.40	23:45 - 24:00	7.00	2,250.00	-3,937.5



SREWURN

Sector-V

Salt Lake City Kolkata-700 091

No. 71-283, BI

KP

10N

4

Authorised Signatory

Name

Designation : Director Market Operations

: Akhilesh Awasthy



Trading Date Entity ID Portfolio Code 28-Sep-16 N1HR0MPL0000 E1DV0MPL0572 Delivery Date Entity Name Portfolio Name : 29-Sep-16 : Mittal Processors Pvt Ltd : India_Power_Corporation_Limited_(I PCL)

REPORT - I

Funds Payin(-) / Payout(+)	-624,271.51		
Charges			
> NLDC Application Fees	-5.31		
> CTU Transmission Charges	-38,254.80		
> NLDC Scheduling & Operating Charges - Buy	-200.00*		
> NLDC Scheduling & Operating Charges - Sell	0.00		
> STU Transmission Charges	-17,960.00		
> Distribution Charges	0.0		
> Any other Charges	0.00		
> SLDC Scheduling and Operating Charges	-1,000.00		
> ALDC Scheduling and Operating Charges	0.00		
Fees	-4,490.00		
> Service Tax on Fees	-628.60		
> Swachh Bharat Cess	-22.45		
> Krishi Kalyan Cess	-22.45		
Total	-686,855.12		

Remarks :

- NLDC Application Fee = ₹ 5,000.00 / (No of Successful Portfolios - 941).

- Injection CTU Transmission Charges = ₹ 120.90/ MWh.

- Drawal CTU Transmission Charges = ₹ 170.40/ MWh.

- NLDC Scheduling & Operating Charges - Buy = ₹ 1.00 x (Total Traded Buy Qty in MWh)

NLDC Scheduling & Operating Charges - Sell = ₹ 1.00 x (Total Traded Sell Qty in MWh)

* Max Charges applied

- State Transmission/Distribution Charges and Scheduling and Operating Charges are as per the Rate specified in Standing Clearance.





REPORT - I

Daily Trade Report

Period	Qty in MW	Rate/MWh	Amount in ₹	Period	Qty in MW	Rate/MWh	Amount in ₹
00:00 - 00:15	9.50	2,749.17	-6,529.28	12:00 - 12:15	10.00	2,530.85	-6,327.1
00:15 - 00:30	9.50	2,679.84	-6,364.62	12:15 - 12:30	10.00	2,530.66	-6,326.6
00:30 - 00:45	9.50	2,789.16	-6,624.26	12:30 - 12:45	10.00	2,509.15	-6,272.8
00:45 - 01:00	9.50	2,689.69	-6,388.01	12:45 - 13:00	10.00	2,500.82	-6,252.0
01:00 - 01:15	9.50	2,639.65	-6,269.17	13:00 - 13:15	10.00	2,499.80	-6,249.5
01:15 - 01:30	9.50	2,579.20	-6,125.60	13:15 - 13:30	10.00	2,450.56	-6,126.4
01:30 - 01:45	9.50	2,529.26	-6,006.99	13:30 - 13:45	10.00	2,450.52	-6,126.3
01:45 - 02:00	9.50	2,499.15	-5,935.48	13:45 - 14:00	10.00	2,499.27	-6,248.1
02:00 - 02:15	9.50	2,170.84	-5,155.75	14:00 - 14:15	10.00	2,509,25	-6,273.1
02:15 - 02:30	9.50	2,059.90	-4,892.26	14:15 - 14:30	10.00	2,521.08	-6,302.7
02:30 - 02:45	9.50	2,059.93	-4,892.33	14:30 - 14:45	10.00	2,530.43	-6,326.0
02:45 - 03:00	9.50	2,059.86	-4,892.17	14:45 - 15:00	10.00	2,530.80	-6,327.0
03:00 - 03:15	9.50	2,059.80	-4,892.03	15:00 - 15:15	10.00	2,530.28	-6,325.7
03:15 - 03:30	9.50	2,059.64	-4,891.65	15:15 - 15:30	10.00	2,530.41	-6,326.0
03:30 - 03:45	9.50	2,059.59	-4,891.53	15:30 - 15:45	10.00	2,530.55	-6,326.3
03:45 - 04:00	9.50	2,059.57	-4,891.48	15:45 - 16:00	10.00	2,530.59	-6,326.4
04:00 - 04:15	9.50	2,059.52	-4,891.36	16:00 - 16:15	10.00	2,530.36	-6,325.9
04:15 - 04:30	9.50	2,059.73	-4,891.86	16:15 - 16:30	10.00	2,530.02	-6,325.0
04:30 - 04:45	9.50	2.059.92	-4,892.31	16:30 - 16:45	10.00	2,500.59	-6,251.4
04:45 - 05:00	9.50	2,200.39	-5,225.93	16:45 - 17:00	10.00	2,500.54	-6,251.3
05:00 - 05:15	9.50	2,575.62	-6,117.10	17:00 - 17:15	10.00	2,609.26	-6,523.1
05:15 - 05:30	9,50	2,602.38	-6,180.65	17:15 - 17:30	10.00	2,620.26	
05:30 - 05:45	9.50	2,639.08	-6,267.82	17:30 - 17:45	10.00	2,749.95	-6,550.6
05:45 - 06:00	9.50	2,639.39	-6,268.55	17:45 - 18:00	10.00	2,894.79	-7,236.9
06:00 - 06:15	9.50	2,100.04	-4,987.60	18:00 - 18:15	10.00	3,702.54	-9,256.3
06:15 - 06:30	9.50	2,250.11	-5,344.01	18:15 - 18:30	10.00	3,520.66	-9,230.3
06:30 - 06:45	9.50	2,399.05	-5,697.74	18:30 - 18:45	10.00	3,650.67	
06:45 - 07:00	9.50	2,500.75	-5,939.28	18:45 - 19:00	10.00	3,525.18	-9,126.6
07:00 - 07:15	10.00	2,499.50	-6,248.75	19:00 - 19:15	10.00	4,000.74	100 Mar 1 1
07:15 - 07:30	10.00	2,500.03	-6,250.08	19:15 - 19:30	10.00	4,000.74	-10,001.8
07:30 - 07:45	10.00	2,500.09	-6,250.23	19:30 - 19:45	10.00		-10,001.7
07:45 - 08:00	10.00	2,450.18	-6,125.45	19:45 - 20:00	10.00	4,203.77	-10,509.4
08:00 - 08:15	10.00	2,299.11	-5,747.78	20:00 - 20:15	7.00	4,203.40	-10,508.5
08:15 - 08:30	10.00	2,300.31	-5,750.78	20:00 - 20:15	7.00	4,105.29	-7,184.2
08:30 - 08:45	10.00	2,399.61	-5,999.03	E. M. S. S. S. S.		4,105.67	-7,184.9
08:45 - 09:00	10.00	2,450.47	-6,126.18	20:30 - 20:45	7.00	4,106.00	-7,185.5
09:00 - 09:15	10.00	2,619.15		20:45 - 21:00	7.00	4,105.96	-7,185.4
09:15 - 09:30	10.00	2,689.23	-6,723.08	21:00 - 21:15	7.00	4,004.86	-7,008.5
09:30 - 09:45	10.00	2,819.01		21:15 - 21:30	7.00	4,004.15	-7,007.2
09:45 - 10:00	10.00	2,819.01	-7,047.53 -7,048.40	21:30 - 21:45	7.00	4,000.37	-7,000.6
					7.00	3,750.65	-6,563.6
10:00 - 10:15 10:15 - 10:30	10.00	2,750.42		22:00 - 22:15	7.00	3,750.03	-6,562.5
10:15 - 10:30			-6,900.80	22:15 - 22:30	7.00	3,349.67	-5,861.9
	10.00	3,101.27		22:30 - 22:45	7.00	3,203.69	-5,606.4
10:45 - 11:00	10.00	3,101.54		22:45 - 23:00	7.00	2,899.65	-5,074.3
11:00 - 11:15	10.00	3,059.92		23:00 - 23:15	7.00	3,149.94	-5,512.4
11:15 - 11:30	10.00	3,169.23		23:15 - 23:30	7.00	3,199.18	-5,598.5
11:30 - 11:45	10.00	3,199.34		23:30 - 23:45	7.00	3,199.79	-5,599.6
11:45 - 12:00	10.00	3,059.60	-7,649.00	23:45 - 24:00	7.00	3,199.01	-5,598.2

Authorised Signatory

Name

Designation

: Akhilesh Awasthy

on : Director Market Operations





Trading Date Entity ID Portfolio Code 29-Sep-16 N1HR0MPL0000 E1DV0MPL0572 Delivery Date Entity Name Portfolio Name 2 30-Sep-16 Mittal Processors Pvt Ltd India_Power_Corporation_Limited_(I PCL)

REPORT - I

•	Funds Payin(-) / Payout(+)	-502,252.21
•	Charges	
	> NLDC Application Fees	-5.52
	> CTU Transmission Charges	-33,483.60
	> NLDC Scheduling & Operating Charges - Buy	-196.50
	> NLDC Scheduling & Operating Charges - Sell	0.00
	> STU Transmission Charges	-15,720.00
	> Distribution Charges	0.00
	> Any other Charges	0.00
	> SLDC Scheduling and Operating Charges	-1,000.00
	> ALDC Scheduling and Operating Charges	0.00
•	Fees	-3,930.00
	> Service Tax on Fees	-550.20
	> Swachh Bharat Cess	-19.65
	> Krishi Kalyan Cess	-19.65
	Total	-557,177.33

Remarks :

- NLDC Application Fee = ₹ 5,000.00 / (No of Successful Portfolios - 906).

- Injection CTU Transmission Charges = ₹ 120.90/ MWh.

- Drawal CTU Transmission Charges = ₹ 170.40/ MWh.

- NLDC Scheduling & Operating Charges - Buy = ₹ 1.00 x (Total Traded Buy Qty in MWh)

NLDC Scheduling & Operating Charges - Sell = ₹ 1.00 x (Total Traded Sell Qty in MWh)

- State Transmission/Distribution Charges and Scheduling and Operating Charges are as per the Rate specified in Standing Clearance.





REPORT - I

Daily Trade Report

Period	Qty in MW	Rate/MWh	Amount in ₹	Period	Qty in MW	Rate/MWh	Amount in ₹
00:00 - 00:15	9.50	2,499.24	-5,935.70	12:00 - 12:15	10.00	2,379.01	-5,947.5
00:15 - 00:30	9.50	2,499.79	-5,937.00	12:15 - 12:30	10.00	2,299.75	-5,749.3
00:30 - 00:45	9.50	2,389.12	-5,674.16	12:30 - 12:45	10.00	2,299.15	-5,747.8
00:45 - 01:00	9.50	2,379.70	-5,651.79	12:45 - 13:00	10.00	2,269.94	-5,674.8
01:00 - 01:15	9.50	2,379.20	-5,650.60	13:00 - 13:15	10.00	2,269.70	-5,674.2
01:15 - 01:30	9.50	2,359,31	-5,603.36	13:15 - 13:30	10 00	2,269.50	-5,673.7
01:30 - 01:45	9.50	2,359.15	-5,602.98	13:30 - 13:45	10.00	2,269.56	-5,673.9
01:45 - 02:00	9.50	2,339.41	-5,556.10	13:45 - 14:00	10.00	2,269.67	-5,674.1
02:00 - 02:15	9.50	2,319.61	-5,509.07	14:00 - 14:15	10.00	2,269.97	-5,674.9
02:15 - 02:30	9.50	2,319.17	-5,508.03	14:15 - 14:30	10.00	2,299.53	-5,748.8
02:30 - 02:45	9.50	2,299.47	-5,461.24	14:30 - 14:45	10.00	2,360.92	-5,902.3
02:45 - 03:00	9.50	2,299.47	-5,461.24	14:45 - 15:00	10.00	2,379.15	-5,947.8
03:00 - 03:15	9.50	2,289.59	-5,437.78	15:00 - 15:15	10.00	2,379.96	-5,949.9
03:15 - 03:30	9.50	2,289.03	-5,436.45	15:15 - 15:30	10.00	2,389.03	-5,972.5
03:30 - 03:45	9.50	2,280.15	-5,415,36	15:30 - 15:45	10,00	2,389.09	-5,972.7
03:45 - 04:00	9.50	2,287.23	-5,432.17	15:45 - 16:00	10.00	2,389.08	-5,972.7
04:00 - 04:15	9.50	2,289.57	-5,437.73	16:00 - 16:15	10.00	2,379.73	-5,949.3
04:15 - 04:30	9.50	2,289.94	-5,438.61	16:15 - 16:30	10.00	2,379.44	-5,948.6
04:30 - 04:45	9.50	2,309.46	-5,484.97	16:30 - 16:45	10.00	2,379.59	-5,948.9
04:45 - 05:00	9.50	2,309.77	-5,485.70	16:45 - 17:00	10.00	2,379.72	-5,949.3
05:00 - 05:15	9.50	2,309.66	-5,485.44	17:00 - 17:15	10.00	2,379.00	-5,947.5
05:15 - 05:30	9.50	2,309.62	-5,485.35	17:15 - 17:30	10.00	2,379.39	-5,948.4
05:30 - 05:45	9.50	2,309.91	-5,486.04	17:30 - 17:45	10.00	2,379.39	-5,948.4
05:45 - 06:00	9.50	2,309.42	-5,484.87	17:45 - 18:00	10.00	2,529.97	-6,324.9
06:00 - 06:15	9.50	2,309.98	-5,486.20	18:00 - 18:15	10.00	3,250.08	-8,125.2
06:15 - 06:30	9.50	2,309.91	-5,486.04	18:15 - 18:30	10.00	2,749.43	-6,873.5
06:30 - 06:45	9.50	2,329.62	-5,532.85	18:30 - 18:45	10.00	4,200.31	
06:45 - 07:00	9.50	2,399.06	-5.697.77	18:45 - 19:00	10.00	4,525.58	-10,500.7
07:00 - 07:15	10.00	2,500.97	-6,252.43	19:00 - 19:15	10.00	4,850.53	-11,313.9 -12,126.3
07:15 - 07:30	10.00	2,529.61	-6,324.03	19:15 - 19:30	10.00	4,850.56	
07:30 - 07:45	10.00	2,499.26	-6,248.15	19:30 - 19:45	10.00		-12,126.4
07:45 - 08:00	10.00	2,349.14	-5,872.85	19:45 - 20:00	10.00	4,850.54 4,850.58	-12,126.3
08:00 - 08:15	10.00	2,349.16	-5,872.90	20:00 - 20:15	0.00		-12,126.4
08:15 - 08:30	10.00	2,329.11	-5,822.78	20:15 - 20:30	0.00	4,850.44	
08:30 - 08:45	10.00	2,309.25	-5,773.13	20:30 - 20:45	0.00	4,850.62	0.0
08:45 - 09:00	10.00	2,300.94	-5,752.35	Contra Contra Antei	0.00	4,850.46	0.0
09:00 - 09:15	10.00	2,309.80	-5,774.50	20:45 - 21:00	11 1 1 1 1 1 1 1 1 1 1 1 1 1 1 1 1 1 1	4,850.48	0.0
09:15 - 09:30	10.00	2,309.80	-5,775.00	21:00 - 21:15 21:15 - 21:30	0.00	4,850.22	0.0
09:30 - 09:45	10.00	2,329.36	-5,823.40	21:15 - 21:30	0.00	4,850.07	0.0
09:45 - 10:00	10.00	2,329.30		21:30 - 21:45	202.00	4,630.01	0.0
10:00 - 10:15	10.00	2,329.90		10.2.9 2.9 1.00	0.00	4,511.67	0.0
10:15 - 10:30	10.00			22:00 - 22:15	0.00	3,905.42	0.0
10:15 - 10:30	and the second se	2,490.21	-6,225.53	22:15 - 22:30	0.00	3,500.95	0.0
	10.00	2,499.22		22:30 - 22:45	0.00	3,349.37	0.0
10:45 - 11:00	10.00	2,499.67		22:45 - 23:00	0.00	3,300.94	0.0
11:00 - 11:15	10.00	2,500.28		23:00 - 23:15	0.00	3,600.59	0.0
11:15 - 11:30	10.00	2,500.79		23:15 - 23:30	0.00	3,483.18	0.0
11:30 - 11:45	10.00	2,510.42		23:30 - 23:45	0.00	3,199.71	0.0
11:45 - 12:00	10.00	2,500.89	-6,252.23	23:45 - 24:00	0.00	3,199.36	0.0

Authorised Signatory

Name

: Director Market Operations

Designation

: Akhilesh Awasthy

Sector-V Salt Lake City Kolkata-700 091 plot No.

X1-223 B

KI

FIONI

CORPORATIO

П



Trading Date Entity ID Portfolio Code : 30-Sep-16 : N1HR0MPL0000 : E1WB0MPL0428 Delivery Date : 1-Oct-16

- : Mittal Processors Pvt Ltd : India_Power_Corporation_Ltd_(Form erly_DPSC_Ltd)

	Funds Payin(-) / Payout(+)	-2,737,262.69		
•	Charges			
	> NLDC Application Fees	-6.35		
	> CTU Transmission Charges	-191,198.00		
	> NLDC Scheduling & Operating Charges - Buy	-200.00*		
	> NLDC Scheduling & Operating Charges - Sell	0.00		
	> STU Transmission Charges	-78,400.00		
	> Distribution Charges	0.0		
	> Any other Charges	0.00		
	> SLDC Scheduling and Operating Charges	-1,000.00		
	> ALDC Scheduling and Operating Charges	0.00		
•	Fees	-19,600.00		
	> Service Tax on Fees	-2,744.00		
	> Swachh Bharat Cess	-98.00		
	> Krishi Kalyan Cess	-98.00		
	Total	-3,030,607.04		

Remarks :

- NLDC Application Fee = ₹ 5,000.00 / (No of Successful Portfolios - 788).

- Injection CTU Transmission Charges = ₹ 269.40/ MWh.

- Drawal CTU Transmission Charges = ₹ 195.10/ MWh.

- NLDC Scheduling & Operating Charges - Buy = ₹ 1.00 x (Total Traded Buy Qty in MWh)

NLDC Scheduling & Operating Charges - Sell = ₹ 1.00 x (Total Traded Sell Qty in MWh)

* Max Charges applied

- State Transmission/Distribution Charges and Scheduling and Operating Charges are as per the Rate specified in Standing Clearance.

- Trade details displayed on the next page Annexure A.



REPORT-I



REPORT - I

DAILY OBLIGATION SUMMARY REPORT

Daily Trade Report

Period	Qty in MW	Rate/MWh	Amount in ₹	Period	Qty in MW	Rate/MWh	Amount in ₹
00:00 - 00:15	42.00	2,999.03	-31,489.82	12:00 - 12:15	38.00	2,650.44	-25,179.1
00:15 - 00:30	42.00	2,896.65	-30,414.83	12:15 - 12:30	38.00	2,665.17	-25,319.1
00:30 - 00:45	42.00	2,750.94	-28,884.87	12:30 - 12:45	38.00	2,529.21	-24,027.5
00:45 - 01:00	42.00	2,599.07	-27,290.24	.12:45 - 13:00	38.00	2,501.00	-23,759.5
01:00 - 01:15	42.00	2,579.97	-27,089.69	13:00 - 13:15	38.00	2,529.19	-24,027.3
01:15 - 01:30	42.00	2,579.50	-27,084.75	13:15 - 13:30	38.00	2,529.14	-24,026.8
01:30 - 01:45	42.00	2,600.43	-27,304.52	13:30 - 13:45	38.00	2,529.46	-24,029.8
01:45 - 02:00	42.00	2,530.51	-26,570.36	13:45 - 14:00	38.00	2,529.99	-24,034.9
02:00 - 02:15	42.00	2,629.47	-27,609.44	14:00 - 14:15	42.00	2,459.90	-25,828.9
02:15 - 02:30	42.00	2,530.87	-26,574.14	14:15 - 14:30	42.00	2,469.58	-25,930.5
02:30 - 02:45	42.00	2,529.02	-26,554.71	14:30 - 14:45	42.00	2,529.01	-26,554.6
02:45 - 03:00	42.00	2,500.34	-26,253.57	14:45 - 15:00	42.00	2,529.41	-26,558.8
03:00 - 03:15	42.00	2,451.97	-25,745.69	15:00 - 15:15	42.00	2,500.42	-26,254.4
03:15 - 03:30	42.00	2,400.69	-25,207.25	15:15 - 15:30	42.00	2,500.34	-26,253.5
03:30 - 03:45	42.00	2,349.32	-24,667.86	15:30 - 15:45	42.00	2,529.02	-26,554.7
03:45 - 04:00	42.00	2,349.17	-24,666.29	15:45 - 16:00	42.00	2,500.42	
04:00 - 04:15	42.00	2,349.03	-24,664.82	16:00 - 16:15	42.00	2,529.15	-26,254.4
04:15 - 04:30	42.00	2,349.01	-24,664.61	16:15 - 16:30	42.00	2,529.88	
04:30 - 04:45	42.00	2,399.14	-25,190.97	16:30 - 16:45	42.00	2,529.88	-26,563.7
04:45 - 05:00	42.00	2,529.03	-26,554.82	16:45 - 17:00	42.00		-26,573.5
05:00 - 05:15	42.00	2,529.88	-26,563.74			2,529.91	-26,564.0
05:15 - 05:30	42.00	2,551.54		17:00 - 17:15	42.00	2,419.52	-25,404.9
05:30 - 05:45	42.00		-26,791.17	17:15 - 17:30	42.00	2,439.54	-25,615.1
05:45 - 06:00	42.00	2,619.33	-27,502.97	17:30 - 17:45	42.00	2,665.30	-27,985.6
	and the second se	2,629.04	-27,604.92	17:45 - 18:00	42.00	2,749.95	-28,874.4
06:00 - 06:15	42.00	2,500.06	-26,250.63	18:00 - 18:15	42.00	2,839.80	-29,817.9
06:15 - 06:30	42.00	2,500.01	-26,250.11	18:15 - 18:30	42.00	2,769.59	-29,080.7
06:30 - 06:45	42.00	2,489.77	-26,142.59	18:30 - 18:45	42.00	3,119.89	-32,758.8
06:45 - 07:00	42.00	2,490.15	-26,146.58	18:45 - 19:00	42.00	3,499.01	-36,739.6
07:00 - 07:15	38.00	2,519.04	-23,930.88	19:00 - 19:15	42.00	3,200.73	-33,607.6
07:15 - 07:30	38.00	2,519.14	-23,931.83	19:15 - 19:30	42.00	3,119.98	-32,759.7
07:30 - 07:45	38.00	2,500.86	-23,758.17	19:30 - 19:45	42.00	4,001.99	-42,020.9
07:45 - 08:00	38.00	2,500.12	-23,751.14	19:45 - 20:00	42.00	4,002.08	-42,021.8
08:00 - 08:15	38.00	2,500.37	-23,753.52	20:00 - 20:15	42.00	4,002.89	-42,030.3
08:15 - 08:30	38.00	2,489.84	-23,653.48	20:15 - 20:30	42.00	4,003.33	-42,034.9
08:30 - 08:45	38.00	2,500.06	-23,750.57	20:30 - 20:45	42.00	4,003.58	-42,037.5
08:45 - 09:00	38.00	2,519.44		20:45 - 21:00	42.00	4,003.73	-42,039.1
09:00 - 09:15	38.00	2,500.08		21:00 - 21:15	42.00	4,003.21	-42,033.7
09:15 - 09:30	38.00	2,529.91	-24,034.15	21:15 - 21:30	42.00	4,003.29	-42,034.5
09:30 - 09:45	38.00	2,559.74	-24,317.53	21:30 - 21:45	42.00	4,002.99	-42,031.4
09:45 - 10:00	38.00	2,689.69	-25,552.06	21:45 - 22:00	42.00	4,002.91	-42,030.5
10:00 - 10:15	38.00	2,529.58	-24,031.01	22:00 - 22:15	42.00	4,000.13	-42,001.3
10:15 - 10:30	38.00	2,602.07	-24,719.67	22:15 - 22:30	42.00	3,700.75	-38,857.8
10:30 - 10:45	38.00	2,665.17	-25,319.12	22:30 - 22:45	42.00	3,149.50	-33,069.7
10:45 - 11:00	38.00	2,530.00	-24,035.00	22:45 - 23:00	42.00	3,100.94	-32,559.8
11:00 - 11:15	38.00	2,665.99	-25,326.91	23:00 - 23:15	42.00	2,700.24	-28,352.5
11:15 - 11:30	38.00	2,749.35	-26,118.83	23:15 - 23:30	42.00	2,700.90	-28,359.4
11:30 - 11:45	38.00	2,942.41	-27,952.90	23:30 - 23:45	42.00	2,839.60	-29,815.8
11:45 - 12:00	38.00	3,001.00	-28,509.50	23:45 - 24:00	42.00	2,720.68	-28,567.1
			(Buy + Sell) MWh		980.0000	1. 10 TO 1 TO 1	-2,737,262.6



Authorised Signatory

Name Designation : Akhilesh Awasthy : Director Market Operations



Trading Date Entity ID Portfolio Code 30-Sep-16 N1HR0MPL0000 E1DV0MPL0572 Delivery Date Entity Name Portfolio Name : 1-Oct-16

- : Mittal Processors Pvt Ltd India_Power_Corporation_Limited_(I
- PCL)

•	Funds Payin(-) / Payout(+)	-617,380.13
•	Charges	
	> NLDC Application Fees	-6.35
	> CTU Transmission Charges	-38,254.80
	> NLDC Scheduling & Operating Charges - Buy	-200.00*
	> NLDC Scheduling & Operating Charges - Sell	0.00
	> STU Transmission Charges	-17,960.00
	> Distribution Charges	0.00
	> Any other Charges	0.00
	> SLDC Scheduling and Operating Charges	-1,000.00
	> ALDC Scheduling and Operating Charges	0.00
•	Fees	-4,490.00
	> Service Tax on Fees	-628.60
	> Swachh Bharat Cess	-22.45
	> Krishi Kalyan Cess	-22.45
	Total	-679,964.78

Remarks :

- NLDC Application Fee = ₹ 5,000.00 / (No of Successful Portfolios - 788).

- Injection CTU Transmission Charges = ₹ 120.90/ MWh.

- Drawal CTU Transmission Charges = ₹ 170.40/ MWh.

- NLDC Scheduling & Operating Charges - Buy = ₹ 1.00 x (Total Traded Buy Qty in MWh)

NLDC Scheduling & Operating Charges - Sell = ₹ 1.00 x (Total Traded Sell Qty in MWh)

* Max Charges applied

- State Transmission/Distribution Charges and Scheduling and Operating Charges are as per the Rate specified in Standing Clearance.





REPORT - I

DAILY OBLIGATION SUMMARY REPORT

Daily Trade Report

Period	Qty in MW	Rate/MWh	Amount in ₹	Period	Qty in MW	Rate/MWh	Amount in ₹
00:00 - 00:15	9.50	2,999.03	-7,122.70	12:00 - 12:15	10.00	2,650.44	-6,626.1
00:15 - 00:30	9.50	2,896.65	-6,879.54	12:15 - 12:30	10.00	2,665.17	-6,662.9
00:30 - 00:45	9.50	2,750.94	-6,533.48	12:30 - 12:45	10.00	2,529.21	-6,323.0
00:45 - 01:00	9.50	2,599.07	-6,172.79	12:45 - 13:00	10.00	2,501.00	-6,252.5
01:00 - 01:15	9.50	2,579.97	-6,127.43	13:00 - 13:15	10.00	2,529.19	-6,322.9
01:15 - 01:30	9.50	2,579.50	-6,126.31	13:15 - 13:30	10.00	2,529.14	-6,322.8
01:30 - 01:45	9.50	2,600.43	-6,176.02	13:30 - 13:45	10.00	2,529.46	-6,323.6
01:45 - 02:00	9.50	2,530.51	-6,009.96	13:45 - 14:00	10.00	2,529.99	-6,324.9
02:00 - 02:15	9.50	2,629.47	-6,244.99	14:00 - 14:15	10.00	2,459.90	-6,149.7
02:15 - 02:30	9.50	2,530.87	-6,010.82	14:15 - 14:30	10.00	2,469.58	-6.173.9
02:30 - 02:45	9.50	2,529.02	-6,006.42	14:30 - 14:45	10.00	2,529.01	-6,322.5
02:45 - 03:00	9.50	2,500.34	-5,938.31	14:45 - 15:00	10.00	2,529.41	-6,323.5
03:00 - 03:15	9.50	2,451.97	-5,823.43	15:00 - 15:15	10.00	2,500.42	-6,251.0
03:15 - 03:30	9.50	2,400.69	-5,701.64	15:15 - 15:30	10.00	2,500.34	-6,250.8
03:30 - 03:45	9.50	2,349.32	-5,579.64	15:30 - 15:45	10.00	2,529.02	-6,322.5
03:45 - 04:00	9.50	2,349.17	-5,579.28	15:45 - 16:00	10.00	2,500.42	-6,251.0
04:00 - 04:15	9.50	2,349.03	-5,578.95	16:00 - 16:15	10.00	2,529.15	-6,322.8
04:15 - 04:30	9.50	2,349.01	-5,578.90	16:15 - 16:30	10.00	2,529.88	-6,324.7
04:30 - 04:45	9.50	2,399.14	-5,697.96	16:30 - 16:45	10.00	2,530.81	-6,327.0
04:45 - 05:00	9.50	2,529,03	-6,006.45	16:45 - 17:00	10.00	2,529.91	-6,324.7
05:00 - 05:15	9.50	2,529.88	-6,008.47	17:00 - 17:15	10.00	2,419.52	-6,048.8
05:15 - 05:30	9.50	2,551.54	-6,059.91	17:15 - 17:30	10.00	2,439.54	-6,098.8
05:30 - 05:45	9.50	2,619.33	-6,220.91	17:30 - 17:45	10.00	2,435.34	
05:45 - 06:00	9.50	2,629.04	-6,243.97	17:45 - 18:00	10.00	2,005.30	-6,663.2
06:00 - 06:15	9.50	2,500.06	-5.937.64	18:00 - 18:15	10.00	2,839.80	-7,099.5
06:15 - 06:30	9.50	2,500.00	-5,937.52	18:15 - 18:30	10.00	2,839.80	
06:30 - 06:45	9.50	2,489.77	-5,913.20	18:30 - 18:45	10.00	3,119.89	-6,923.9
06:45 - 07:00	9.50	2,490.15	-5,914.11	18:45 - 19:00	10.00	3,499.01	-7,799.7
07:00 - 07:15	10.00	2,519.04	-6,297.60	19:00 - 19:15	10.00	3,499.01	-8,747.5
07:15 - 07:30	10.00	2,519.04	-6,297.85	19:15 - 19:30			-8,001.8
07:30 - 07:45	10.00	2,519.14	-6,252.15	19:30 - 19:45	10.00	3,119.98	-7,799.9
07:45 - 08:00	10.00	2,500.00	-6,250.30		Contraction of the States	4,001.99	-10,004.9
08:00 - 08:15	10.00	2,500.12	-6,250.93	19:45 - 20:00 20:00 - 20:15	10.00	4,002.08	-10,005.2
08:15 - 08:30	10.00	2,489.84	-6,224.60		Martin .	4,002.89	-7,005.0
08:30 - 08:45	10.00	2,409.04	-6,250.15	20:15 - 20:30	7.00	4,003.33	-7,005.8
08:45 - 09:00	10.00	2,519.44		20:30 - 20:45	7.00	4,003.58	-7,006.2
09:00 - 09:15	10.00	2,519.44	-6,298.60	20:45 - 21:00	7.00	4,003.73	-7,006.53
09:15 - 09:30	10.00	2,529.91	-6,250.20 -6,324.78	21:00 - 21:15 21:15 - 21:30	7.00	4,003.21	-7,005.62
09:30 - 09:45	10.00	2,529.91				4,003.29	-7,005.70
09:45 - 10:00	10.00		-6,399.35	21:30 - 21:45	7.00	4,002.99	-7,005.23
and the state of the second second	and the second particular	2,689.69		21:45 - 22:00	7.00	4,002.91	-7,005.09
10:00 - 10:15	10.00	2,529.58		22:00 - 22:15	7.00	4,000.13	-7,000.23
10:15 - 10:30	10.00	2,602.07		22:15 - 22:30	7.00	3,700.75	-6,476.3
10:30 - 10:45	10.00	2,665.17	-6,662.93	22:30 - 22:45	7.00	3,149.50	-5,511.6
10:45 - 11:00	10.00	2,530.00	-6,325.00	22:45 - 23:00	7.00	3,100.94	-5,426.6
11:00 - 11:15	10.00	2,665.99	-6,664.98	23:00 - 23:15	7.00	2,700.24	-4,725.4
11:15 - 11:30	10.00	2,749.35	-6,873.38	23:15 - 23:30	7.00	2,700.90	-4,726.5
11:30 - 11:45	10.00	2,942.41	-7,356.03	23:30 - 23:45	7.00	2,839.60	-4,969.30
11:45 - 12:00	10.00	3,001.00	-7,502.50	23:45 - 24:00	7.00	2,720.68	-4,761.19



Authorised Signatory

Name

: Akhilesh Awasthy

Designation : Director Market Operations



Trading Date Entity ID Portfolio Code : 1-Oct-16 : N1HR0MPL0000 : E1DV0MPL0572 Delivery Date Entity Name Portfolio Name : 2-Oct-16

- Mittal Processors Pvt Ltd
- : India_Power_Corporation_Limited_(I PCL)

REPORT-I

•	Funds Payin(-) / Payout(+)	-538,190.87
•	Charges	
	> NLDC Application Fees	-6.03
	> CTU Transmission Charges	-38,254.80
	> NLDC Scheduling & Operating Charges - Buy	-200.00*
	> NLDC Scheduling & Operating Charges - Sell	0.00
	> STU Transmission Charges	-17,960.00
	> Distribution Charges	0.00
_	> Any other Charges	0.00
	> SLDC Scheduling and Operating Charges	-1,000.00
	> ALDC Scheduling and Operating Charges	0.00
•	Fees	-4,490.00
	> Service Tax on Fees	-628.60
- 11	> Swachh Bharat Cess	-22.45
	> Krishi Kalyan Cess	-22.45
	Total	-600,775.20

Remarks :

- NLDC Application Fee = ₹ 5,000.00 / (No of Successful Portfolios - 829).

- Injection CTU Transmission Charges = ₹ 120.90/ MWh.

- Drawal CTU Transmission Charges = ₹ 170.40/ MWh.

- NLDC Scheduling & Operating Charges - Buy = ₹ 1.00 x (Total Traded Buy Qty in MWh)

NLDC Scheduling & Operating Charges - Sell = ₹ 1.00 x (Total Traded Sell Qty in MWh)

* Max Charges applied

- State Transmission/Distribution Charges and Scheduling and Operating Charges are as per the Rate specified in Standing Clearance.





REPORT-I

DAILY OBLIGATION SUMMARY REPORT

Daily Trade Report

Period	Qty in MW	Rate/MWh	Amount in ₹	Period	Qty in MW	Rate/MWh	Amount in ₹
00:00 - 00:15	9.50	3,000.28	-7,125.67	12:00 - 12:15	10.00	2,069.37	-5,173.4
00:15 - 00:30	9.50	2,900.41	-6,888.47	12:15 - 12:30	10.00	2,069.69	-5,174.2
00:30 - 00:45	9.50	2,749.48	-6,530.02	12:30 - 12:45	10.00	2,200.79	-5,501.9
00:45 - 01:00	9.50	2,749.33	-6,529.66	12:45 - 13:00	10.00	2,250.99	-5,627.4
01:00 - 01:15	9.50	2,689.16	-6,386.76	13:00 - 13:15	10.00	2,299.46	-5,748.6
01:15 - 01:30	9.50	2,689.81	-6,388.30	13:15 - 13:30	10.00	2,299.34	-5,748.3
01:30 - 01:45	9.50	2,700.76	-6,414.31	13:30 - 13:45	10.00	2,299.29	-5,748.2
01:45 - 02:00	9.50	2,600.77	-6,176.83	13:45 - 14:00	10.00	2,299.10	-5,747.7
02:00 - 02:15	9.50	2,600.38	-6,175.90	14:00 - 14:15	10.00	2,286.65	-5,716.6
02:15 - 02:30	9.50	2,600.08	-6,175.19	14:15 - 14:30	10.00	2,150.30	-5,375.7
02:30 - 02:45	9.50	2,600.29	-6,175.69	14:30 - 14:45	10.00	2,200.11	-5,500.2
02:45 - 03:00	9.50	2,600.24	-6,175.57	14:45 - 15:00	10.00	2,200.90	-5,502.2
03:00 - 03:15	9.50	2,600.23	-6,175.55	15:00 - 15:15	10.00	1,974.23	-4,935.5
03:15 - 03:30	9.50	2,529.91	-6,008.54	15:15 - 15:30	10.00	1,974.16	-4,935.4
03:30 - 03:45	9,50	2,529.84	-6,008.37	15:30 - 15:45	10.00	1,889.99	-4,724.9
03:45 - 04:00	9.50	2,539.92	-6,032.31	15:45 - 16:00	10.00	1,889.95	-4,724.8
04:00 - 04:15	9.50	2,579.08	-6,125.32	16:00 - 16:15	10.00	2,100.99	-5,252.4
04:15 - 04:30	9.50	2,599.06	-6,172.77	16:15 - 16:30	10.00	2,250.91	-5,627.2
04:30 - 04:45	9.50	2,579.20	-6,125.60	16:30 - 16:45	10.00	2,286.71	-5,716.7
04:45 - 05:00	9.50	2,549.79	-6,055.75	16:45 - 17:00	10.00	2,289.11	-5,722.7
05:00 - 05:15	9.50	2,529.71	-6,008.06	17:00 - 17:15	10.00	1,889.37	-4,723.4
05:15 - 05:30	9.50	2,550.00	-6,056.25	17:15 - 17:30	10.00	1,889.43	-4,723.5
05:30 - 05:45	9.50	2,600.27	-6,175.64	17:30 - 17:45	10.00	1,889.65	-4,724.1
05:45 - 06:00	9.50	2,788.02	-6,621.55	17:45 - 18:00	10.00	1,974.54	-4,936.3
06:00 - 06:15	9.50	2,500.01	-5,937.52	18:00 - 18:15	10.00	2,097.48	-5,243.7
06:15 - 06:30	9.50	2,529.03	-6,006.45	18:15 - 18:30	10.00	1,889.79	-4,724.4
06:30 - 06:45	9.50	2,500.72	-5,939.21	18:30 - 18:45	10.00	1,889.27	-4,723.1
06:45 - 07:00	9.50	2,529.21	-6,006.87	18:45 - 19:00	10.00	1,840.51	-4,601.2
07:00 - 07:15	10.00	2,409.33	-6,023.33	19:00 - 19:15	10.00	2,549.35	-6,373.3
07:15 - 07:30	10.00	2,409.14	-6,022.85	19:15 - 19:30	10.00	2,599.22	-6,498.0
07:30 - 07:45	10.00	2,379.45	-5,948.63	19:30 - 19:45	10.00	2,665.22	-6,663.0
07:45 - 08:00	10.00	2,379.07	-5,947.68	19:45 - 20:00	10.00	2,699.52	-6,748.8
08:00 - 08:15	10.00	2,399.76	-5,999.40	20:00 - 20:15	7.00	3,199.30	-5,598.7
08:15 - 08:30	10.00	2,399.00	-5,997.50	20:15 - 20:30	7.00	3,299.84	-5,774.7
08:30 - 08:45	10.00	2,379.60	-5,949.00	20:30 - 20:45	7.00	3,349.23	-5,861.1
08:45 - 09:00	10.00	2,379.14	-5,947.85	20:45 - 21:00	7.00	3,349.13	-5,860.9
09:00 - 09:15	10.00	2,250.92	-5,627.30	21:00 - 21:15	7.00	3,349.21	-5,861.1
09:15 - 09:30	10.00	2,300.72	-5,751.80	21:15 - 21:30	7.00	3,249.91	-5,687.3
09:30 - 09:45	10.00	2,090.29	-5,225.73	21:30 - 21:45	7.00	3,100.81	-5,426.4
09:45 - 10:00	10.00	1,950.63	-4,876.58	21:45 - 22:00	7.00	3,099.86	
10:00 - 10:15	10.00	1,889.61		21:45 - 22:00	7.00	2,665.41	-5,424.7
10:15 - 10:30	10.00	1,889.82		22:00 - 22:15	7.00	2,665.41	-4,664.4 -4,549.2
10:30 - 10:45	10.00	1,889.74	-4,724.35	22:15 - 22:30		100 A 100	
10:45 - 11:00	10.00	1,889.84	-4,724.60		7.00	2,599.73 2,569.54	-4,549.5
11:00 - 11:15	10.00			22:45 - 23:00	7.00		-4,496.7
11:15 - 11:30	10.00	2,069.35	-5,173.38	23:00 - 23:15	7.00	2,539.70	-4,444.4
11:30 - 11:45		2,069.64		23:15 - 23:30	7.00	2,569.52	-4,496.6
11:45 - 12:00	10.00		-5,174.35	23:30 - 23:45	7.00	2,599.57	-4,549.2
11.45 - 12:00	10.00	2,090.20	-5,225.50 (Buy + Sell) MWh	23:45 - 24:00	7.00	2,569.31	-4,496.2



Authorised Signatory

Name : Akhilesh Awasthy

Designation : Director Market Operations



Trading Date Entity ID Portfolio Code 2-Oct-16
 N1HR0MPL0000
 E1DV0MPL0572

Delivery Date Entity Name Portfolio Name : 3-Oct-16

: Mittal Processors Pvt Ltd

REPORT - I

: India_Power_Corporation_Limited_(I PCL)

•	Funds Payin(-) / Payout(+)	-552,690.10
	Charges	
	> NLDC Application Fees	-5.26
	> CTU Transmission Charges	-38,254.80
	> NLDC Scheduling & Operating Charges - Buy	-200.00*
	> NLDC Scheduling & Operating Charges - Sell	0.00
	> STU Transmission Charges	-17,960.00
	> Distribution Charges	0.00
	> Any other Charges	0.00
	> SLDC Scheduling and Operating Charges	-1,000.00
	> ALDC Scheduling and Operating Charges	0.00
8	Fees	-4,490.00
	> Service Tax on Fees	-628.60
	> Swachh Bharat Cess	-22.45
	> Krishi Kalyan Cess	-22.45
	Total	-615,273.66

Remarks :

- NLDC Application Fee = ₹ 5,000.00 / (No of Successful Portfolios - 950).

- Injection CTU Transmission Charges = ₹ 120.90/ MWh.

- Drawal CTU Transmission Charges = ₹ 170.40/ MWh.

- NLDC Scheduling & Operating Charges - Buy = ₹ 1.00 x (Total Traded Buy Qty in MWh)

NLDC Scheduling & Operating Charges - Sell = ₹ 1.00 x (Total Traded Sell Qty in MWh)

* Max Charges applied

- State Transmission/Distribution Charges and Scheduling and Operating Charges are as per the Rate specified in Standing Clearance.





REPORT - I

DAILY OBLIGATION SUMMARY REPORT

Daily Trade Report

Period	Qty in MW	Rate/MWh	Amount in ₹	Period	Qty in MW	Rate/MWh	Amount in ₹
00:00 - 00:15	9.50	2,229.39	-5,294.80	12:00 - 12:15	10.00	2,439.60	-6,099.0
00:15 - 00:30	9.50	2,209.82	-5,248.32	12:15 - 12:30	10.00	2,439.66	-6,099.
00:30 - 00:45	9.50	2,229.06	-5,294.02	12:30 - 12:45	10.00	2,439.42	-6,098.5
00:45 - 01:00	9.50	2,229.05	-5,293.99	12:45 - 13:00	10.00	2,439.48	-6,098.7
01:00 - 01:15	9.50	2,229.52	-5,295.11	13:00 - 13:15	10.00	2,439.52	-6,098.8
01:15 - 01:30	9.50	2,229.98	-5,296.20	13:15 - 13:30	10.00	2,439.32	-6,098.3
01:30 - 01:45	9.50	2,229.52	-5,295.11	13:30 - 13:45	10.00	2,439.42	-6,098.5
01:45 - 02:00	9.50	2,229.53	-5,295.13	13:45 - 14:00	10.00	2,439.30	-6,098.2
02:00 - 02:15	9.50	2,229.59	-5,295.28	14:00 - 14:15	10.00	2,399.23	-5,998.0
02:15 - 02:30	9.50	2,229.65	-5,295.42	14:15 - 14:30	10.00	2,400.02	-6,000.0
02:30 - 02:45	9.50	2,229.54	-5,295.16	14:30 - 14:45	10.00	2,400.38	-6,000.9
02:45 - 03:00	9.50	2,229.32	-5,294.64	14:45 - 15:00	10.00	2,400.89	-6,002.2
03:00 - 03:15	9.50	2,219.75	-5,271.91	15:00 - 15:15	10.00	2,439.32	-6,098.3
03:15 - 03:30	9.50	2,219.82	-5,272.07	15:15 - 15:30	10.00	2,439.26	-6,098.1
03:30 - 03:45	9.50	2,219.58	-5,271.50	15:30 - 15:45	10.00	2,439.47	-6,098.6
03:45 - 04:00	9.50	2,219.36	-5,270.98	15:45 - 16:00	10.00	2,439.80	-6,099.5
04:00 - 04:15	9.50	2,219.38	-5,271.03	16:00 - 16:15	10.00	2,400.94	-6,002.3
04:15 - 04:30	9.50	2,219.28	-5.270.79	16:15 - 16:30	10.00	2,439.59	-6,098.9
04:30 - 04:45	9.50	2,219.23	-5,270.67	16:30 - 16:45	10.00	2,439.76	-6,099.4
04:45 - 05:00	9.50	2,219.02	-5,270.17	16:45 - 17:00	10.00	2,439.91	-6,099.7
05:00 - 05:15	9.50	2,219.50	-5,271.31	17:00 - 17:15	10.00	2,439.91	-6,099.7
05:15 - 05:30	9.50	2,219.81	-5,272.05	17:15 - 17:30	10.00	2,439.30	-6,098.2
05:30 - 05:45	9.50	2,239.66	-5,319.19	17:30 - 17:45	10.00	2,400.18	-6,000.4
05:45 - 06:00	9.50	2,439.36	-5,793.48	17:45 - 18:00	10.00	2,219.47	-5,548.6
06:00 - 06:15	9.50	2,239.69	-5,319.26	18:00 - 18:15	10.00	2,479.59	-6,198.9
06:15 - 06:30	9.50	2,239.46	-5,318.72	18:15 - 18:30	10.00	2,459.78	-6,149.4
06:30 - 06:45	9.50	2,239.42	-5,318.62	18:30 - 18:45	10.00	2,459.75	-6,149.3
06:45 - 07:00	9.50	2,239.33	-5,318.41	18:45 - 19:00	10.00	2,529.64	-6,324.1
07:00 - 07:15	10.00	2,239.14	-5,597.85	19:00 - 19:15	10.00	3,005.62	-7,514.0
07:15 - 07:30	10.00	2,239.16	-5,597.90	19:15 - 19:30	10.00	3,200.11	-8,000.2
07:30 - 07:45	10.00	2,219.88	-5,549.70	19:30 - 19:45	10.00	3,200.10	-8,000.2
07:45 - 08:00	10.00	2,219.78	-5,549.45	19:45 - 20:00	10.00	3,008.97	-7,522.4
08:00 - 08:15	10.00	2,239.02	-5,597.55	20:00 - 20:15	7.00	3,800.67	
08:15 - 08:30	10.00	2,239.23	-5,598.08	20:15 - 20:30	7.00	3,801.22	-6,651.1
08:30 - 08:45	10.00	2,239.21	-5,598.03	20:30 - 20:45	7.00		-6,652.1
08:45 - 09:00	10.00	2,239.42	-5,598.55	20:45 - 21:00	7.00	3,801.37	-6,652.4
09:00 - 09:15	10.00	2,279.09	-5,697.73		7.00	3,801.73	-6,653.0
09:15 - 09:30	10.00	2,279.03	-5,699.30	21:00 - 21:15 21:15 - 21:30		3,800.96	-6,651.6
09:30 - 09:45	10.00	2,279.95	-5,699.88		7.00	3,750.45 3,499.34	-6,563.2
09:45 - 10:00	10.00	2,279.65	2 C	21:30 - 21:45 21:45 - 22:00	7.00		-6,123.8
10:00 - 10:15	10.00	2,279.86			1.45 BA	3,349.36	-5,861.3
10:15 - 10:30	10.00	2,299.91			7.00	2,599.95	-4,549.9
10:15 - 10:30	10.00	1		22:15 - 22:30	7.00	2,549.20	-4,461.1
10:30 - 10:45	10.00	2,400.06		22:30 - 22:45	7.00	2,529.98	-4,427.4
	and the second se	2,399.58	-5,998.95	22:45 - 23:00	7.00	2,529.78	-4,427.1
11:00 - 11:15	10.00	2,469.36	-6,173.40	23:00 - 23:15	7.00	2,500.15	-4,375.2
11:15 - 11:30	10.00	2,469.97		23:15 - 23:30	7.00	2,529.14	-4,426.0
11:30 - 11:45	10.00	2,479.24		23:30 - 23:45	7.00	2,529.44	-4,426.5
11:45 - 12:00	10.00	2,479.52	-6,198.80	23:45 - 24:00	7.00	2,529.03	-4,425.8



Authorised Signatory

Name Designation : Akhilesh Awasthy : Director Market Operations



Trading Date Entity ID Portfolio Code : 3-Oct-16 N1HR0MPL0000 : E1DV0MPL0572

Delivery Date Entity Name Portfolio Name : 4-Oct-16

: Mittal Processors Pvt Ltd

REPORT - I

India_Power_Corporation_Limited_(I PCL)

	Funds Payin(-) / Payout(+)	-540,902.39
•	Charges	
	> NLDC Application Fees	-4.80
	> CTU Transmission Charges	-38,254.80
	> NLDC Scheduling & Operating Charges - Buy	-200.00*
	> NLDC Scheduling & Operating Charges - Sell	0.00
	> STU Transmission Charges	-17,960.00
	> Distribution Charges	0.00
	> Any other Charges	0.00
	> SLDC Scheduling and Operating Charges	-1,000.00
	> ALDC Scheduling and Operating Charges	0.00
•	Fees	-4,490.00
	> Service Tax on Fees	-628.60
	> Swachh Bharat Cess	-22.45
	> Krishi Kalyan Cess	-22.45
	Total	-603,485,49

Remarks :

- NLDC Application Fee = ₹ 5,000.00 / (No of Successful Portfolios - 1,041).

- Injection CTU Transmission Charges = ₹ 120.90/ MWh.

- Drawal CTU Transmission Charges = ₹ 170.40/ MWh.

- NLDC Scheduling & Operating Charges - Buy = ₹ 1.00 x (Total Traded Buy Qty in MWh)

NLDC Scheduling & Operating Charges - Sell = ₹ 1.00 x (Total Traded Sell Qty in MWh)

* Max Charges applied

- State Transmission/Distribution Charges and Scheduling and Operating Charges are as per the Rate specified in Standing Clearance.





REPORT - I

DAILY OBLIGATION SUMMARY REPORT

Daily Trade Report

Period	Qty in MW	Rate/MWh	Amount in ₹	Period	Qty in MW	Rate/MWh	Amount in ₹
00:00 - 00:15	9.50	2,200.93	-5,227.21	12:00 - 12:15	10.00	2,349.83	-5,874.5
00:15 - 00:30	9.50	2,200.38	-5,225.90	12:15 - 12:30	10.00	2,349.74	-5,874.3
00:30 - 00:45	9.50	2,120.61	-5,036.45	12:30 - 12:45	10.00	2,349.64	-5,874.1
00:45 - 01:00	9.50	2,219.11	-5,270.39	12:45 - 13:00	10.00	2,349.56	-5,873.9
01:00 - 01:15	9.50	2,170.89	-5,155.86	13:00 - 13:15	10.00	2,349.39	-5,873.4
01:15 - 01:30	9.50	2,219.04	-5,270.22	13:15 - 13:30	10 00	2,349.37	-5,873.4
01:30 - 01:45	9.50	2,219.17	-5,270.53	13:30 - 13:45	10.00	2,349.39	-5,873.4
01:45 - 02:00	9.50	2,219.11	-5,270.39	13:45 - 14:00	10.00	2,349.48	-5,873.7
02:00 - 02:15	9.50	2,219.06	-5,270.27	14:00 - 14:15	10.00	2,349,53	-5,873.8
02:15 - 02:30	9.50	2,206.21	-5,239.75	14:15 - 14:30	10.00	2,349.61	-5,874.0
02:30 - 02:45	9.50	2,219.11	-5,270,39	14:30 - 14:45	10.00	2,349.69	-5,874.2
02:45 - 03:00	9.50	2,219.08	-5,270.32	14:45 - 15:00	10.00	2,349.81	-5,874.5
03:00 - 03:15	9.50	2,189.00	-5,198.88	15:00 - 15:15	10.00	2,349.75	-5,874.3
03:15 - 03:30	9.50	2,170.94	-5,155.98	15:15 - 15:30	10.00	2,349.80	-5,874.5
03:30 - 03:45	9.50	2,189.05	-5,198.99	15:30 - 15:45	10.00	2,349.91	-5,874.7
03:45 - 04:00	9.50	2,189.05	-5,198.99	15:45 - 16:00	10.00	2,349.93	-5,874.8
04:00 - 04:15	9.50	2,189.38	-5,199.78	16:00 - 16:15	10.00	2,349.98	-5,874.9
04:15 - 04:30	9.50	2,229.20	-5,294.35	16:15 - 16:30	10.00	2,359.15	-5,897.8
04:30 - 04:45	9.50	2,229.42	-5,294.87	16:30 - 16:45	10.00	2,359.04	-5,897.6
04:45 - 05:00	9.50	2,229.73	-5,295,61	16:45 - 17:00	10.00	2,359.14	-5.897.8
05:00 - 05:15	9.50	2,229.17	-5,294.28	17:00 - 17:15	10.00	2,359.01	-5,897.5
05:15 - 05:30	9.50	2,249.22	-5,341.90	17:15 - 17:30	10.00		
05:30 - 05:45	9.50	2,269.62	-5,390,35	17:30 - 17:45	10.00	2,350.00	-5,875.0
05:45 - 06:00	9.50	2,203.02	-5,462.64	17:45 - 18:00	10.00	2,359.55 2,359.68	-5,898.8
06:00 - 06:15	9.50	2,209.40	-5,247.33	18:00 - 18:15	10.00	2,359.88	-5,899.2
06:15 - 06:30	9.50	2,209.56	-5,247.71	18:15 - 18:30	10.00		-5,473.4
06:30 - 06:45	9.50	2,209.78	-5,248.23	18:30 - 18:45	10.00	2,359.83	-5,899.5
06:45 - 07:00	9.50	2,209.81	-5,248.30	18:45 - 19:00	10.00	2,379.51 2,659.93	-5,948.7
07:00 - 07:15	10.00	2,209.81	-5,524.63	19:00 - 19:15	10.00	and the second sec	-6,649.8
07:15 - 07:30	10.00	2,209.71	-5,524.28			3,140.18	-7,850.4
07:30 - 07:45	10.00	2,209.62	-5,524.05	19:15 - 19:30	10.00	3,199.11	-7,997.7
07:45 - 08:00	10.00	2,209.02		19:30 - 19:45	10.00	3,149.20	-7,873.0
08:00 - 08:15	10.00	2,239.30	-5,524.43	19:45 - 20:00	10.00	3,099.91	-7,749.78
08:15 - 08:30	10.00	2,239.30	-5,598.25	20:00 - 20:15	7.00	3,149.23	-5,511.1
08:30 - 08:45	10.00	2,239.69	-5,598.68	20:15 - 20:30	7.00	3,249.05	-5,685.84
08:45 - 09:00	10.00	and the second second	-5,599.23	20:30 - 20:45	7.00	3,252.46	-5,691.8
09:00 - 09:15	10.00	2,239.61	-5,599.03	20:45 - 21:00	7.00	3,449.22	-6,036.14
09:15 - 09:30	10.00	100 COC 1740	-5,599.85	21:00 - 21:15	7.00	3,560.21	-6,230.37
09:30 - 09:45	10.00	2,259.81	-5,649.53	21:15 - 21:30	7.00	3,510.42	-6,143.24
		2,299.01	-5,747.53	21:30 - 21:45	7.00	3,499.81	-6,124.67
09:45 - 10:00	10.00	2,299.62	A	21:45 - 22:00	7.00	3,199.54	-5,599.20
10:00 - 10:15	10.00	2,299.14		22:00 - 22:15	7.00	2,639.75	-4,619.56
10:15 - 10:30	10.00	2,299.58		22:15 - 22:30	7.00	2,639.36	-4,618.88
10:30 - 10:45	10.00	2,300.06		22:30 - 22:45	7.00	2,619.57	-4,584.25
10:45 - 11:00	10.00	2,369.09	-5,922.73	22:45 - 23:00	7.00	2,619.99	-4,584.98
11:00 - 11:15	10.00	2,369.06		23:00 - 23:15	7.00	2,619.11	-4,583.44
11:15 - 11:30	10.00	2,369.48		23:15 - 23:30	7.00	2,499.11	-4,373.44
11:30 - 11:45	10.00	2,369.80	-5,924.50	23:30 - 23:45	7.00	2,500.05	-4,375.09
11:45 - 12:00	10.00	2,369.59	-5,923.98	23:45 - 24:00	7.00	2,499.38	-4,373.92



Authorised Signatory

Name

: Akhilesh Awasthy Designation : Director Market Operations



Trading Date Entity ID Portfolio Code 4-Oct-16
 N1HR0MPL0000
 E1DV0MPL0572

Delivery Date Entity Name Portfolio Name

5-Oct-16

- Mittal Processors Pvt Ltd India_Power_Corporation_Limited_(I
- India_ PCL)

•	Funds Payin(-) / Payout(+)	-519,760.53			
•	Charges				
	> NLDC Application Fees	-4.58			
	> CTU Transmission Charges	-38,254.80			
	> NLDC Scheduling & Operating Charges - Buy	-200.00*			
	> NLDC Scheduling & Operating Charges - Sell	0.00			
	> STU Transmission Charges	-17,960.0			
	> Distribution Charges	0.00			
	> Any other Charges	0.00			
	> SLDC Scheduling and Operating Charges	-1,000.00			
	> ALDC Scheduling and Operating Charges	0.00			
•	Fees	-4,490.00			
	> Service Tax on Fees	-628.60			
	> Swachh Bharat Cess	-22.45			
	> Krishi Kalyan Cess	-22.45			
	Total	-582,343.41			

Remarks :

- NLDC Application Fee = ₹ 5,000.00 / (No of Successful Portfolios - 1,092).

- Injection CTU Transmission Charges = ₹ 120.90/ MWh.

- Drawal CTU Transmission Charges = ₹ 170.40/ MWh.

- NLDC Scheduling & Operating Charges - Buy = ₹ 1.00 x (Total Traded Buy Qty in MWh)

NLDC Scheduling & Operating Charges - Sell = ₹ 1.00 x (Total Traded Sell Qty in MWh)

* Max Charges applied

- State Transmission/Distribution Charges and Scheduling and Operating Charges are as per the Rate specified in Standing Clearance.

- Trade details displayed on the next page Annexure A.



REPORT - I




REPORT-I

DAILY OBLIGATION SUMMARY REPORT

Daily Trade Report

Period	Qty in MW	Rate/MWh	Amount in ₹	Period	Qty in MW	Rate/MWh	Amount in ₹
00:00 - 00:15	9.50	2,139.51	-5,081.34	12:00 - 12:15	10.00	2,279.98	-5,699.9
00:15 - 00:30	9.50	2,139.53	-5,081.38	12:15 - 12:30	10.00	2,279.97	-5,699.9
00:30 - 00:45	9.50	2,139.33	-5,080.91	12:30 - 12:45	10.00	2,279.95	-5,699.8
00:45 - 01:00	9.50	2,139.43	-5,081.15	12:45 - 13:00	10.00	2,279.94	-5,699.8
01:00 - 01:15	9.50	2,139.65	-5,081.67	13:00 - 13:15	10.00	2,279.84	-5,699.6
01:15 - 01:30	9.50	2,139.75	-5,081.91	13:15 - 13:30	10.00	2,279.84	-5,699.6
01:30 - 01:45	9.50	2,139.74	-5,081.88	13:30 - 13:45	10.00	2,279.85	-5,699.6
01:45 - 02:00	9.50	2,139.67	-5,081.72	13:45 - 14:00	10.00	2,279.90	-5,699.7
02:00 - 02:15	9.50	2,139.24	-5,080.70	14:00 - 14:15	10.00	2,279.94	-5,699,8
02:15 - 02:30	9.50	2,139.16	-5,080.51	14:15 - 14:30	10.00	2,280.00	-5,700.0
02:30 - 02:45	9.50	2,139.12	-5,080.41	14:30 - 14:45	10.00	2,289.08	-5,722.7
02:45 - 03:00	9.50	2,139.07	-5,080.29	14:45 - 15:00	10.00	2,289.11	-5,722.7
03:00 - 03:15	9.50	2,029.81	-4,820.80	15:00 - 15:15	10.00	2,404.94	-6,012.3
03:15 - 03:30	9.50	2,029.79	-4,820.75	15:15 - 15:30	10.00	2,407.19	-6,017.9
03:30 - 03:45	9.50	2,029.88	-4,820.97	15:30 - 15:45	10.00	2,437.70	-6,094.2
03:45 - 04:00	9.50	2,029.85	-4,820.89	15:45 - 16:00	10.00	2,404.43	-6,011.0
04:00 - 04:15	9.50	2,029.76	-4,820.68	16:00 - 16:15	10.00	2,300.18	-5,750,4
04:15 - 04:30	9.50	2,029.74	-4,820.63	16:15 - 16:30	10.00	2,300.34	-5,750.8
04:30 - 04:45	9.50	2,069.59	-4,915,28	16:30 - 16:45	10.00	2,300.07	-5,750,1
04:45 - 05:00	9.50	2,030.00	-4,821,25	16:45 - 17:00	10.00	2,300.13	-5,750.3
05:00 - 05:15	9.50	2,109.65	-5,010.42	17:00 - 17:15	10.00	2,499.66	-6,249.1
05:15 - 05:30	9.50	2,109.56	-5,010.21	17:15 - 17:30	10.00	2,500.79	
05:30 - 05:45	9.50	2,109.80	-5,010.21	17:30 - 17:45	10.00		-6,251.9
05:45 - 06:00	9.50	2,109.95	-5,010.70	17:45 - 18:00	10.00	2,500.75	-6,251.8
06:00 - 06:15	9.50	2,059.47	-4,891.24	18:00 - 18:15	10.00	2,400.58	-6,001.4
06:15 - 06:30	9.50	2,059.21	-4,890.62	18:15 - 18:30	10.00	2,199.64	-5,499.1
06:30 - 06:45	9.50	2,059.44	-4,891.17	18:30 - 18:45		2,589.40	-6,473.5
06:45 - 07:00	9.50	2,059.79	-4,892.00		10.00	2,619.34	-6,548.3
07:00 - 07:15	10.00	2,059.01	-4,892.00	18:45 - 19:00	10.00	2,629.92	-6,574.8
07:15 - 07:30	10.00	2,059.01	1000 C	19:00 - 19:15	10.00	2,639.88	-6,599.7
07:30 - 07:45	10.00	2,039.15	-5,147.88	19:15 - 19:30	10.00	3,049.01	-7,622.5
07:45 - 08:00	10.00		-5,074.98	19:30 - 19:45	10.00	2,970.73	-7,426.8
08:00 - 08:15	10.00	2,059.10	-5,147.75	19:45 - 20:00	10.00	3,000.88	-7,502.2
08:15 - 08:30	10.00	2,079.09	-5,197.73	20:00 - 20:15	7.00	3,049.14	-5,336.0
08:30 - 08:45		2,079.91	-5,199.78	20:15 - 20:30	7.00	3,099.23	-5,423.6
LICENCE PERMIT	10.00	2,129.16	-5,322.90	20:30 - 20:45	7.00	3,049.59	-5,336.7
08:45 - 09:00	10.00	2,129.23	-5,323.08	20:45 - 21:00	7.00	3,049.67	-5,336.9
	10.00	2,199.76		21:00 - 21:15	7.00	3,000.52	-5,250.9
09:15 - 09:30	10.00	2,199.87		21:15 - 21:30	7.00	2,899.81	-5,074.6
09:30 - 09:45	10.00	2,259.91	-5,649.78	21:30 - 21:45	7.00	2,639.59	-4,619.2
09:45 - 10:00	10.00	2,269.03		21:45 - 22:00	7.00	2,609.53	-4,566.6
10:00 - 10:15	10.00	2,269.15		22:00 - 22:15	7.00	2,579.03	-4,513.3
10:15 - 10:30	10.00	2,269.41		22:15 - 22:30	7.00	2,559.98	-4,479.9
10:30 - 10:45	10.00	2,269.64		22:30 - 22:45	7.00	2,579.24	-4,513.6
10:45 - 11:00	10.00	2,269.87		22:45 - 23:00	7.00	2,579.02	-4,513.2
11:00 - 11:15	10.00	2,269.98		23:00 - 23:15	7.00	2,529.14	-4,426.0
11:15 - 11:30	10.00	2,279.17		23:15 - 23:30	7.00	2,529.16	-4,426.0
11:30 - 11:45	10.00	2,279.35	-5,698.38	23:30 - 23:45	7.00	2,510.84	-4,393.9
11:45 - 12:00	10.00	2,279.34	-5,698.35	23:45 - 24:00	7.00	2,500.89	-4,376.5



Authorised Signatory

: Akhilesh Awasthy

Designation : Director Market Operations



5-Oct-16

5-Oct-16 N1HR0MPL0000 E1DV0MPL0572 Delivery Date Entity Name Portfolio Name : 6-Oct-16 : Mittal Processors Pvt Ltd : India_Power_Corporation_Limited_(I PCL)

REPORT-1

•	Funds Payin(-) / Payout(+)	-513,115.27
•	Charges	
	> NLDC Application Fees	-4.55
	> CTU Transmission Charges	-38,254.80
	> NLDC Scheduling & Operating Charges - Buy	-200.00*
	> NLDC Scheduling & Operating Charges - Sell	0.00
	> STU Transmission Charges	-17,960.00
	> Distribution Charges	0.00
	> Any other Charges	0.00
	> SLDC Scheduling and Operating Charges	-1,000.00
	> ALDC Scheduling and Operating Charges	0.00
Þ	Fees	-4,490.00
	> Service Tax on Fees	-628.60
	> Swachh Bharat Cess	-22.45
	> Krishi Kalyan Cess	-22.45
	Total	-575,698,12

Remarks :

Trading Date

Portfolio Code

Entity ID

- NLDC Application Fee = ₹ 5,000.00 / (No of Successful Portfolios - 1,099).

- Injection CTU Transmission Charges = ₹ 120.90/ MWh.

- Drawal CTU Transmission Charges = ₹ 170.40/ MWh.

- NLDC Scheduling & Operating Charges - Buy = ₹ 1.00 x (Total Traded Buy Qty in MWh)

NLDC Scheduling & Operating Charges - Sell = ₹ 1.00 x (Total Traded Sell Qty in MWh)

* Max Charges applied

- State Transmission/Distribution Charges and Scheduling and Operating Charges are as per the Rate specified in Standing Clearance.





REPORT - I

DAILY OBLIGATION SUMMARY REPORT

Daily Trade Report

Period	Qty in MW	Rate/MWh	Amount in ₹	Period	Qty in MW	Rate/MWh	Amount in ₹
00:00 - 00:15	9.50	2,199.22	-5,223.15	12:00 - 12:15	10.00	2,199.25	-5,498.1
00:15 - 00:30	9.50	2,199.44	-5,223.67	12:15 - 12:30	10.00	2,179.91	-5,449.7
00:30 - 00:45	9.50	2,199.21	-5,223.12	12:30 - 12:45	10.00	2,059.68	-5,149.2
00:45 - 01:00	9.50	2,199.11	-5,222.89	12:45 - 13:00	10.00	2,059.67	-5,149.1
01:00 - 01:15	9.50	2,199.33	-5,223.41	13:00 - 13:15	10.00	2,059.56	-5,148.9
01:15 - 01:30	9.50	2,199.29	-5,223,31	13:15 - 13:30	10.00	2,059.55	-5,148.8
01:30 - 01:45	9.50	2,199.02	-5,222.67	13:30 - 13:45	10.00	2,059.57	-5,148.9
01:45 - 02:00	9.50	2,149.98	-5,106.20	13:45 - 14:00	10.00	2,059.58	-5,148.9
02:00 - 02:15	9,50	2,149.53	-5,105.13	14:00 - 14:15	10.00	2,059.58	-5,148.9
02:15 - 02:30	9.50	2,149.47	-5,104.99	14:15 - 14:30	10.00	2,059.64	-5,149.1
02:30 - 02:45	9.50	2,088.85	-4,961.02	14:30 - 14:45	10.00	2,059.66	-5,149.1
02:45 - 03:00	9.50	2,122.62	-5,041.22	14:45 - 15:00	10.00	2,059.69	-5,149.2
03:00 - 03:15	9.50	2,129.06	-5,056.52	15:00 - 15:15	10.00	2,059.76	-5,149.4
03:15 - 03:30	9.50	2,129.06	-5,056.52	15:15 - 15:30	10.00	2,059.79	-5,149.4
03:30 - 03:45	9.50	2,129.23	-5,056.92	15:30 - 15:45	10.00	2,059.81	-5,149.5
03:45 - 04:00	9.50	2,129.23	-5,056.92	15:45 - 16:00	10.00	2,059.77	-5,149.4
04:00 - 04:15	9.50	2,129.91	-5,058.54	16:00 - 16:15	10.00	2,059.17	-5,648.6
04:15 - 04:30	9.50	2,129.91	-5,058.54	16:15 - 16:30	10.00	2,259.47	
04:30 - 04:45	9.50	2,169.02	-5,151.42	16:30 - 16:45	10.00	2,259.48	-5,648.7
04:45 - 05:00	9.50	2,109.02	-5,058.61		in the second second by	and the state of the	-5,673.1
05:00 - 05:15	9.50	2,129.94	-5,058.61	16:45 - 17:00	10.00	2,269.38	-5,673.4
05:15 - 05:30	9.50			17:00 - 17:15		2,269.67	-5,674.1
NAME AND ADDRESS OF AD	9.50	2,129.94	-5,058.61	17:15 - 17:30	10.00	2,269.88	-5,674.7
05:30 - 05:45		2,169.03	-5,151.45	17:30 - 17:45	10.00	2,350.80	-5,877.0
05:45 - 06:00	9.50	2,169.06	-5,151.52	17:45 - 18:00	10.00	2,499.84	-6,249.6
06:00 - 06:15	9.50	2,129.92	-5,058.56	18:00 - 18:15	10.00	2,179.78	-5,449.4
06:15 - 06:30	9.50	2,129.87	-5,058.44	18:15 - 18:30	10.00	2,659.38	-6,648.4
06:30 - 06:45	9.50	2,169.63	-5,152.87	18:30 - 18:45	10.00	2,650.44	-6,626.1
06:45 - 07:00	9.50	2,169.68	-5,152.99	18:45 - 19:00	10.00	2,979.25	-7,448.1
07:00 - 07:15	10.00	2,169.35	-5,423.38	19:00 - 19:15	10.00	3,101.94	-7,754.8
07:15 - 07:30	10.00	2,169.45	-5,423.63	19:15 - 19:30	10.00	3,149.96	-7,874.9
07:30 - 07:45	10.00	2,169.39	-5,423.48	19:30 - 19:45	10.00	3,149.06	-7,872.6
07:45 - 08:00	10.00	2,169.45	-5,423.63	19:45 - 20:00	10.00	3,000.60	-7,501.5
08:00 - 08:15	10.00	2,169.60	-5,424.00	20:00 - 20:15	7.00	3,000.45	-5,250.7
08:15 - 08:30	10.00	2,169.64	-5,424.10	20:15 - 20:30	7.00	2,899.60	-5,074.3
08:30 - 08:45	10.00	2,169.51	-5,423.78	20:30 - 20:45	7.00	2,899.46	-5,074_0
08:45 - 09:00	10.00	2,169.57	-5,423.93	20:45 - 21:00	7.00	2,899.39	-5,073.9
09:00 - 09:15	10.00	2,239.02	-5,597.55	21:00 - 21:15	7.00	2,899.87	-5,074.7
09:15 - 09:30	10.00	2,239.39	-5,598.48	21:15 - 21:30	7.00	2,639.31	-4,618.7
09:30 - 09:45	10.00	2,239.77	-5,599.43	21:30 - 21:45	7.00	2,619.25	-4,583.6
09:45 - 10:00	10.00	2,239.82	-5,599.55	21:45 - 22:00	7.00	2,599.97	-4,549.9
10:00 - 10:15	10.00	2,239.07	-5,597.68	22:00 - 22:15	7.00	2,487.38	-4,352.9
10:15 - 10:30	10.00	2,239.08	-5,597.70	22:15 - 22:30	7.00	2,400.78	-4,201.3
10:30 - 10:45	10.00	2,239.18	-5,597.95	22:30 - 22:45	7.00	2,499.11	-4,373.4
10:45 - 11:00	10.00	2,239.42	-5,598.55	22:45 - 23:00	7.00	2,445.98	-4,280.4
11:00 - 11:15	10.00	2,239.37	-5,598.43	23:00 - 23:15	7.00	2,400.02	-4,200.0
11:15 - 11:30	10.00	2,239.48	-5,598.70	23:15 - 23:30	7.00	2,350.54	-4,113.4
11:30 - 11:45	10.00	2,229.62	-5,574.05	23:30 - 23:45	7.00	2,330.00	-4,077.5
11:45 - 12:00	10.00	2,229.59	-5,573.98	23:45 - 24:00	7.00	2,280.83	-3,991.4
		the second se	(Buy + Selt) MWh		224.5000		-513,115.2



Authorised Signatory

Name



: Akhilesh Awasthy

Designation : Director Market Operations



Trading Date Entity ID Portfolio Code : 6-Oct-16 : N1HR0MPL0000 : E1DV0MPL0572 Delivery Date Entity Name Portfolio Name : 7-Oct-16

- : Mittal Processors Pvt Ltd
- : India_Power_Corporation_Limited_(I PCL)

-508,983.48	Funds Payin(-) / Payout(+)	
	Charges	•
-4.59	> NLDC Application Fees	
-38,254.80	> CTU Transmission Charges	
-200.00	> NLDC Scheduling & Operating Charges - Buy	
0.00	> NLDC Scheduling & Operating Charges - Sell	
-17,960.00	> STU Transmission Charges	
0.00	> Distribution Charges	
0.00	> Any other Charges	
-1,000.00	> SLDC Scheduling and Operating Charges	
0.00	> ALDC Scheduling and Operating Charges	
-4,490.00	Fees	Fee
-628.60	> Service Tax on Fees	
-22.45	> Swachh Bharat Cess	
-22.45	> Krishi Kalyan Cess	
-571,566,37	Total	

Remarks :

- NLDC Application Fee = ₹ 5,000.00 / (No of Successful Portfolios - 1,090).

- Injection CTU Transmission Charges = ₹ 120.90/ MWh.

- Drawal CTU Transmission Charges = ₹ 170.40/ MWh.

- NLDC Scheduling & Operating Charges - Buy = ₹ 1.00 x (Total Traded Buy Qty in MWh)

NLDC Scheduling & Operating Charges - Sell = ₹ 1.00 x (Total Traded Sell Qty in MWh)

* Max Charges applied

- State Transmission/Distribution Charges and Scheduling and Operating Charges are as per the Rate specified in Standing Clearance.






DAILY OBLIGATION SUMMARY REPORT

Daily Trade Report

Period	Qty in MW	Rate/MWh	Amount in ₹	Period	Qty in MW	Rate/MWh	Amount in ₹
00:00 - 00:15	9.50	2,179.13	-5,175.43	12:00 - 12:15	10.00	2,099.55	-5,248.8
00:15 - 00:30	9.50	2,179.21	-5,175,62	12:15 - 12:30	10.00	2,099.69	-5,249.3
00:30 - 00:45	9.50	2,179.20	-5,175.60	12:30 - 12:45	10.00	2,099.86	-5,249.0
00:45 - 01:00	9.50	2,179.13	-5,175.43	12:45 - 13:00	10.00	2,099.85	-5,249.
01:00 - 01:15	9.50	2,179.38	-5,176.03	13:00 - 13:15	10.00	2,099.55	-5,248.
01:15 - 01:30	9.50	2,170.46	-5,154.84	13:15 - 13:30	10.00	2,099.40	-5,248.
01:30 - 01:45	9.50	2,159.97	-5,129.93	13:30 - 13:45	10.00	2,099.81	-5,249.
01:45 - 02:00	9.50	2,150.19	-5,106.70	13:45 - 14:00	10.00	2,099.87	-5,249.
02:00 - 02:15	9.50	2,149.53	-5,105.13	14:00 - 14:15	10.00	2,179.19	-5,447.
02:15 - 02:30	9.50	2,149.45	-5,104.94	14:15 - 14:30	10.00	2,179.31	-5,448.
02:30 - 02:45	9.50	2,149.55	-5,105.18	14:30 - 14:45	10.00	2,199.62	-5,499.
02:45 - 03:00	9.50	2,149.48	-5,105.02	14:45 - 15:00	10.00	2,299.50	-5,748.
03:00 - 03:15	9.50	2,059.54	-4,891.41	15:00 - 15:15	10.00	2,179.81	-5,449.
03:15 - 03:30	9.50	2,059.49	-4,891.29	15:15 - 15:30	10.00	2,179.87	-5,449.0
03:30 - 03:45	9.50	2,059.50	-4,891.31	15:30 - 15:45	10.00	2,179.72	-5,449.
03:45 - 04:00	9.50	2,059.46	-4,891.22	15:45 - 16:00	10.00	2,179.68	-5,449.3
04:00 - 04:15	9.50	2,059.49	-4,891.29	16:00 - 16:15	10.00	2,189.01	-5,472.
04:15 - 04:30	9.50	2,059.45	-4,891.19	16:15 - 16:30	10.00	2,189.37	-5,473.
04:30 - 04:45	9.50	2,059.45	-4,891.19	16:30 - 16:45	10.00	2,189.41	-5,473.
04:45 - 05:00	9.50	2,059,40	-4,891.08	16:45 - 17:00	10.00	2,189.34	-5,473.3
05:00 - 05:15	9.50	2,059.30	-4,890.84	17:00 - 17:15	10.00	2,199.98	-5,499.
05:15 - 05:30	9.50	2,059.42	-4,891.12	17:15 - 17:30	10.00	2,249.43	-5,623.
05:30 - 05:45	9.50	2,059.94	-4,892.36	17:30 - 17:45	10.00	2,249.33	-5,623.
05:45 - 06:00	9.50	2,099.36	-4,985.98	17:45 - 18:00	10.00	2,479.21	-6,198.0
06:00 - 06:15	9.50	2,139.77	-5,081,95	18:00 - 18:15	10.00	2,399.01	-5,997.5
06:15 - 06:30	9.50	2,149.18	-5,104.30	18:15 - 18:30	10.00	2,589.46	-6,473.0
06:30 - 06:45	9.50	2,149.76	-5,105.68	18:30 - 18:45	10.00	2,589.39	-6,473.4
06:45 - 07:00	9.50	2,159.86	-5,129.67	18:45 - 19:00	10.00	2,760.00	-6,900.0
07:00 - 07:15	10.00	2,129.59	-5,323.98	19:00 - 19:15	10.00	2,969.28	-7,423.
07:15 - 07:30	10.00	2,139.87	-5,349.68	19:15 - 19:30	10.00	2,900.20	-7,423.
07:30 - 07:45	10.00	2,139.04	-5,347.60	19:30 - 19:45	10.00	2,799.40	-6,998.
07:45 - 08:00	10.00	2,139.46	-5,348.65	19:45 - 20:00	10.00	2,799.33	-6,998.3
08:00 - 08:15	10.00	2,159.44	-5,398.60	20:00 - 20:15	7.00	2,900.19	-5,075.3
08:15 - 08:30	10.00	2,159.75	-5,399.38	20:00 - 20:15	7.00	2,969.03	-5,195.8
08:30 - 08:45	10.00	2,199.13	-5,497.83	20:30 - 20:45	7.00		
08:45 - 09:00	10.00	2,199.39	-5,498.48	20:45 - 21:00	7.00	2,749.96	-4,812.4
09:00 - 09:15	10.00	2,189.49	-5,473.73	21:00 - 21:15	7.00	2,739.10	-4,812.1
09:15 - 09:30	10.00	2,189.79	-5,474,48	21:15 - 21:30	7.00	2,639.47	-4,793.4
09:30 - 09:45	10.00	2,189.68	-5,474.20	21:15 - 21:30	7.00	2,665.02	
09:45 - 10:00	10.00	2,189.82	-5,474.55	21:45 - 22:00	7.00	2,599.35	-4,663.7
10:00 - 10:15	10.00	2,189.77				2,459.57	-4,548.8
10:15 - 10:30	10.00	2,109.77	-5,502.20	22:00 - 22:15 22:15 - 22:30	7.00	2,459.57	-4,304.2
10:30 - 10:45	10.00	2,250.59		22:15 - 22:30	7.00	2,469.58	
10:45 - 11:00	10.00	2,250.59				and the second second	-4,321.
11:00 - 11:15	10.00	2,399.03	-5,997.58	22:45 - 23:00	7.00	2,449.62	-4,286.8
11:15 - 11:30	10.00			23:00 - 23:15	7.00	2,449.45	-4,286.
11:30 - 11:45		2,200.71	-5,501.78	23:15 - 23:30	7.00	2,449.61	-4,286.8
	10.00	2,250.53	-5,626.33	23:30 - 23:45	7.00	2,449.39	-4,286.4
1:45 - 12:00	10.00	2,250.67	-5,626.68 (Buy + Sell) MWh	23:45 - 24:00	7.00	2,449.51	-4,286.6



Authorised Signatory

Name

: Akhilesh Awasthy Designation

: Director Market Operations



Trading Date Entity ID Portfolio Code 7-Oct-16
 N1HR0MPL0000
 E1DV0MPL0572

Delivery Date Entity Name Portfolio Name

8-Oct-16 Mittal Processors Pvt Ltd

India_Power_Corporation_Limited_(I

REPORT - 1

PCL)

	Funds Payin(-) / Payout(+)	-403,919.01
•	Charges	2000 C
	> NLDC Application Fees	-4.51
	> CTU Transmission Charges	-30,075.60
	> NLDC Scheduling & Operating Charges - Buy	-176.50
	> NLDC Scheduling & Operating Charges - Sell	0.00
	> STU Transmission Charges	-14,120.00
	> Distribution Charges	0.00
	> Any other Charges	0.00
	> SLDC Scheduling and Operating Charges	-1,000.00
	> ALDC Scheduling and Operating Charges	0.00
	Fees	-3,530.00
	> Service Tax on Fees	-494.20
	> Swachh Bharat Cess	-17.65
	> Krishi Kalyan Cess	-17.65
	Total	-453,355,12

Remarks :

- NLDC Application Fee = ₹ 5,000.00 / (No of Successful Portfolios - 1,109).

- Injection CTU Transmission Charges = ₹ 120.90/ MWh.

- Drawal CTU Transmission Charges = ₹ 170.40/ MWh.

- NLDC Scheduling & Operating Charges - Buy = ₹ 1.00 x (Total Traded Buy Qty in MWh)

NLDC Scheduling & Operating Charges - Sell = ₹ 1.00 x (Total Traded Sell Qty in MWh)

- State Transmission/Distribution Charges and Scheduling and Operating Charges are as per the Rate specified in Standing Clearance.

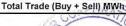




DAILY OBLIGATION SUMMARY REPORT

Daily Trade Report

Period	Qty in MW	Rate/MWh	Amount in ₹	Period	Qty in MW	Rate/MWh	Amount in ₹
00:00 - 00:15	7.50	2,249.43	-4,217.68	12:00 - 12:15	8.00	2,200.77	-4,401.5
00:15 - 00:30	7.50	2,249.41	-4,217.64	12:15 - 12:30	8.00	2,200.85	-4,401.7
00:30 - 00:45	7.50	2,209.96	-4,143.68	12:30 - 12:45	8.00	2,200.92	-4,401.8
00:45 - 01:00	7.50	2,229.08	-4,179.53	12:45 - 13:00	8.00	2,209.48	-4,418.9
01:00 - 01:15	7.50	2,249.40	-4,217.63	13:00 - 13:15	8.00	2,200.46	-4,400.9
01:15 - 01:30	7.50	2,249.24	-4,217.33	13:15 - 13:30	8.00	2,200.28	-4,400.5
01:30 - 01:45	7.50	2,249.65	-4,218.09	13:30 - 13:45	8.00	2,200.84	-4,401.6
01:45 - 02:00	7.50	2,229.86	-4,180.99	13:45 - 14:00	8.00	2,250.19	-4,500.3
02:00 - 02:15	7.50	2,249.03	-4,216.93	14:00 - 14:15	8.00	2,329.21	-4,658.4
02:15 - 02:30	7.50	2,249.05	-4,216.97	14:15 - 14:30	8.00	2,329.35	-4,658.7
02:30 - 02:45	7.50	2,229.05	-4,179.47	14:30 - 14:45	8.00	2,329.52	-4,659.0
02:45 - 03:00	7.50	2,209.69	-4,143.17	14:45 - 15:00	8.00	2,329.87	-4,659.7
03:00 - 03:15	7.50	2,209.95	-4,143.66	15:00 - 15:15	8.00	2,319.30	-4,638.6
03:15 - 03:30	7.50	2,229.38	-4,180.09	15:15 - 15:30	8.00	2,308.11	-4,616.2
03:30 - 03:45	7.50	2,229.61	-4,180.52	15:30 - 15:45	8.00	2,299.81	-4,599.6
03:45 - 04:00	7.50	2,229.58	-4,180.46	15:45 - 16:00	8.00	2,280.89	-4,561.7
04:00 - 04:15	7.50	2,199.01	-4,123.14	16:00 - 16:15	8.00	2,199.44	-4,398.8
04:15 - 04:30	7.50	2,199.06	-4,123.24	16:15 - 16:30	8.00	2,200.75	-4,401.5
04:30 - 04:45	7.50	2,169.80	-4.068.38	16:30 - 16:45	8.00	2,250.65	-4,501.3
04:45 - 05:00	7.50	2,169.10	-4.067.06	16:45 - 17:00	8.00	2,299.77	-4,599.5
05:00 - 05:15	7.50	1,889.21	-3,542.27	17:00 - 17:15	8.00	2,319.90	-4,639,8
05:15 - 05:30	7.50	1,890.60	-3,544.88	17:15 - 17:30	8.00	2,329.72	-4,659.4
05:30 - 05:45	7.50	2,229.86	-4,180.99	17:30 - 17:45	8.00	2,319.88	-4,639.7
05:45 - 06:00	7.50	2,229.73	-4,180.74	17:45 - 18:00	8.00	2,199.23	-4,398.4
06:00 - 06:15	7.50	2,239.96	-4,199.93	18:00 - 18:15	8.00	2,329.50	-4,659.0
06:15 - 06:30	7.50	2,249.16	-4,217.18	18:15 - 18:30	8.00	2,399.07	-4,798.1
06:30 - 06:45	7.50	2,249.01	-4,216.89	18:30 - 18:45	8.00	2,329.92	-4,659.8
06:45 - 07:00	7.50	2,249.31	-4,217.46	18:45 - 19:00	8.00	2,399.84	-4,799.6
07:00 - 07:15	8.00	2,200.86	-4,401.72	19:00 - 19:15	8.00	2,500.00	-5,000.0
07:15 - 07:30	8.00	2,239.03	-4,478.06	19:15 - 19:30	8.00	2,500.00	-5,000.3
07:30 - 07:45	8.00	2,199.89	-4,399.78	19:30 - 19:45	8.00	2,499.29	-4,998.5
07:45 - 08:00	8.00	2,199.74	-4,399.48	19:45 - 20:00	8.00	2,699.33	-5,398.6
08:00 - 08:15	8.00	2,179.97	-4,359.94	20:00 - 20:15	5.00	2,699.51	-3,398.0
08:15 - 08:30	8.00	2,199.77	-4,399.54	20:15 - 20:30	5.00	2,699.56	-3,374.4
08:30 - 08:45	8.00	2,200.92	-4,401.84	20:30 - 20:45	5.00	2,699.56	-3,374.4
08:45 - 09:00	8.00	2,239.01	-4,478.02	20:45 - 21:00	5.00		
09:00 - 09:15	8.00	2,199.61	-4,399.22	21:00 - 21:15	5.00	2,499.25	-3,124.0
09:15 - 09:30	8.00	2,199.77	-4,399.54	21:15 - 21:30	5.00	2,699.47	-3,374.3 -3,374.2
09:30 - 09:45	8.00	2,199.80	-4,399.60	21:30 - 21:45	5.00	2,699.17	-3,374.2
09:45 - 10:00	8.00	2,199.65	-4,399.30	21:45 - 22:00	5.00	-	
10:00 - 10:15	8.00	2,200.13		22:00 - 22:15	5.00	2,665.25	-3,331.5
10:15 - 10:30	8.00	2,219.32	-4,438.64				-3,036.3
10:30 - 10:45	8.00	2,219.52		Contraction of the Column and	5.00	2,399.62	-2,999.5
10:30 - 10:45	8.00				5.00	2,479.91	-3,099.8
11:00 - 11:15		2,249.25	-4,498.50	22:45 - 23:00	5.00	2,499.61	-3,124.5
	8.00	2,339.57	-4,679.14	23:00 - 23:15	5.00	2,399.08	-2,998.8
11:15 - 11:30	8.00	2,249.95	-4,499.90	23:15 - 23:30	5.00	2,510.13	-3,137.6
11:30 - 11:45	8.00	2,249.86	-4,499.72	23:30 - 23:45	5.00	2,510.96	-3,138.7
11:45 - 12:00	8.00	2,249.99	-4,499.98 (Buy + Sell) MWh	23:45 - 24:00	5.00	2,529.82	-3,162.2



Authorised Signatory

Name



: Akhilesh Awasthy Designation : Director Market Operations



Trading Date Entity ID Portfolio Code : 8-Oct-16 : N1HR0MPL0000 : E1DV0MPL0572 Delivery Date Entity Name Portfolio Name 9-Oct-16

- : Mittal Processors Pvt Ltd : India_Power_Corporation_Limited_(I
- : India_Po PCL)

	Funds Payin(-) / Payout(+)	-380,082.08
•	Charges	
	> NLDC Application Fees	-4.60
	> CTU Transmission Charges	-30,075.60
	> NLDC Scheduling & Operating Charges - Buy	-176.50
	> NLDC Scheduling & Operating Charges - Sell	0.00
	> STU Transmission Charges	-14,120.00
	> Distribution Charges	0.00
	> Any other Charges	0.00
	> SLDC Scheduling and Operating Charges	-1,000.00
	> ALDC Scheduling and Operating Charges	0.00
•	Fees	-3,530.00
	> Service Tax on Fees	-494.20
	> Swachh Bharat Cess	-17.65
	> Krishi Kalyan Cess	-17.65
	Total	-429,518,28

Remarks :

- NLDC Application Fee = ₹ 5,000.00 / (No of Successful Portfolios - 1,086).

- Injection CTU Transmission Charges = ₹ 120.90/ MWh.

- Drawal CTU Transmission Charges = ₹ 170.40/ MWh.

- NLDC Scheduling & Operating Charges - Buy = ₹ 1.00 x (Total Traded Buy Qty in MWh)

NLDC Scheduling & Operating Charges - Sell = ₹ 1.00 x (Total Traded Sell Qty in MWh)

- State Transmission/Distribution Charges and Scheduling and Operating Charges are as per the Rate specified in Standing Clearance.

- Trade details displayed on the next page Annexure A.



REPORT - I



DAILY OBLIGATION SUMMARY REPORT

Daily Trade Report

Period	Qty in MW	Rate/MWh	Amount in ₹	Period	Qty in MW	Rate/MWh	Amount in ₹
00:00 - 00:15	7.50	2,189.40	-4,105.13	12:00 - 12:15	8.00	2,009.58	-4,019.1
00:15 - 00:30	7.50	2,189.36	-4,105.05	12:15 - 12:30	8.00	2,009.62	-4,019.2
00:30 - 00:45	7.50	2,189.46	-4,105.24	12:30 - 12:45	8.00	2,009.62	-4,019.2
00:45 - 01:00	7.50	2,189.58	-4,105.46	12:45 - 13:00	8.00	2,009.59	-4,019.1
01:00 - 01:15	7.50	2,189.71	-4,105.71	13:00 - 13:15	8.00	2,009.56	-4,019.1
01:15 - 01:30	7.50	2,189.55	-4,105.41	13:15 - 13:30	8.00	2,009.52	-4,019.0
01:30 - 01:45	7.50	2,189.44	-4,105.20	13:30 - 13:45	8.00	2,009.57	-4,019.1
01:45 - 02:00	7.50	2,100.02	-3,937.54	13:45 - 14:00	8.00	2,009.60	-4,019.3
02:00 - 02:15	7.50	2,189.11	-4,104.58	14:00 - 14:15	8.00	2,009,34	-4,018.0
02:15 - 02:30	7,50	2,189.09	-4,104.54	14:15 - 14:30	8.00	2,009.24	-4,018.4
02:30 - 02:45	7.50	2,189.03	-4,104.43	14:30 - 14:45	8.00	2,009.30	-4,018.6
02:45 - 03:00	7.50	2,189.03	-4,104.43	14:45 - 15:00	8.00	2,009.31	-4,018.6
03:00 - 03:15	7.50	2,209.98	-4,143.71	15:00 - 15:15	8.00	2,039.52	-4,079.0
03:15 - 03:30	7.50	2,210.00	-4,143.75	15:15 - 15:30	8.00	2,039.40	-4,078.8
03:30 - 03:45	7.50	2,209.96	-4,143.68	15:30 - 15:45	8.00	2,039.46	-4,078.9
03:45 - 04:00	7.50	2,219.25	-4,161.09	15:45 - 16:00	8.00	2,039.57	-4,079.1
04:00 - 04:15	7.50	2,012.56	-3,773.55	16:00 - 16:15	8.00	2,039.54	-4,079.0
04:15 - 04:30	7.50	2,120,34	-3.975.64	16:15 - 16:30	8.00	2,039.91	-4,079.8
04:30 - 04:45	7.50	1,999.79	-3,749.61	16:30 - 16:45	8.00	2,039.91	
04:45 - 05:00	7.50	1,914.10	-3,588.94	16:45 - 17:00	8.00	2,039.90	-4,079.6
05:00 - 05:15	7.50	1,889.30	-3,542.44		8.00		-4,079.8
05:15 - 05:30	7.50	1,889.28		17:00 - 17:15		2,039.97	-4,079.9
05:30 - 05:45	7.50		-3,542.40	17:15 - 17:30	8.00	2,099.95	-4,199.9
05:45 - 06:00	7.50	2,219.46	-4,161.49	17:30 - 17:45	8.00	2,099.52	-4,199.0
		2,219.43	-4,161.43	17:45 - 18:00	8.00	2,099.04	-4,198.0
06:00 - 06:15	7.50	2,199.81	-4,124.64	18:00 - 18:15	8.00	2,039.97	-4,079.9
06:15 - 06:30	7.50	2,199.91	-4,124.83	18:15 - 18:30	8.00	2,289.07	-4,578.1
06:30 - 06:45	7.50	2,209.23	-4,142.31	18:30 - 18:45	8.00	2,279.64	-4,559.2
06:45 - 07:00	7.50	2,199.86	-4,124.74	18:45 - 19:00	8.00	2,289.12	-4,578.2
07:00 - 07:15	8.00	2,099.58	-4,199.16	19:00 - 19:15	8.00	2,299.55	-4,599.1
07:15 - 07:30	8.00	2,179.50	-4,359.00	19:15 - 19:30	8.00	2,309.02	-4,618.0
07:30 - 07:45	8.00	2,179.48	-4,358.96	19:30 - 19:45	8.00	2,309.54	-4,619.0
07:45 - 08:00	8.00	2,179.61	-4,359.22	19:45 - 20:00	8.00	2,319.87	-4,639.7
08:00 - 08:15	8.00	2,099.68	-4,199.36	20:00 - 20:15	5.00	2,329.51	-2,911.8
08:15 - 08:30	8.00	2,109.59	-4,219.18	20:15 - 20:30	5.00	2,399.40	-2,999.2
08:30 - 08:45	8.00	2,179.16	-4,358.32	20:30 - 20:45	5.00	2,399.21	-2,999.0
08:45 - 09:00	8.00	2,179.41	-4,358.82	20:45 - 21:00	5.00	2,400.34	-3,000.4
09:00 - 09:15	8.00	2,149.84	-4,299.68	21:00 - 21:15	5.00	2,592.26	-3,240.3
09:15 - 09:30	8.00	2,149.67	-4,299.34	21:15 - 21:30	5.00	2,579.85	-3,224.8
09:30 - 09:45	8.00	2,149.57	-4,299.14	21:30 - 21:45	5.00	2,529.67	-3,162.0
09:45 - 10:00	8.00	2,149.82	-4,299.64	21:45 - 22:00	5.00	2,399.75	-2,999.6
10:00 - 10:15	8.00	2,149.68	-4,299.36	22:00 - 22:15	5.00	2,300.55	-2,875.6
10:15 - 10:30	8.00	2,179.19	-4,358.38	22:15 - 22:30	5.00	2,309.46	-2,886.8
10:30 - 10:45	8.00	2,179.01	-4,358.02	22:30 - 22:45	5.00	2,319.48	-2,899.3
10:45 - 11:00	8.00	2,149.98	-4,299.96	22:45 - 23:00	5.00	2,319.62	-2,899.5
11:00 - 11:15	8.00	2,189.21	-4,378.42	23:00 - 23:15	5.00	2,239.96	-2,799.9
11:15 - 11:30	8.00	2,149.64	-4,299.28	23:15 - 23:30	5.00	2,300.14	-2,875.1
11:30 - 11:45	8.00	2,149.59	-4,299.18	23:30 - 23:45	5.00	2,239.68	-2,799.6
11:45 - 12:00	8.00	2,149.58	-4,299.16	23:45 - 24:00	5.00	2,239.61	-2,799.5
		Total Trade	(Buy + Sell) MWh		176.5000		-380,082.0



Authorised Signatory



Name : Akhilesh Awasthy

Designation

: Director Market Operations



Trading Date Entity ID Portfolio Code : 9-Oct-16 : N1HR0MPL0000 : E1DV0MPL0572

Delivery Date Entity Name Portfolio Name : 10-Oct-16 : Mittal Processors Pvt Ltd

: India_Power_Corporation_Limited_(I

REPORT-1

PCL)

•	Funds Payin(-) / Payout(+)	-384,650.10
•	Charges	
	> NLDC Application Fees	-4.77
	> CTU Transmission Charges	-30,075.60
	> NLDC Scheduling & Operating Charges - Buy	-176.50
	> NLDC Scheduling & Operating Charges - Sell	0.00
	> STU Transmission Charges	-14,120.00
	> Distribution Charges	0.00
	> Any other Charges	0.00
	> SLDC Scheduling and Operating Charges	-1,000.00
	> ALDC Scheduling and Operating Charges	0.00
P	Fees	-3,530.00
	> Service Tax on Fees	-494.20
	> Swachh Bharat Cess	-17.65
	> Krishi Kalyan Cess	-17.65
	Total	-434,086.47

Remarks :

- NLDC Application Fee = ₹ 5,000.00 / (No of Successful Portfolios - 1,048).

- Injection CTU Transmission Charges = ₹ 120.90/ MWh.

- Drawal CTU Transmission Charges = ₹ 170.40/ MWh.

- NLDC Scheduling & Operating Charges - Buy = ₹ 1.00 x (Total Traded Buy Qty in MWh) NLDC Scheduling & Operating Charges - Sell = ₹ 1.00 x (Total Traded Sell Qty in MWh)

- State Transmission/Distribution Charges and Scheduling and Operating Charges are as per the Rate specified in Standing Clearance.





DAILY OBLIGATION SUMMARY REPORT

Daily Trade Report

Period	Qty in MW	Rate/MWh	Amount in ₹	Period	Qty in MW	Rate/MWh	Amount in ₹
00:00 - 00:15	7.50	2,059.24	-3,861.08	12:00 - 12:15	8.00	2,129.99	-4,259.9
00:15 - 00:30	7.50	2,059.13	-3,860.87	12:15 - 12:30	8.00	2,129.90	-4,259.8
00:30 - 00:45	7.50	2,059.01	-3,860.64	12:30 - 12:45	8.00	2,129.80	-4,259.6
00:45 - 01:00	7.50	2,059.07	-3,860.76	12:45 - 13:00	8.00	2,129.68	-4,259.3
01:00 - 01:15	7.50	2,059.43	-3,861.43	13:00 - 13:15	8.00	2,129.45	-4,258.9
01:15 - 01:30	7.50	2,059.38	-3,861.34	13:15 - 13:30	8.00	2,129.15	-4,258.3
01:30 - 01:45	7.50	2,059.63	-3,861.81	13:30 - 13:45	8.00	2,129.08	-4,258.1
01:45 - 02:00	7.50	2,059.67	-3,861.88	13:45 - 14:00	8.00	2,129.06	-4,258.1
02:00 - 02:15	7.50	2,059.75	-3,862.03	14:00 - 14:15	8.00	2,119.59	-4,239.1
02:15 - 02:30	7.50	2,059.73	-3,861.99	14:15 - 14:30	8.00	2,100.01	-4,200.0
02:30 - 02:45	7.50	2,059.73	-3,861.99	14:30 - 14:45	8.00	2,089.69	-4,179.3
02:45 - 03:00	7.50	2,059.73	-3,861.99	14:45 - 15:00	8.00	2,089.80	-4,179.6
03:00 - 03:15	7.50	2,059.82	-3,862.16	15:00 - 15:15	8.00	2,159.52	-4,319.0
03:15 - 03:30	7.50	2,059.91	-3,862.33	15:15 - 15:30	8.00	2,159.57	-4,319.1
03:30 - 03:45	7.50	2,059.89	-3,862.29	15:30 - 15:45	8.00	2,149.84	-4,299.6
03:45 - 04:00	7.50	2,059.94	-3,862.39	15:45 - 16:00	8.00	2,159.56	-4,319.1
04:00 - 04:15	7.50	1,999.31	-3,748.71	16:00 - 16:15	8.00	2,159.25	-4,318.5
04:15 - 04:30	7.50	1,999.40	-3,748.88	16:15 - 16:30	8.00	2,159.31	-4,318.6
04:30 - 04:45	7.50	1,999.08	-3,748.28	16:30 - 16:45	8.00	2,159.35	-4,318.7
04:45 - 05:00	7.50	1,979.93	-3,712.37	16:45 - 17:00	8.00	2,159.61	-4,319.2
05:00 - 05:15	7.50	1,979.02	-3,710.66	17:00 - 17:15	8.00	2,159.57	-4,319.1
05:15 - 05:30	7.50	1,916.15	-3,592.78	17:15 - 17:30	8.00	2,179.28	-4,358.5
05:30 - 05:45	7.50	2,167.55	-4,064.16	17:30 - 17:45	8.00	2,179.20	-4,359.9
05:45 - 06:00	7.50	2,169.12	-4,067.10	17:45 - 18:00	8.00	2,179.36	
06:00 - 06:15	7.50	2,145.10	-4,022.06	18:00 - 18:15	8.00	2,179.36	-4,358.7
06:15 - 06:30	7.50	2,149.13	-4,022.00	18:15 - 18:30	8.00	2,499.07	-4,319.7
06:30 - 06:45	7.50	2,149.30	-4,029.94		8.00		-4,998.1
06:45 - 07:00	7.50	2,149.36	-4,029.94	18:30 - 18:45 18:45 - 19:00	8.00	2,400.29	-4,800.5
07:00 - 07:15	8.00	1,979.94	-3,959.88	all contract of the		2,499.31	-4,998.6
07:15 - 07:30	8.00	2,149.72		19:00 - 19:15	8.00	2,400.87	-4,801.7
07:30 - 07:45	8.00		-4,299.44	19:15 - 19:30	8.00	2,400.10	-4,800.2
07:45 - 08:00	8.00	2,149.80	-4,299.60	19:30 - 19:45	8.00	2,399.66	-4,799.3
07:45 - 08:00	8.00	2,149.84	-4,299.68	19:45 - 20:00	8.00	2,399.99	-4,799.9
08:15 - 08:30	8.00	2,159.22	-4,318.44	20:00 - 20:15	5.00	2,429.96	-3,037.4
		2,159.27	-4,318.54	20:15 - 20:30	5.00	2,490.43	-3,113.0
08:30 - 08:45	8.00	2,159.06	-4,318.12	20:30 - 20:45	5.00	2,499.07	-3,123.8
08:45 - 09:00	8.00	2,159.61	-4,319.22	20:45 - 21:00	5.00	2,479.30	-3,099.1
09:00 - 09:15	8.00	2,209.33	-4,418.66	21:00 - 21:15	5.00	2,599.34	-3,249.1
09:15 - 09:30	8.00	2,209.76	-4,419.52	21:15 - 21:30	5.00	2,579.66	-3,224.5
09:30 - 09:45	8.00	2,209.88	-4,419.76	21:30 - 21:45	5.00	2,529.26	-3,161.5
09:45 - 10:00	8.00	2,219.01	-4,438.02	21:45 - 22:00	5.00	2,399.86	-2,999.8
10:00 - 10:15	8.00	2,210.00		22:00 - 22:15	5.00	2,279.38	-2,849.2
10:15 - 10:30	8.00	2,280.03		22:15 - 22:30	5.00	2,269.94	-2,837.4
10:30 - 10:45	8.00	2,219.87	-4,439.74	22:30 - 22:45	5.00	2,279.39	-2,849.2
10:45 - 11:00	8.00	2,219.90	-4,439.80	22:45 - 23:00	5.00	2,279.46	-2,849.3
11:00 - 11:15	8.00	2,309.98	-4,619.96	23:00 - 23:15	5.00	2,229.26	-2,786.5
11:15 - 11:30	8.00	2,219.86	-4,439.72	23:15 - 23:30	5.00	2,269.49	-2,836.8
11:30 - 11:45	8.00	2,280.24	-4,560.48	23:30 - 23:45	5.00	2,200.71	-2,750.8
11:45 - 12:00	8.00	2,219.97	-4,439.94	23:45 - 24:00	5.00	2,179.78	-2,724.7



Authorised Signatory

Name Designation

: Akhilesh Awasthy : Director Market Operations

Page 2 of 2



Trading Date Entity ID Portfolio Code : 10-Oct-16 : N1HR0MPL0000 : E1DV0MPL0572 Delivery Date Entity Name Portfolio Name

Mittal Processors Pvt Ltd India_Power_Corporation_Limited_(I PCL)

: 11-Oct-16

REPORT - I

	Funds Payin(-) / Payout(+)	-340,011.22
•	Charges	
	> NLDC Application Fees	-5.27
	> CTU Transmission Charges	-30,075.60
	> NLDC Scheduling & Operating Charges - Buy	-176.50
	> NLDC Scheduling & Operating Charges - Sell	0.00
	> STU Transmission Charges	-14,120.00
	> Distribution Charges	0.00
	> Any other Charges	0.00
	> SLDC Scheduling and Operating Charges	-1,000.00
	> ALDC Scheduling and Operating Charges	0.00
•	Fees	-3,530,00
	> Service Tax on Fees	-494.20
	> Swachh Bharat Cess	-17.65
	> Krishi Kalyan Cess	-17.65
	Total	-389,448.09

Remarks :

- NLDC Application Fee = ₹ 5,000.00 / (No of Successful Portfolios - 949).

- Injection CTU Transmission Charges = ₹ 120.90/ MWh.

- Drawal CTU Transmission Charges = ₹ 170.40/ MWh.

- NLDC Scheduling & Operating Charges - Buy = ₹ 1.00 x (Total Traded Buy Qty in MWh) NLDC Scheduling & Operating Charges - Sell = ₹ 1.00 x (Total Traded Sell Qty in MWh)

- State Transmission/Distribution Charges and Scheduling and Operating Charges are as per the Rate specified in Standing Clearance.





DAILY OBLIGATION SUMMARY REPORT

Daily Trade Report

Period	Qty in MW	Rate/MWh	Amount in ₹	Period	Qty in MW	Rate/MWh	Amount in ₹
00:00 - 00:15	7.50	1,889.63	-3,543.06	12:00 - 12:15	8.00	1,859.45	-3,718.9
00:15 - 00:30	7.50	1,889.62	-3,543.04	12:15 - 12:30	8.00	1,859.47	-3,718.9
00:30 - 00:45	7.50	1,889.52	-3,542.85	12:30 - 12:45	8.00	1,859.47	-3,718.9
00:45 - 01:00	7.50	1,889.48	-3,542.78	12:45 - 13:00	8.00	1,859.45	-3,718.9
01:00 - 01:15	7.50	1,889.60	-3,543.00	13:00 - 13:15	8.00	1,859.40	-3,718.8
01:15 - 01:30	7.50	1,889.54	-3,542.89	13:15 - 13:30	8.00	1,859.36	-3,718.7
01:30 - 01:45	7.50	1,889.49	-3,542.79	13:30 - 13:45	8.00	1,859.35	-3,718.7
01:45 - 02:00	7.50	1,889.41	-3,542.64	13:45 - 14:00	8.00	1,859.32	-3,718.6
02:00 - 02:15	7.50	1,889.47	-3,542.76	14:00 - 14:15	8.00	1,859.28	-3,718.5
02:15 - 02:30	7.50	1,889.35	-3,542.53	14:15 - 14:30	8.00	1,859.28	-3,718.5
02:30 - 02:45	7.50	1,889.33	-3,542.49	14:30 - 14:45	8.00	1,859.21	-3,718.4
02:45 - 03:00	7.50	1,889.31	-3,542.46	14:45 - 15:00	8.00	1,859.23	-3,718.4
03:00 - 03:15	7.50	1,889.46	-3,542.74	15:00 - 15:15	8.00	1,879.22	-3,758.4
03:15 - 03:30	7.50	1,889.43	-3,542.68	15:15 - 15:30	8.00	1,879.26	-3,758.5
03:30 - 03:45	7.50	1,889.40	-3,542.63	15:30 - 15:45	8.00	1,879.25	-3,758.5
03:45 - 04:00	7.50	1,889.37	-3,542.57	15:45 - 16:00	8.00	1,879.31	-3,758.6
04:00 - 04:15	7.50	1,888.38	-3,540.71	16:00 - 16:15	8.00	1,879.32	-3,758.6
04:15 - 04:30	7.50	1,888.36	-3,540.68	16:15 - 16:30	8.00	1,879.29	-3,758.5
04:30 - 04:45	7.50	1,889.10	-3,542.06	16:30 - 16:45	8.00	1,879.35	-3,758.7
04:45 - 05:00	7.50	1,888.83	-3,541.56	16:45 - 17:00	8.00	1,879.43	-3,758.8
05:00 - 05:15	7.50	1,885.78	-3,535.84	17:00 - 17:15	8.00	1,879.44	-3,758.8
05:15 - 05:30	7.50	1,885.23	-3,534.81	17:15 - 17:30	8.00	1,879.52	-3,759.0
05:30 - 05:45	7.50	1,886.08	-3,536.40	17:30 - 17:45	8.00	1,879.59	-3,759.1
05:45 - 06:00	7.50	1,887.04	-3,538.20	17:45 - 18:00	8.00	1,879.44	-3,758.8
06:00 - 06:15	7.50	1,889.92	-3,543.60	18:00 - 18:15	8.00	2,079.77	-4,159.5
06:15 - 06:30	7.50	1,909.01	-3,579.39	18:15 - 18:30	8.00	2,079.64	-4,159.2
06:30 - 06:45	7.50	1,909.12	-3,579.60	18:30 - 18:45	8.00	2,079.52	-4,159.0
06:45 - 07:00	7.50	1,909,19	-3,579.73	18:45 - 19:00	8.00	2,079.68	-4,159.3
07:00 - 07:15	8.00	1,909.08	-3,818.16	19:00 - 19:15	8.00	2,079.88	-4,159.7
07:15 - 07:30	8.00	1,909.15	-3,818.30	19:15 - 19:30	8.00	2,079.83	-4,159.6
07:30 - 07:45	8.00	1,909.25	-3,818.50	19:30 - 19:45	8.00	2,099.34	-4,198.6
07:45 - 08:00	8.00	1,909.19	-3,818.38	19:45 - 20:00	8.00	2,100.77	-4,201.5
08:00 - 08:15	8.00	1,909.12	-3,818.24	20:00 - 20:15	5.00	2,149.47	-2,686.8
08:15 - 08:30	8.00	1,909.13	-3,818.26	20:00 - 20:15	5.00	2,149.47	-2,762.4
08:30 - 08:45	8.00	1,909.10	-3,818.20	20:30 - 20:45	5.00	2,149.97	-2,687.4
08:45 - 09:00	8.00	1,909.14	-3,818.28	20:45 - 21:00	5.00	2,149.95	-2,687.4
09:00 - 09:15	8.00	1,889.39	-3,778.78	21:00 - 21:15	5.00	2,149.93	-2,637.2
09:15 - 09:30	8.00	1,889.41	-3,778.82	21:15 - 21:30	5.00	2,109.78	-2,637.2
09:30 - 09:45	8.00	1,889.40	-3,778.80	21:30 - 21:45	5.00	2,109.49	-2,636.8
09:45 - 10:00	8.00	1,889.42	-3,778.84	21:45 - 22:00	5.00	2,109.49	-2,636.70
10:00 - 10:15	8.00	1,889.40	and a state of	22:00 - 22:15	5.00	2,109.41	
10:15 - 10:30	8.00	1,889.40		22:15 - 22:30	5.00	2,029,81	-2,625.1
10:30 - 10:45	8.00	1,889.38		22:15 - 22:30	5.00	and the second se	-2,537.2
10:45 - 11:00	8.00	1,889.40				2,029.77	-2,537.2
11:00 - 11:15	8.00	1,889.39	-3,778.80 -3,778.78	22:45 - 23:00	5.00	2,029.61	-2,537.0
11:15 - 11:30	8.00	1,889.30	11 - 5 - 7 - 7 - 8 - 5 - 6	23:00 - 23:15	5.00	2,029.67	-2,537.0
11:30 - 11:45	and the second s			23:15 - 23:30	5.00	2,029.60	-2,537.0
	8.00	1,889.28	-3,778.56	23:30 - 23:45	5.00	2,029.66	-2,537.0
11:45 - 12:00	8.00	1,889.28	-3,778.56 (Buy + Sell) MWh	23:45 - 24:00	5.00 176.5000	2,029.79	-2,537.24



Authorised Signatory

Name :

: Akhilesh Awasthy

Designation : Director Market Operations



Trading Date Entity ID Portfolio Code 11-Oct-16
 N1HR0MPL0000
 E1DV0MPL0572

Delivery Date Entity Name Portfolio Name : 12-Oct-16

- Mittal Processors Pvt Ltd
 India_Power_Corporation_Limited_(I
- PCL)

	Funds Payin(-) / Payout(+)	-373,881.44
•	Charges	
	> NLDC Application Fees	-4.66
	> CTU Transmission Charges	-30,075.60
	> NLDC Scheduling & Operating Charges - Buy	-176.50
	> NLDC Scheduling & Operating Charges - Sell	0.00
	> STU Transmission Charges	-14,120.00
	> Distribution Charges	0.00
	> Any other Charges	0.00
	> SLDC Scheduling and Operating Charges	-1,000.00
	> ALDC Scheduling and Operating Charges	0.00
•	Fees	-3,530.00
	> Service Tax on Fees	-494.20
	> Swachh Bharat Cess	-17.65
	> Krishi Kalyan Cess	-17.65
	Total	-423,317.70

Remarks :

- NLDC Application Fee = ₹ 5,000.00 / (No of Successful Portfolios - 1,072).

- Injection CTU Transmission Charges = ₹ 120.90/ MWh.

- Drawal CTU Transmission Charges = ₹ 170.40/ MWh.

- NLDC Scheduling & Operating Charges - Buy = ₹ 1.00 x (Total Traded Buy Qty in MWh) NLDC Scheduling & Operating Charges - Sell = ₹ 1.00 x (Total Traded Sell Qty in MWh)

- State Transmission/Distribution Charges and Scheduling and Operating Charges are as per the Rate specified in Standing Clearance.





DAILY OBLIGATION SUMMARY REPORT

Daily Trade Report

Period	Qty in MW	Rate/MWh	Amount in ₹	Period	Qty in MW	Rate/MWh	Amount in ₹
00:00 - 00:15	7.50	2,100.41	-3,938.27	12:00 - 12:15	8.00	2,158.37	-4,316.7
00:15 - 00:30	7.50	2,100.25	-3,937.97	12:15 - 12:30	8.00	2,159.26	-4,318.5
00:30 - 00:45	7.50	2,000.83	-3,751.56	12:30 - 12:45	8,00	2,159.66	-4,319.3
00:45 - 01:00	7.50	1,999.79	-3,749.61	12:45 - 13:00	8.00	2,159.47	-4,318.9
01:00 - 01:15	7.50	1,889.80	-3,543.38	13:00 - 13:15	8.00	2,159.30	-4,318.6
01:15 - 01:30	7.50	1,889.61	-3,543.02	13:15 - 13:30	8.00	2,159.04	-4,318.0
01:30 - 01:45	7.50	1,889.55	-3,542.91	13:30 - 13:45	8.00	2,149.27	-4,298,5
01:45 - 02:00	7.50	1,889.14	-3,542.14	13:45 - 14:00	8.00	2,149.77	-4,299,5
02:00 - 02:15	7.50	1,889.51	-3,542.83	14:00 - 14:15	8.00	2,109.88	-4,219.7
02:15 - 02:30	7.50	1,889.50	-3,542.81	14:15 - 14:30	8.00	2,109.93	-4,219.8
02:30 - 02:45	7.50	1,889.48	-3,542.78	14:30 - 14:45	8.00	2,109.50	-4,219.0
02:45 - 03:00	7.50	1,889.48	-3,542.78	14:45 - 15:00	8.00	2,109.58	-4,219.1
03:00 - 03:15	7.50	1,889.57	-3,542.94	15:00 - 15:15	8.00	2,109.63	-4,219.2
03:15 - 03:30	7.50	1,889.56	-3,542.93	15:15 - 15:30	8.00	2,109.78	-4,219.5
03:30 - 03:45	7.50	1,889.53	-3,542.87	15:30 - 15:45	8.00	2,109.59	-4,219.1
03:45 - 04:00	7.50	1,889.69	-3,543.17	15:45 - 16:00	8.00	2,109.79	-4,219.5
04:00 - 04:15	7.50	1,889.20	-3,542.25	16:00 - 16:15	8.00	2,109.49	-4,218.9
04:15 - 04:30	7.50	1,889.40	-3,542.63	16:15 - 16:30	8.00	2,109.39	-4,218.7
04:30 - 04:45	7.50	1,889.69	-3,543.17	16:30 - 16:45	8.00	2,109.66	-4,219.3
04:45 - 05:00	7.50	1,889.73	-3,543.24	16:45 - 17:00	8.00	2,109.80	-4,219.6
05:00 - 05:15	7.50	1,889.21	-3,542.27	17:00 - 17:15	8.00	2,109.78	-4,219.5
05:15 - 05:30	7.50	1,889.41	-3,542.64	17:15 - 17:30	8.00	2,109.25	-4,218.5
05:30 - 05:45	7.50	1,889.65	-3,543.09	17:30 - 17:45	8.00	2,109.25	-4,218.5
05:45 - 06:00	7.50	1,889.85	-3,543,47	17:45 - 18:00	8.00	2,100.94	-4,218.5
06:00 - 06:15	7.50	1,889.70	-3,543.19	18:00 - 18:15	8.00	2,209.97	-4,419.9
06:15 - 06:30	7.50	1,889.69	-3,543.17	18:15 - 18:30	8.00	2,209.11	-4,418.2
06:30 - 06:45	7.50	1,889.86	-3,543.49	18:30 - 18:45	8.00	2,209.26	-4,418.5
06:45 - 07:00	7.50	1,889.91	-3,543.58	18:45 - 19:00	8.00	2,209.72	-4,419.4
07:00 - 07:15	8.00	1,889.98	-3,779.96	19:00 - 19:15	8.00	2,289.48	-4,413.4
07:15 - 07:30	8.00	2,029.35	-4,058.70	19:15 - 19:30	8.00	2,299.17	-4,598.3
07:30 - 07:45	8.00	2,029.36	-4,058.72	19:30 - 19:45	8.00	2,299.17	-4,398.3
07:45 - 08:00	8.00	2,029.77	-4,059.54	19:45 - 20:00	8.00	2,404.48	-4,808.9
08:00 - 08:15	8.00	2,094.34	-4,188.68	20:00 - 20:15	5.00	2,429.07	-4,659.3
08:15 - 08:30	8.00	2,099.63	-4,199.26	20:15 - 20:30	5.00	2,402.84	
08:30 - 08:45	8.00	2,149,96	-4,299.92	20:30 - 20:45	5.00	and the second	-3,003.5
08:45 - 09:00	8.00	2,179.24	-4,358.48		5.00	2,779.77	-3,474.7
09:00 - 09:15	8.00	2,179.14	-4,358.28	20:45 - 21:00	5.00	2,779.40	-3,474.2
09:15 - 09:30	8.00	2,179.14	-4,359.16	21:00 - 21:15		2,529.71	-3,162.1
09:30 - 09:45	8.00	2,179.58		21:15 - 21:30	5.00	2,429.49	-3,036.8
09:45 - 10:00	8.00	2,179.57	-4,359.14	21:30 - 21:45	5.00	2,399.84	-2,999.8
10:00 - 10:15	8.00	2,189.48		21:45 - 22:00	2 3 0400	2,499.04	-3,123.8
10:15 - 10:30	8.00	2,109.48		22:00 - 22:15	5.00	2,499.18	-3,123.9
				22:15 - 22:30	5.00	2,499.25	-3,124.0
10:30 - 10:45	8.00	2,219.18		22:30 - 22:45	5.00	2,351.00	-2,938.7
10:45 - 11:00	8.00	2,219.02	-4,438.04	22:45 - 23:00	5.00	2,579.52	-3,224.4
11:00 - 11:15	8.00	2,200.48		23:00 - 23:15	5.00	2,302.30	-2,877.8
11:15 - 11:30	8.00	2,219.28		23:15 - 23:30	5.00	2,301.51	-2,876.8
11:30 - 11:45	8.00	2,200.54	-4,401.08	23:30 - 23:45	5.00	2,300.44	-2,875.5
11:45 - 12:00	8.00	2,200.61	-4,401.22	23:45 - 24:00	5.00	2,300.80	-2,876.0



Authorised Signatory

: Akhilesh Awasthy

Name

Designation : Director Market Operations



Trading Date Entity ID Portfolio Code 12-Oct-16 N1HR0MPL0000 E1DV0MPL0572 Delivery Date : Entity Name :

Portfolio Name

: 13-Oct-16

- : Mittal Processors Pvt Ltd
- : India_Power_Corporation_Limited_(I PCL)

REPORT-I

•	Funds Payin(-) / Payout(+)	-403,949.88
	Charges	
	> NLDC Application Fees	-4.38
	> CTU Transmission Charges	-30,075.60
	> NLDC Scheduling & Operating Charges - Buy	-176.50
	> NLDC Scheduling & Operating Charges - Sell	0.00
	> STU Transmission Charges	-14,120.00
	> Distribution Charges	0.00
	> Any other Charges	0.00
	> SLDC Scheduling and Operating Charges	-1,000.00
	> ALDC Scheduling and Operating Charges	0.00
•	Fees	-3,530.00
	> Service Tax on Fees	-494.20
	> Swachh Bharat Cess	-17.65
	> Krishi Kalyan Cess	-17.65
	Total	-453,385.86

Remarks :

- NLDC Application Fee = ₹ 5,000.00 / (No of Successful Portfolios - 1,141).

- Injection CTU Transmission Charges = ₹ 120.90/ MWh.

- Drawal CTU Transmission Charges = ₹ 170.40/ MWh.

- NLDC Scheduling & Operating Charges - Buy = ₹ 1.00 x (Total Traded Buy Qty in MWh)

NLDC Scheduling & Operating Charges - Sell = ₹ 1.00 x (Total Traded Sell Qty in MWh)

- State Transmission/Distribution Charges and Scheduling and Operating Charges are as per the Rate specified in Standing Clearance.





DAILY OBLIGATION SUMMARY REPORT

Daily Trade Report

Period	Qty in MW	Rate/MWh	Amount in ₹	Period	Qty in MW	Rate/MWh	Amount in ₹
00:00 - 00:15	7.50	2,299.52	-4,311.60	12:00 - 12:15	8.00	2,389.70	-4,779.4
00:15 - 00:30	7.50	2,299.63	-4,311.81	12:15 - 12:30	8.00	2,389.56	-4,779.1
00:30 - 00:45	7.50	2,169.67	-4,068.13	12:30 - 12:45	8.00	2,499.03	-4,998.0
00:45 - 01:00	7.50	2,169.40	-4,067.63	12:45 - 13:00	8.00	2,389.40	-4,778.8
01:00 - 01:15	7.50	2,169.47	-4,067.76	13:00 - 13:15	8.00	2,389.55	-4,779.1
01:15 - 01:30	7.50	2,169.02	-4,066.91	13:15 - 13:30	8.00	2,389.17	-4,778.3
01:30 - 01:45	7.50	2,094.57	-3,927.32	13:30 - 13:45	8.00	2,290.95	-4,581.9
01:45 - 02:00	7.50	2,041.54	-3,827.89	13:45 - 14:00	8.00	2,300.62	-4,601.2
02:00 - 02:15	7.50	2,094.67	-3,927.51	14:00 - 14:15	8.00	2,400.69	-4,801.3
02:15 - 02:30	7.50	2,094.17	-3,926.57	14:15 - 14:30	8.00	2,499.28	-4,998.5
02:30 - 02:45	7.50	2,041.69	-3,828.17	14:30 - 14:45	8.00	2,499.53	-4,999.0
02:45 - 03:00	7.50	2,011.69	-3,771.92	14:45 - 15:00	8.00	2,499.61	-4,999.2
03:00 - 03:15	7.50	2,159.08	-4,048.28	15:00 - 15:15	8.00	2,499.55	-4,999.1
03:15 - 03:30	7.50	2,159.06	-4,048.24	15:15 - 15:30	8.00	2,499,84	-4,999.6
03:30 - 03:45	7.50	2,159.01	-4,048.14	15:30 - 15:45	8.00	2,499.51	-4,999.0
03:45 - 04:00	7.50	2,154.23	-4,039.18	15:45 - 16:00	8.00	2,499.20	-4,998.4
04:00 - 04:15	7.50	1,929.80	-3,618,38	16:00 - 16:15	8.00	2,499.55	-4,999.1
04:15 - 04:30	7.50	1,929.99	-3,618.73	16:15 - 16:30	8.00	2,499.67	-4,999.3
04:30 - 04:45	7.50	2,159.02	-4,048.16	16:30 - 16:45	8.00	2,499.46	-4,998.9
04:45 - 05:00	7.50	2,094.15	-3,926.53	16:45 - 17:00	8.00	2,499.66	-4,999.3
05:00 - 05:15	7.50	1,929.62	-3,618.04	17:00 - 17:15	8.00	2,499.47	-4,998.9
05:15 - 05:30	7.50	1,929.73	-3,618.24	17:15 - 17:30	8.00	2,299.75	-4,599.5
05:30 - 05:45	7.50	2,100.62	-3,938.66	17:30 - 17:45	8.00	2,299.75	-4,399.0
05:45 - 06:00	7.50	2,159.17	-4,048.44	17:45 - 18:00	8.00	2,094.85	-4,401.2
06:00 - 06:15	7.50	2.094.68	-3,927.53	18:00 - 18:15	8.00	2,200.11	-4,400.2
06:15 - 06:30	7.50	2,149.18	-4,029.71	18:15 - 18:30	8.00	2,200.11	-4,400.2
06:30 - 06:45	7.50	2,149.39	-4,030.11	18:30 - 18:45	8.00	2,100.05	
06:45 - 07:00	7.50	2,149.84	-4,030.95	18:45 - 19:00	8.00	2,100.03	-4,200.1
07:00 - 07:15	8.00	2,149.64	-4,299.28	19:00 - 19:15	8.00	2,400.11	-4,800.2
07:15 - 07:30	8.00	2,149.56	-4,299.12	19:15 - 19:30	8.00	2,459.30	-4,918.6
07:30 - 07:45	8.00	2,149.56	-4,299.12	19:30 - 19:45			-4,801.9
07:45 - 08:00	8.00	2,149.46			8.00 8.00	2,459.42	-4,918.8
08:00 - 08:15	8.00	2,149.83	-4,298.92 -4,299.66	19:45 - 20:00		2,400.53	-4,801.0
08:15 - 08:30	8.00	2,149.03		20:00 - 20:15	5.00	2,389.73	-2,987.1
08:30 - 08:45	8.00		-4,318.30	20:15 - 20:30	5.00	2,389.15	-2,986.4
08:45 - 09:00	8.00	2,159.99	-4,319.98	20:30 - 20:45	5.00	2,459.11	-3,073.8
09:00 - 09:15	8.00	2,209.02	-4,418.04	20:45 - 21:00	5.00	2,459.40	-3,074.2
09:15 - 09:30	8.00	and the second second	-4,598.48	21:00 - 21:15	5.00	2,529.79	-3,162.2
09:30 - 09:45	8.00	2,389.01	-4,778.02	21:15 - 21:30	5.00	2,500.64	-3,125.8
09:45 - 10:00		2,299.80	-4,599.60	21:30 - 21:45	5.00	2,499.77	-3,124.7
	8.00	2,389.16	and the second sec	21:45 - 22:00	5.00	2,389.57	-2,986.9
10:00 - 10:15	8.00	2,300.26		22:00 - 22:15	5.00	2,499.36	-3,124.2
10:15 - 10:30	8.00	2,389.89		22:15 - 22:30	5.00	2,389.85	-2,987.3
10:30 - 10:45	8.00	2,499.03		22:30 - 22:45	5.00	2,299.81	-2,874.7
10:45 - 11:00	8.00	2,499.07	-4,998.14	22:45 - 23:00	5.00	2,499.11	-3,123.8
11:00 - 11:15	8.00	2,499.36		23:00 - 23:15	5.00	2,159.44	-2,699.3
11:15 - 11:30	8.00	2,499.75		23:15 - 23:30	5.00	2,159.69	-2,699.6
11:30 - 11:45	8.00	2,499.86	-4,999.72	23:30 - 23:45	5.00	2,159.83	-2,699.7
11:45 - 12:00	8.00	2,499.67	-4,999.34	23:45 - 24:00	5.00	2,159.72	-2,699.6



Authorised Signatory

Name

Akhilesh Awasthy

Designation : Director Market Operations



Trading Date Entity ID Portfolio Code : 13-Oct-16 : N1HR0MPL0000 : E1DV0MPL0572 Delivery Date : : : Entity Name : : !

Portfolio Name

14-Oct-16

Mittal Processors Pvt Ltd
 India_Power_Corporation_Limited_(I

REPORT-I

PCL)

	Funds Payin(-) / Payout(+)	-404,365.69
•	Charges	
	> NLDC Application Fees	-4.31
	> CTU Transmission Charges	-30,075.60
	> NLDC Scheduling & Operating Charges - Buy	-176.50
	> NLDC Scheduling & Operating Charges - Sell	0.00
	> STU Transmission Charges	-14,120.00
	> Distribution Charges	0.00
	> Any other Charges	0.00
	> SLDC Scheduling and Operating Charges	-1,000.00
- 1	> ALDC Scheduling and Operating Charges	0.00
8	Fees	-3,530.00
	> Service Tax on Fees	-494.20
	> Swachh Bharat Cess	-17.65
	> Krishi Kalyan Cess	-17.65
-	Total	-453,801.60

Remarks :

- NLDC Application Fee = ₹ 5,000.00 / (No of Successful Portfolios - 1,159).

- Injection CTU Transmission Charges = ₹ 120.90/ MWh.

- Drawal CTU Transmission Charges = ₹ 170.40/ MWh.

- NLDC Scheduling & Operating Charges - Buy = ₹ 1.00 x (Total Traded Buy Qty in MWh)

NLDC Scheduling & Operating Charges - Sell = ₹ 1.00 x (Total Traded Sell Qty in MWh)

- State Transmission/Distribution Charges and Scheduling and Operating Charges are as per the Rate specified in Standing Clearance.





DAILY OBLIGATION SUMMARY REPORT

Daily Trade Report

Period	Qty in MW	Rate/MWh	Amount in ₹	Period	Qty in MW	Rate/MWh	Amount in ₹
00:00 - 00:15	7.50	1,999.84	-3,749.70	12:00 - 12:15	8.00	2,409.25	-4,818.5
00:15 - 00:30	7.50	2,032.27	-3,810.51	12:15 - 12:30	8.00	2,499.47	-4,998.9
00:30 - 00:45	7.50	2,094.81	-3,927.77	12:30 - 12:45	8.00	2,500.04	-5,000.
00:45 - 01:00	7.50	1,989.62	-3,730.54	12:45 - 13:00	8.00	2,500.20	-5,000.4
01:00 - 01:15	7.50	1,989.33	-3,729.99	13:00 - 13:15	8.00	2,499.39	-4,998.3
01:15 - 01:30	7.50	1,989.41	-3,730.14	13:15 - 13:30	8.00	2,409.97	-4,819.9
01:30 - 01:45	7.50	1,989.64	-3,730.58	13:30 - 13:45	8.00	2,389.99	-4,779.9
01:45 - 02:00	7.50	1,989.72	-3,730.73	13:45 - 14:00	8.00	2,409.05	-4,818.
02:00 - 02:15	7,50	1,989.39	-3,730.11	14:00 - 14:15	8.00	2,400.10	-4,800.3
02:15 - 02:30	7.50	1,989.84	-3,730.95	14:15 - 14:30	8.00	2,389.50	-4,779.0
02:30 - 02:45	7.50	2,000.02	-3,750.04	14:30 - 14:45	8.00	2,389.97	-4,779.9
02:45 - 03:00	7.50	2,029,40	-3,805.13	14:45 - 15:00	8.00	2,389.66	-4,779.3
03:00 - 03:15	7.50	2,000.70	-3,751.31	15:00 - 15:15	8.00	2,420.75	-4,841.5
03:15 - 03:30	7.50	2,000.54	-3,751.01	15:15 - 15:30	8.00	2,400.58	-4,801.1
03:30 - 03:45	7.50	2,000.34	-3,750.64	15:30 - 15:45	8.00	2,389.40	-4,778.8
03:45 - 04:00	7.50	2,000.63	-3,751.18	15:45 - 16:00	8.00	2,389.29	-4,778.5
04:00 - 04:15	7.50	1,999.24	-3,748.58	16:00 - 16:15	8.00	2,389.29	-4,778.5
04:15 - 04:30	7.50	2,000.01	-3,750.02	16:15 - 16:30	8.00	2,389.01	-4,778.0
04:30 - 04:45	7.50	2,120.09	-3,975.17	16:30 - 16:45	8.00	2,389,46	-4,778.9
04:45 - 05:00	7.50	2,189.33	-4,104.99	16:45 - 17:00	8.00	2,389.77	-4,779.5
05:00 - 05:15	7.50	2,000.98	-3,751.84	17:00 - 17:15	8.00	2,409.12	-4,818.2
05:15 - 05:30	7.50	2,094.49	-3,927.17	17:15 - 17:30	8.00	2,199.48	-4,398.9
05:30 - 05:45	7.50	2,094.70	-3,927.56	17:30 - 17:45	8.00	2,179.98	-4,359.9
05:45 - 06:00	7.50	2,189.45	-4,105.22	17:45 - 18:00	8.00	2,179.12	-4,358.2
06:00 - 06:15	7.50	2,139.55	-4,011.66	18:00 - 18:15	8.00	2,499.58	-4,999.1
06:15 - 06:30	7.50	2,139.86	-4,012.24	18:15 - 18:30	8.00	2,499.03	-4,998.0
06:30 - 06:45	7.50	2,149.58	-4,030.46	18:30 - 18:45	8.00	2,499.85	-4,999.7
06:45 - 07:00	7.50	2,209.19	-4,142.23	18:45 - 19:00	8.00	2,779.64	-5,559.2
07:00 - 07:15	8.00	2,139.55	-4,279.10	19:00 - 19:15	8.00	3,000.27	-6,000.5
07:15 - 07:30	8.00	2,139.98	-4,279.96	19:15 - 19:30	8.00	2,994.11	-5,988.2
07:30 - 07:45	8.00	2,139.81	-4,279.62	19:30 - 19:45	8.00	2,994.11	-5,559.7
07:45 - 08:00	8.00	2,140.00	-4,280.00	19:45 - 20:00	8.00	2,779.57	-5,559.1
08:00 - 08:15	8.00	2,200.65	-4,401.30	20:00 - 20:15	5.00	2,689.09	-3,361.3
08:15 - 08:30	8.00	2,149.98	-4,299.96	20:15 - 20:30	5.00	2,600.98	
08:30 - 08:45	8.00	2,209.09	-4,418.18	20:30 - 20:45	5.00	2,600.38	-3,251.2
08:45 - 09:00	8.00	2,209.03	-4,418.62	20:45 - 21:00	5.00		-3,250.4
09:00 - 09:15	8.00	2,309.23	-4,618.46	21:00 - 21:15	5.00	2,600.55	-3,250.6
09:15 - 09:30	8.00	2,339.37	-4,678.74	21:15 - 21:30		2,479.87	-3,099.8
09:30 - 09:45	8.00				5.00	2,479.56	-3,099.4
09:45 - 10:00	8.00	2,339.14	-4,678.28 -4,679.10	21:30 - 21:45 21:45 - 22:00	5.00	2,389.83	-2,987.2
10:00 - 10:15	8.00	2,339.55		The second second second		2,389.17	-2,986.4
10:15 - 10:30	8.00	2,339.56		22:00 - 22:15	5.00	2,289.29	-2,861.6
10:15 - 10:30				22:15 - 22:30	5.00	2,269.34	-2,836.6
	8.00	2,369.78		22:30 - 22:45	5.00	2,151.86	-2,689.8
10:45 - 11:00	8.00	2,389.87	-4,779.74	22:45 - 23:00	5.00	2,100.74	-2,625.9
11:00 - 11:15	8.00	2,400.67		23:00 - 23:15	5.00	2,139.04	-2,673.8
11:15 - 11:30	8.00	2,409.62	-4,819.24	23:15 - 23:30	5.00	2,139.54	-2,674.4
11:30 - 11:45	8.00	2,389.91	-4,779.82	23:30 - 23:45	5.00	2,149.08	-2,686.3
11:45 - 12:00	8.00	2,409.66 Total Trade	-4,819.32	23:45 - 24:00	5.00	2,149.03	-2,686.2



X1-28

Authorised Signatory

Name Designation Akhilesh Awasthy
 Director Market Operations



Trading Date Entity ID Portfolio Code 14-Oct-16 N1HR0MPL0000 E1DV0MPL0572 Delivery Date Entity Name Portfolio Name : 15-Oct-16

: Mittal Processors Pvt Ltd

REPORT-I

: India_Power_Corporation_Limited_(I PCL)

	Funds Payin(-) / Payout(+)	-437,144.71
•	Charges	
	> NLDC Application Fees	-4.61
	> CTU Transmission Charges	-30,075.60
	> NLDC Scheduling & Operating Charges - Buy	-176.50
	> NLDC Scheduling & Operating Charges - Sell	0.00
	> STU Transmission Charges	-14,120.00
	> Distribution Charges	0.00
	> Any other Charges	0.00
	> SLDC Scheduling and Operating Charges	-1,000.00
	> ALDC Scheduling and Operating Charges	0.00
•	Fees	-3,530.00
-	> Service Tax on Fees	-494.20
	> Swachh Bharat Cess	-17.65
	> Krishi Kalyan Cess	-17.65
	Total	-486,580.92

Remarks :

- NLDC Application Fee = ₹ 5,000.00 / (No of Successful Portfolios - 1,084).

- Injection CTU Transmission Charges = ₹ 120.90/ MWh.

- Drawal CTU Transmission Charges = ₹ 170.40/ MWh.

- NLDC Scheduling & Operating Charges - Buy = ₹ 1.00 x (Total Traded Buy Qty in MWh)

NLDC Scheduling & Operating Charges - Sell = ₹ 1.00 x (Total Traded Sell Qty in MWh)

- State Transmission/Distribution Charges and Scheduling and Operating Charges are as per the Rate specified in Standing Clearance.





REPORT-1

Daily Trade Report

Period	Qty in MW	Rate/MWh	Amount in ₹	Period	Qty in MW	Rate/MWh	Amount in ₹
00:00 - 00:15	7.50	2,402.56	-4,504.80	12:00 - 12:15	8.00	2,499.41	-4,998.8
00:15 - 00:30	7.50	2,402.60	-4,504_88	12:15 - 12:30	8.00	2,499.82	-4,999.6
00:30 - 00:45	7.50	2,401.88	-4,503.53	12:30 - 12:45	8.00	2,499.87	-4,999.7
00:45 - 01:00	7.50	2,401.17	-4,502.19	12:45 - 13:00	8.00	2,499.68	-4,999.3
01:00 - 01:15	7.50	2,400.31	-4,500.58	13:00 - 13:15	8.00	2,499.23	-4,998.4
01:15 - 01:30	7.50	2,389.60	-4,480.50	13:15 - 13:30	8.00	2,499.04	-4,998.0
01:30 - 01:45	7.50	2,400.75	-4,501.41	13:30 - 13:45	8.00	2,389.56	-4,779.1
01:45 - 02:00	7.50	2,400.56	-4,501.05	13:45 - 14:00	8.00	2,349.81	-4,699.6
02:00 - 02:15	7.50	2,400.42	-4,500.79	14:00 - 14:15	8.00	2,349.55	-4,699.1
02:15 - 02:30	7.50	2,400.55	-4,501.03	14:15 - 14:30	8.00	2,349.93	-4,699.8
02:30 - 02:45	7.50	2,400.73	-4,501.37	14:30 - 14:45	8.00	2,389.30	-4,778.6
02:45 - 03:00	7.50	2,400.81	-4,501.52	14:45 - 15:00	8.00	2,400.41	-4,800.8
03:00 - 03:15	7.50	2,401.36	-4,502.55	15:00 - 15:15	8.00	2,499.16	-4,998.3
03:15 - 03:30	7.50	2,401.52	-4,502.85	15:15 - 15:30	8.00	2,499.27	-4,998.5
03:30 - 03:45	7.50	2,401.47	-4,502.76	15:30 - 15:45	8.00	2,499.07	-4,998.1
03:45 - 04:00	7.50	2,401.61	-4,503.02	15:45 - 16:00	8.00	2,499.48	-4,998.9
04:00 - 04:15	7.50	2,359.88	-4,424.78	16:00 - 16:15	8.00	2,509.33	-5,018.6
04:15 - 04:30	7.50	2,359.85	-4,424.72	16:15 - 16:30	8.00	2,509.65	-5,019.3
04:30 - 04:45	7.50	2,379.70	-4,461.94	16:30 - 16:45	8.00	2,509.76	-5,019.5
04:45 - 05:00	7.50	2,379.69	-4,461.92	16:45 - 17:00	8.00	2,529.13	-5.058.2
05:00 - 05:15	7.50	2,339.05	-4,385.72	17:00 - 17:15	8.00	2,779.30	-5,558.6
05:15 - 05:30	7.50	2,359.73	-4,424.49	17:15 - 17:30	8.00	2,689.27	-5,378.5
05:30 - 05:45	7.50	2,400.04	-4,500.08	17:30 - 17:45	8.00	2,499.30	-4,998.6
05:45 - 06:00	7.50	2,456.41	-4,605.77	17:45 - 18:00	8.00	2,400.29	-4,800.5
06:00 - 06:15	7.50	2,236.22	-4,192.91	18:00 - 18:15	8.00	2,599.60	-5,199.2
06:15 - 06:30	7.50	2,329.12	-4,367.10	18:15 - 18:30	8.00	2,599.02	-5,198.0
06:30 - 06:45	7.50	2,329.68	-4,368.15	18:30 - 18:45	8.00	2,599.00	-5,198.0
06:45 - 07:00	7.50	2,339.27	-4,386.13	18:45 - 19:00	8.00	2,599.75	-5,199.5
07:00 - 07:15	8.00	2,329.13	-4,658.26	19:00 - 19:15	8.00	2,999.34	-5,998.6
07:15 - 07:30	8.00	2,299.38	-4,598.76	19:15 - 19:30	8.00	2,999.47	-5,998.9
07:30 - 07:45	8.00	2,329.02	-4,658.04	19:30 - 19:45	8.00	2,999.35	-5,998.7
07:45 - 08:00	8.00	2,329.08	-4,658.16	19:45 - 20:00	8.00	2,998.78	-5,997.5
08:00 - 08:15	8.00	2,199.46	-4,398.92	20:00 - 20:15	5.00	2,998.07	-3,747.5
08:15 - 08:30	8.00	2,329.27	-4,658.54	20:15 - 20:30	5.00	2,749.67	-3,437.0
08:30 - 08:45	8.00	2,329.56	-4,659.12	20:30 - 20:45	5.00	2,994.24	-3,742.8
08:45 - 09:00	8.00	2,339.36	-4,678.72	20:45 - 21:00	5.00	2,779.39	-3,474.2
09:00 - 09:15	8.00	2,329.18	-4,658.36	21:00 - 21:15	5.00	2,749.75	-3,437.1
09:15 - 09:30	8.00	2,339.08	-4,678.16	21:15 - 21:30	5.00	2,779.44	-3,474.3
09:30 - 09:45	8.00	2,339.21	-4,678.42	21:30 - 21:45	5.00	2,779.17	-3,473.9
09:45 - 10:00	8.00	2,339.71	-4,679.42	21:45 - 22:00	5.00	2,749.02	-3,436.2
10:00 - 10:15	8.00	2,339.64	-4,679.28	22:00 - 22:15	5.00	2,743.02	-3,376.5
10:15 - 10:30	8.00	2,339.93	-4,679.86		5.00	2,700.62	-3,375.7
10:30 - 10:45	8.00	2,339.93	-4,679.34	22:15 - 22:30 22:30 - 22:45	5.00	2,601.69	-3,375.7
10:45 - 11:00	8.00	2,339.98	-4,679.96	2	5.00	2,501.09	
		1 1 1 1 1 1 1 1 1 1 1 1 1 1 1 1 1 1 1		22:45 - 23:00	1.20		-3,128.9
11:00 - 11:15	8.00 8.00	2,400.36	-4,800.72	23:00 - 23:15	5.00	2,500.47	-3,125.5
11:15 - 11:30		2,499.41	-4,998.82	23:15 - 23:30	5.00	2,500.42	-3,125.5
11:30 - 11:45	8.00	2,499.51	-4,999.02	23:30 - 23:45	5.00	2,501.09	-3,126.3
11:45 - 12:00	8.00	2,499.82	-4,999.64 e (Buy + Sell) MWh	23:45 - 24:00	5.00 176.5000	2,501.24	-3,126.5



Name

: Akhilesh Awasthy Designation : Director Market Operations





Trading Date Entity ID Portfolio Code

15-Oct-16
 N1HR0MPL0000
 E1DV0MPL0572

Delivery Date : 16-Oct-16 Entity Name : Mittal Proc

Portfolio Name

- : Mittal Processors Pvt Ltd
- : India_Power_Corporation_Limited_(I PCL)

	Funds Payin(-) / Payout(+)	-410,425.06
9	Charges	
	> NLDC Application Fees	-4.60
	> CTU Transmission Charges	-30,075.60
	> NLDC Scheduling & Operating Charges - Buy	-176.50
	> NLDC Scheduling & Operating Charges - Sell	0.00
	> STU Transmission Charges	-14,120.00
	> Distribution Charges	0.00
	> Any other Charges	0.00
	> SLDC Scheduling and Operating Charges	-1,000.00
	> ALDC Scheduling and Operating Charges	0.00
	Fees	-3,530.00
	> Service Tax on Fees	-494.20
	> Swachh Bharat Cess	-17.65
	> Krishi Kalyan Cess	-17.65
	Total	-459,861.26

Remarks :

- NLDC Application Fee = ₹ 5,000.00 / (No of Successful Portfolios - 1,088).

- Injection CTU Transmission Charges = ₹ 120.90/ MWh.

- Drawal CTU Transmission Charges = ₹ 170.40/ MWh.

- NLDC Scheduling & Operating Charges - Buy = ₹ 1.00 x (Total Traded Buy Qty in MWh)

NLDC Scheduling & Operating Charges - Sell = ₹ 1.00 x (Total Traded Sell Qty in MWh)

- State Transmission/Distribution Charges and Scheduling and Operating Charges are as per the Rate specified in Standing Clearance.

- Trade details displayed on the next page Annexure A.



REPORT - I