

West Bengal State Electricity. Distribution: Kompany Ltd.

Marcoll		VIDYO	т вназ п 033-	WAN,7TH -2334-5	FLOOR 848 ,	OFFI , BLO Fax: 0	CE OF TH CR - DJ, 33-2334-	HE CH	DELLOTE IEF ENGINE DR - II , , Email:	EER (PTP CE SALTLAKE	LL) , PIN- 7	00091	
Consumer ID: Installation M/s DPSC Ltc Excellence 3, Block-EP, Salt Lake Ci Pin - 700093 Country:Ind	No:186650 Flot No. ty, Kolkata	X-1,2 6	Bill Bill Pres Prev Serv BILL	ious Re ice At: No:PTI	e:11. de:JUI ding I ading J.K.	07.201 N,2019 Date:30 Date:(NAGAR,	9 0.06.20 01.06.20	19 019		Supply Contrac PF: LF%:	Of indus	(KV) : d (KVA	220.00):10000.
Meter No S	DC0001	Туре	TOD	мс	1	MF		Loss	Factor	1	Net M	F :	1.00
Meter Reading			'AH	- T	1	-	00	WH	1 5 K C.	1			
Time	Normal	Peak		Off-pea	ak N	ormal	Peak	WH	Off-peak	Normal	Peak		of MD
Present	0.000	0.000		0.000	-	-000	0.000	100	0.000	0.000	0.00		0.000
Previous	0.000	0.000		0.000		000	0.000		0.000	0.000	0.00		0.000
	\$1900.00m			TO THE STATE OF	7.	CONTRACTOR OF THE PARTY OF THE	1.000		1.000	Est lein	100		
Reading Advance * Ne MF	0.000	0.000	AH	0.000	0.	000	0.000	WH	0.000	0.000	0.00	O 0	0,000
Energy Charg	9			Normal		Peak		Off-	peak	Energy/	Min	10	00
	C(p/KWH)		-	554.02		554.0	12	554.		-	on EC(Rs	1.00	.00
_	.F.Reb(-)/S	Sur(+)(9	onEC)	352.02		227.1		554.	74	4 12 36	(110	0.	.00
-	.F.Reb(-)(p			Chillian to	V. regional	7. 5.507A 1	normal day	PAUL .	PROFILE.	Addl.EC	(Rs.)	n	00
	WH			0.00		0.00	100	0.00		Total E		100	00
EC Amount F	s.			0.00		0.00	-2363	0.00		A STATE OF THE STA	- New York		
Chargeable I	F			0.00	1000	0.00		0.00		THE P			
PF F	s.							1	Contract of	100			
Demand Charg	е					T. LE-L		-11	- 13	*Demand	Charge	0	.00
Rate 1	ormal(Rs/KV	A/month	1)							Addl.DC			.00
Chargeable 1				10000.	00		The state		W. 77 - 2 - 1	Total D			.00
2	ddl.KVA			0.00						Reb on D			
Rebate(-)/Su	charge (+)	(Rs.)						_	9 12/21	111/4	10 8 10		TIN
LF Reb(-)/Suz	(+)								77 5	TO ME TO	- 11 de -	0.0	00
PF Reb(-)/Su	(+)									Balleti.		0.0	00
MVCA Charges	@23 Paise/F	CWH			CHAPTER.			71				0.0	00
###Government						00-000 HL (000-000)			1				
## Other Arre	THE TOP DISTRIBUTED OF	KIND I				17 34	100					0.0	0
Electricity I	outy			- Control of the Cont	-0.7%					1 1 7 1 1	(a) (a)		
EDIM Units				%On Ne		7.11	15.00	0		Net ED(Rs	2017	0.0	0
EDCOM Units			-	%On Ne			17.50	0		Exemption			
EDFUR Units				%On Ne		100	5.00	1 1 1		#Arrear E		0.0	0
ED DOM Units		-		%On Ne	t char	ge	15.00	0		ED Adjust			
Orban Ob		14 1-		1						Total ED(KS.)	0.0	0
Other Charges		ing (R		0.4.0.		_		11.	mat Ban C	unrort V-	nth (n-1	1	
Rental of Met				2400.0	U			\dashv	ue Date :	Current Month(Rs)			
Transformer Rental + GST E.C adjustment			0.00		The	TO S	\rightarrow	ue Date : utstanding	Amount/p	s.): #	1	15.07.	
D.C adjustmer	Van de la constant de	100		MET \$385			-	$\rightarrow 1$	djustment				
Other adjustm		-						\neg	djustment			E	
LPSC Charges				0.00				_	ayable by				240
Adjusted Amou	nt			0.00			N 7534		ayable Aft				240
Fimely Paymer	4 - 10 N 10 10 10 10 10 10 10 10 10 10 10 10 10			0.00		100							2-10
-Addl LF Reba		ly Pavi	1 1 20 1	0.00			E.S.	Pa	ayable by	DueDate			
				Nil			1 1 2 A E						
rotal Timely	Payment Ren	ace	- 0	NIL									

Superintending Engineer/Divisional Engineer

For and on behalf Of West Bengal State Electricity Distribution Company Limited

ATO ORATION (Sell Take City

*Demand Charge includes interruption benefit of 00:00:00 hours

Total Energy in KWH = 0.000



DAILY OBLIGATION SUMMARY REPORT

Trading Date

: 1-Jun-19

Delivery Date

: 2-Jun-19

Entity ID Portfolio Code : E1WB0IPC0000 : E1WB0IPC0002 Entity Name Portfolio Name : IPCL Power Trading Private Limited : India_Power_Corporation_Ltd_(Form

erly_DPSC_Ltd)

-494,980.5	Funds Payin(-) / Payout(+)			
	Charges			
-8.0	> NLDC Application Fees			
-57,196.8	> CTU Transmission Charges			
-192.0	> NLDC Scheduling & Operating Charges - Buy			
0.0	> NLDC Scheduling & Operating Charges - Sell			
-15,360.0	> STU Transmission Charges			
0.0	> Distribution Charges			
0.0	> Any other Charges			
-1,000.0	> SLDC Scheduling and Operating Charges			
0.0	> ALDC Scheduling and Operating Charges			
-3,840.0	Fees			
-691.2	> IGST			
0.0	> SGST			
0.0	> CGST			
0.0	> UTGST			
-573,268.5	Total			

- NLDC Application Fee = ₹ 5,000.00 / (No of Successful Portfolios 624).
- Injection CTU Transmission Charges = ₹ 174.10/ MWh.
- Drawal CTU Transmission Charges = ₹ 297.90/ MWh.
- NLDC Scheduling & Operating Charges Buy = ₹ 1.00 x (Total Traded Buy Qty in MWh) NLDC Scheduling & Operating Charges Sell = ₹ 1.00 x (Total Traded Sell Qty in MWh)
- State Transmission/Distribution Charges and Scheduling and Operating Charges are as per the Rate specified in Standing Clearance.
- Trade details displayed on the next page Annexure A.

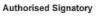




DAILY OBLIGATION SUMMARY REPORT

Daily Trade Report

Period	Qty in MW	Rate/MWh	Amount in ₹	Period	Qty in MW	Rate/MWh	Amount in ₹
00:00 - 00:15	6.00	3,715.57	-5,573.36	12:00 - 12:15	10.00	1,999.90	-4,999.75
00:15 - 00:30	6.00	3,663.81	-5,495.72	12:15 - 12:30	10.00	2,061.73	-5,154.33
00:30 - 00:45	6.00	3,663.55	-5,495.33	12:30 - 12:45	10.00	2,249.01	-5,622.53
00:45 - 01:00	6.00	3,663.04	-5,494.56	12:45 - 13:00	10.00	1,999.76	-4,999.40
01:00 - 01:15	6.00	3,439.34	-5,159.01	13:00 - 13:15	8.00	1,999.85	-3,999.70
01:15 - 01:30	6.00	3,189.75	-4,784.63	13:15 - 13:30	8.00	2,176.96	-4,353.9
01:30 - 01:45	6.00	2,999.44	-4,499.16	13:30 - 13:45	8.00	2,249.01	-4,498.0
01:45 - 02:00	6.00	2,844.87	-4,267.31	13:45 - 14:00	8.00	2,249.59	-4,499.18
02:00 - 02:15	6.00	2,909.09	-4,363.64	14:00 - 14:15	8.00	2,256.51	-4,513.0
02:15 - 02:30	6.00	2,909.67	-4,364.51	14:15 - 14:30	8.00	2,511.77	-5,023.54
02:30 - 02:45	6.00	2,777.41	-4,166.12	14:30 - 14:45	8,00	2,799.28	-5,598.56
02:45 - 03:00	6.00	2,665,17	-3,997.76	14:45 - 15:00	8,00	2,819.51	-5,639,02
03:00 - 03:15	6.00	2,402.89	-3,604.34	15:00 - 15:15	8.00	2,909.37	-5,818.74
03:15 - 03:30	6.00	2,300.70	-3,451.05	15:15 - 15:30	8.00	3,050.24	-6,100.48
03:30 - 03:45	6.00	2,255.57	-3,383.36	15:30 - 15:45	8.00	3,169.04	-6,338.08
03:45 - 04:00	6,00	2,300.12	-3,450.18	15:45 - 16:00	8.00	3,053,22	-6,106.44
04:00 - 04:15	6.00	2,747.56	-4,121.34	16:00 - 16:15	8.00	2,887.97	-5,775.94
04:15 - 04:30	6.00	2,700.76	-4,051.14	16:15 - 16:30	8.00	2,850.89	-5,701.78
04:30 - 04:45	6.00	2,630.77	-3,946.16	16:30 - 16:45	8.00	2,850.12	-5,700.24
04:45 - 05:00	6.00	2,546.92	-3,820.38	16:45 - 17:00	8.00	2,363.24	-4,726.48
05:00 - 05:15	6.00	2,909.16	-4,363.74	17:00 - 17:15	10.00	2,819.50	-7,048.75
05:15 - 05:30	6,00	2,909.00	-4,363.50	17:15 - 17:30	10.00	2,700.45	-6,751.13
05:30 - 05:45	6.00	2,600.71	-3,901.07	17:30 - 17:45	10.00	2,199.29	-5,498.23
05:45 - 06:00	6.00	2,366.55	-3,549.83	17:45 - 18:00	10.00	2,020,86	-5,052.15
06:00 - 06:15	6.00	2,716.83	-4,075.25	18:00 - 18:15	10.00	1,171.18	-2,927.95
06:15 - 06:30	6.00	2,364.90	-3,547.35	18:15 - 18:30	10.00	1,199.32	-2,998.30
06:30 - 06:45	6.00	2,300.44	-3,450.66	18:30 - 18:45	10.00	1,614.93	-4,037.33
06:45 - 07:00	6.00	2,460.52	-3,690.78	18:45 - 19:00	10.00	2,793.36	-6,983.40
07:00 - 07:15	8.00	1,814.72	-3,629.44	19:00 - 19:15	10.00	2,715.71	-6,789.28
07:15 - 07:30	8.00	1,999.98	-3,999,96	19:15 - 19:30	10.00	2,819.53	-7,048.83
07:30 - 07:45	8.00	1,999.23	-3,998.46	19:30 - 19:45	10.00	2,909.93	-7,274.83
07:45 - 08:00	8.00	1,761.97	-3,523.94	19:45 - 20:00	10.00	3,152.27	-7,880.68
08:00 - 08:15	8.00	1,603.89	-3,207.78	20:00 - 20:15	10.00	3,377.44	-8,443.60
08:15 - 08:30	8.00	1,600.84	-3,201.68	20:15 - 20:30	10,00	3,425.11	-8,562.78
08:30 - 08:45	8.00	1,590.74	-3,181.48	20:30 - 20:45	10.00	3,566.18	-8,915.45
08:45 - 09:00	8.00	1,604.26	-3,208.52	20:45 - 21:00	10.00	3,582.28	-8,955.70
09:00 - 09:15	10.00	1,599.51	-3,998.78	21:00 - 21:15	10.00	3,663.05	-9,157.63
09:15 - 09:30	10.00	1,600.37	-4,000.93	21:15 - 21:30	10.00	3,663.94	-9,159.85
09:30 - 09:45	10.00	1,750.17	-4,375.43	21:30 - 21:45	10.00	3,698.51	-9,246.28
09:45 - 10:00	10.00	1,761.60	-4,404.00	21:45 - 22:00	10.00	3,770.03	-9,425.08
10:00 - 10:15	10.00	1,799.19		22:00 - 22:15	6.00	3,663.57	-5,495.36
10:15 - 10:30	10.00	1,799.37	-4,498.43	22:15 - 22:30	6.00	3,950.23	-5,925.35
10:30 - 10:45	10.00	1,799.82	-4,499.55		6.00	4,060.01	-6,090.02
10:45 - 11:00	10.00	1,799.86	-4,499.65	22:45 - 23:00	6.00	4,175.17	-6,262.76
11:00 - 11:15	10.00	1,800.55	-4,501.38	23:00 - 23:15	6.00	4,175.17	
11:15 - 11:30	10.00	1,999.17	-4,997.93	23:15 - 23:30	6,00	3,959.23	-6,212.87 -5,938.85
11:30 - 11:45	10.00	1,999.17	OF THE RESIDENCE OF THE PARTY O	The state of the s	6.00	3,720.70	
11:45 - 12:00	10.00		-4,998.88	23:30 - 23:45			-5,581.05
11.45 - 12.00	10.00	1,999.23	-4,998.08 e (Buy + Sell) MWh	23:45 - 24:00	6.00 192.0000	3,663.08	-5,494.62 -494,980.57



Sector-V Salt Lake City Kolkata-700 091

Name : Akhilesh Awasthy
Designation : Director Market Operations

^{**} This is a computer generated report.



DAILY OBLIGATION SUMMARY REPORT

Trading Date

: 2-Jun-19

Delivery Date

: 3-Jun-19

Entity ID Portfolio Code : E1WB0IPC0000 : E1WB0IPC0002 Entity Name Portfolio Name : IPCL Power Trading Private Limited : India_Power_Corporation_Ltd_(Form

erly_DPSC_Ltd)

•	Funds Payin(-) / Payout(+)	-688,422.86
	Charges	
	> NLDC Application Fees	-7.45
	> CTU Transmission Charges	-70,304.40
	> NLDC Scheduling & Operating Charges - Buy	-200,00*
	> NLDC Scheduling & Operating Charges - Sell	0.00
	> STU Transmission Charges	-18,880.00
	> Distribution Charges	0.00
	> Any other Charges	0.00
	> SLDC Scheduling and Operating Charges	-1,000.00
	> ALDC Scheduling and Operating Charges	0.00
•	Fees	-4,720.00
	> IGST	-849.60
	> SGST	0.00
	> CGST	0.00
	> UTGST	0.00
•	Total	-784,384.31

- NLDC Application Fee = ₹ 5,000.00 / (No of Successful Portfolios 671).
- Injection CTU Transmission Charges = ₹ 174.10/ MWh.
- Drawal CTU Transmission Charges = ₹ 297.90/ MWh.
- NLDC Scheduling & Operating Charges Buy = ₹ 1.00 x (Total Traded Buy Qty in MWh) NLDC Scheduling & Operating Charges Sell = ₹ 1.00 x (Total Traded Sell Qty in MWh)
- * Max Charges applied
- State Transmission/Distribution Charges and Scheduling and Operating Charges are as per the Rate specified in Standing Clearance.
- Trade details displayed on the next page Annexure A.





DAILY OBLIGATION SUMMARY REPORT

Daily Trade Report

Period	Qty in MW	Rate/MWh	Amount in ₹	Period	Qty in MW	Rate/MWh	Amount in ₹
00:00 - 00:15	3.00	3,619.44	-2,714.58	12:00 - 12:15	14.00	2,819.77	-9,869.20
00:15 - 00:30	3.00	3,578.69	-2,684.02	12:15 - 12:30	14.00	2,850.92	-9,978.22
00:30 - 00:45	3.00	3,376.41	-2,532.31	12:30 - 12:45	14.00	2,884.84	-10,096.94
00:45 - 01:00	3.00	3,151.59	-2,363.69	12:45 - 13:00	14.00	2,834.70	-9,921.45
01:00 - 01:15	3,00	3,151.21	-2,363.41	13:00 - 13:15	12.00	2,174.31	-6,522.93
01:15 - 01:30	3.00	3,082.54	-2,311.91	13:15 - 13:30	12.00	2,249.31	-6,747.93
01:30 - 01:45	3.00	2,581.25	-1,935.94	13:30 - 13:45	12.00	2,700.77	-8,102.31
01:45 - 02:00	3.00	2,175.47	-1,631.60	13:45 - 14:00	12.00	2,850.99	-8,552.97
02:00 - 02:15	3,00	2,130.83	-1,598.12	14:00 - 14:15	12.00	2,800.53	-8,401.59
02:15 - 02:30	3.00	1,999.11	-1,499.33	14:15 - 14:30	12.00	2,909.68	-8,729.04
02:30 - 02:45	3.00	1,749.95	-1,312.46	14:30 - 14:45	12.00	3,439.10	-10,317.30
02:45 - 03:00	3,00	2,000.14	-1,500.11	14:45 - 15:00	12.00	3,549.46	-10,648.38
03:00 - 03:15	3.00	2,070.10	-1,552.58	15:00 - 15:15	12.00	3,549.43	-10,648.29
03:15 - 03:30	3,00	1,763.39	-1,322.54	15:15 - 15:30	12.00	3,619.94	-10,859.82
03:30 - 03:45	3,00	1,799.18	-1,349.39	15:30 - 15:45	12.00	3,717.76	-11,153.28
03:45 - 04:00	3.00	1,749.57	-1,312.18	15:45 - 16:00	12.00	3,820.12	-11,460.36
04:00 - 04:15	3.00	1,700.62	-1,275.47	16:00 - 16:15	12.00	4,000.53	-12,001.59
04:15 - 04:30	3.00	1,500.47	-1,125.35	16:15 - 16:30	12.00	3,717.07	-11,151.21
04:30 - 04:45	3.00	1,979.75	-1,484.81	16:30 - 16:45	12.00	3,300.20	-9,900.60
04:45 - 05:00	3,00	1,643.39	-1,232.54	16:45 - 17:00	12.00	2,405.27	-7,215.81
05:00 - 05:15	3,00	2,070.18	-1,552,64	17:00 - 17:15	14.00	3,099.52	-10,848.32
05:15 - 05:30	3.00	1,749.81	-1,312.36	17:15 - 17:30	14.00	2,877.70	-10,071.95
05:30 - 05:45	3.00	1,730.10	-1,297.58	17:30 - 17:45	14.00	2,810.89	-9,838.12
05:45 - 06:00	3,00	1,699.14	-1,274.36	17:45 - 18:00	14.00	2,800.13	-9,800,46
06:00 - 06:15	8.00	2,249.39	-4,498.78	18:00 - 18:15	14.00	1,099.57	-3,848.50
06:15 - 06:30	8.00	2,022.07	-4,044.14	18:15 - 18:30	14.00	1,099,90	-3,849.65
06:30 - 06:45	8.00	1,868.76	-3,737.52	18:30 - 18:45	14.00	2,101.78	-7,356.23
06:45 - 07:00	8.00	1,858.79	-3,717.58	18:45 - 19:00	14.00	2,909.06	-10,181.71
07:00 - 07:15	8.00	1,773.45	-3,546.90	19:00 - 19:15	14.00	2,909.93	-10,184.76
07:15 - 07:30	8.00	1,999.19	-3,998.38	19:15 - 19:30	14.00	3,000.55	-10,501.93
07:30 - 07:45	8.00	1,662.62	-3,325.24	19:30 - 19:45	14.00	3,299.39	-11,547.87
07:45 - 08:00	8.00	1,499.62	-2,999.24	19:45 - 20:00	14.00	3,499.37	-12,247.80
08:00 - 08:15	8.00	1,599.23	-3,198.46	20:00 - 20:15	14.00	3,663.99	-12,823.97
08:15 - 08:30	8.00	1,499.32	-2,998.64	20:15 - 20:30	14.00	3,698.93	-12,946.26
08:30 - 08:45	8.00	1,249.75	-2,499.50	20:30 - 20:45	14.00	3,717.85	-13,012.48
08:45 - 09:00	8.00	1,603.85	-3,207.70	20:45 - 21:00	14.00	3,869.83	-13,544.41
09:00 - 09:15	14.00	2,185.69	-7,649.92	21:00 - 21:15	14.00	3,717.02	-13,009.57
09:15 - 09:30	14.00	2,363.30	-8,271.55	21:15 - 21:30	14.00	3,799.69	-13,298.92
09:30 - 09:45	14.00	2,884.29	-10,095.02	21:30 - 21:45	14.00	3,993.72	-13,978.02
09:45 - 10:00	14.00	2,884.54	-10,095.89	21:45 - 22:00	14.00	4,019.98	-14,069.93
10:00 - 10:15	14.00	2,249.74	-7,874.09		10.00	3,829.04	-9,572,60
10:15 - 10:30	14.00	2,819.04	-9,866.64	22:15 - 22:30	10.00	4,641.80	-11,604.50
10:30 - 10:45	14.00	2,680.13	-9,380.46	22:30 - 22:45	10.00	4,889.31	-12,223.28
10:45 - 11:00	14.00	2,800.28	-9,800.98	22:45 - 23:00	10.00	4,389.70	-10,974.25
11:00 - 11:15	14.00	2,819.05	-9,866.68	23:00 - 23:15	10.00	4,648.80	-11,622,00
11:15 - 11:30	14.00	2,819.26	-9,867.41	23:15 - 23:30	10.00	4,213.77	-10,534,43
11:30 - 11:45	14.00	2,600.22	-9,100.77	23:30 - 23:45	10.00	3,777.54	-9,443.85
11:45 - 12:00	14.00	2,819.75	-9,869.13	23:45 - 24:00	10.00	3,663.24	-9,158.10
			ReQBuy + Sell) MWh	A CONTRACTOR OF THE PARTY OF TH	236,0000	110 40 20 20 20 20 20 20 20 20 20 20 20 20 20	-688,422.86

Authorised Signatory

Name

Sector-V Salt Lake City Kolkata-700 091

: Akhilesh Awasthy

Designation

^{**} This is a computer generated report.



DAILY OBLIGATION SUMMARY REPORT

Trading Date

: 3-Jun-19

Delivery Date

: 4-Jun-19

Entity ID Portfolio Code

E1WB0IPC0000 : E1WB0IPC0002 Entity Name Portfolio Name

: IPCL Power Trading Private Limited : India_Power_Corporation_Ltd_(Form erly_DPSC_Ltd)

	Funds Payin(-) / Payout(+)	-702,234.96
•	Charges	
	> NLDC Application Fees	-7.34
	> CTU Transmission Charges	-82,220.40
	> NLDC Scheduling & Operating Charges - Buy	-200.00*
	> NLDC Scheduling & Operating Charges - Sell	0.00
	> STU Transmission Charges	-22,080,00
	> Distribution Charges	0.00
	> Any other Charges	0.00
	> SLDC Scheduling and Operating Charges	-1,000.00
	> ALDC Scheduling and Operating Charges	0.00
•	Fees	-5,520.00
	> IGST	-993.60
	> SGST	0.00
	> CGST	0.00
	> UTGST	0.00
	Total	-814,256.30

Remarks:

- NLDC Application Fee = ₹ 5,000.00 / (No of Successful Portfolios 681).
- Injection CTU Transmission Charges = ₹ 174.10/ MWh.
- Drawal CTU Transmission Charges = ₹ 297.90/ MWh.
- NLDC Scheduling & Operating Charges Buy = ₹ 1.00 x (Total Traded Buy Qty in MWh)

NLDC Scheduling & Operating Charges - Sell = ₹ 1.00 x (Total Traded Sell Qty in MWh)

- * Max Charges applied
- State Transmission/Distribution Charges and Scheduling and Operating Charges are as per the Rate specified in Standing Clearance.
- Trade details displayed on the next page Annexure A.





DAILY OBLIGATION SUMMARY REPORT

Daily Trade Report

Period	Qty in MW	Rate/MWh	Amount in ₹	Period	Qty in MW	Rate/MWh	Amount in ₹
00:00 - 00:15	10.00	3,170.77	-7,926.93	12:00 - 12:15	14.00	2,800.33	-9,801.16
00:15 - 00:30	10.00	3,150.31	-7,875.78	12:15 - 12:30	14.00	2,800.19	-9,800.67
00:30 - 00:45	10.00	3,017.94	-7,544.85	12:30 - 12:45	14.00	2,834.94	-9,922.29
00:45 - 01:00	10.00	2,807.60	-7,019.00	12:45 - 13:00	14.00	2,800.80	-9,802.80
01:00 - 01:15	10.00	2,600.69	-6,501.73	13:00 - 13:15	12.00	2,500.10	-7,500.30
01:15 - 01:30	10.00	2,600.33	-6,500.83	13:15 - 13:30	12.00	2,249.51	-6,748.53
01:30 - 01:45	10.00	2,500.11	-6,250.28	13:30 - 13:45	12.00	2,249.82	-6,749.46
01:45 - 02:00	10.00	2,320.35	-5,800.88	13:45 - 14:00	12.00	2,499.44	-7,498.32
02:00 - 02:15	10.00	2,250.78	-5,626.95	14:00 - 14:15	12.00	2,500.17	-7,500.51
02:15 - 02:30	10.00	2,255.51	-5,638.78	14:15 - 14:30	12.00	2,500.49	-7,501.47
02:30 - 02:45	10.00	1,850.20	-4,625.50	14:30 - 14:45	12.00	2,834.93	-8,504.79
02:45 - 03:00	10.00	2,150.09	-5,375.23	14:45 - 15:00	12.00	3,151.38	-9,454.14
03:00 - 03:15	8.00	2,250.43	-4,500.86	15:00 - 15:15	12.00	3,109.20	-9,327.60
03:15 - 03:30	8.00	1,499.59	-2,999.18	15:15 - 15:30	12.00	3,100.77	-9,302.31
03:30 - 03:45	8.00	1,340.77	-2,681.54	15:30 - 15:45	12.00	3,170.94	-9,512.82
03:45 - 04:00	8.00	1,196.84	-2,393.68	15:45 - 16:00	12.00	3,109.86	-9,329.58
04:00 - 04:15	8.00	1,423.05	-2,846.10	16:00 - 16:15	12.00	3,109.89	-9,329.67
04:15 - 04:30	8.00	1,196.64	-2,393.28	16:15 - 16:30	12.00	3,050.58	-9,151.74
04:30 - 04:45	8.00	1,196.63	-2,393.26	16:30 - 16:45	12.00	2,999.33	-8,997.99
04:45 - 05:00	8.00	1,196.53	-2,393.06	16:45 - 17:00	12.00	2,200.09	-6,600.27
05:00 - 05:15	8.00	1,499.34	-2,998.68	17:00 - 17:15	14.00	2,700.99	-9,453.47
05:15 - 05:30	8.00	1,352.54	-2,705.08	17:15 - 17:30	14.00	2,500.30	-8,751.05
05:30 - 05:45	8.00	1,196.53	-2,393.06	17:30 - 17:45	14.00	2,500.60	-8,752.10
05:45 - 06:00	8.00	1,135.31	-2,270.62	17:45 - 18:00	14.00	2,563.77	-8,973.20
06:00 - 06:15	8.00	1,196.25	-2,392.50	18:00 - 18:15	14.00	2,909.16	-10,182.06
06:15 - 06:30	8.00	1,196.05	-2,392.10	18:15 - 18:30	14.00	2,909.25	-10,182.38
06:30 - 06:45	8.00	1,122.41	-2,244.82	18:30 - 18:45	14.00	2,909.41	-10,182.94
06:45 - 07:00	8.00	1,090.77	-2,181.54	18:45 - 19:00	14.00	2,909.43	-10,183.01
07:00 - 07:15	10.00	1,049.28	-2,623,20	19:00 - 19:15	14.00	2,909.85	-10,184.48
07:15 - 07:30	10.00	1,058,21	-2,645.53	19:15 - 19:30	14.00	2,999.18	-10,497.13
07:30 - 07:45	10.00	1,049.26	-2,623.15	19:30 - 19:45	14.00	3,151.88	-11,031.58
07:45 - 08:00	10.00	1,049.66	-2,624.15	19:45 - 20:00	14.00	3,399.24	-11,897.34
08:00 - 08:15	10,00	999.87	-2,499.68	20:00 - 20:15	14.00	3,439.24	-12,037,34
08:15 - 08:30	10,00	1,049.28	-2,623.20	20:15 - 20:30	14.00	3,432,16	-12,012.56
08:30 - 08:45	10.00	1,049.77	-2,624.43	20:30 - 20:45	14.00	3,439.38	-12,037.83
08:45 - 09:00	10.00	1,196.43	-2,991.08	20:45 - 21:00	14.00	3,499.23	-12,247.31
09:00 - 09:15	14.00	1,499.16	-5,247.06	21:00 - 21:15	14.00	3,439,62	-12,038.67
09:15 - 09:30	14.00	1,892.74	-6,624.59	21:15 - 21:30	14.00	3,500.62	-12,252.17
09:30 - 09:45	14.00	2,249.29	-7,872.52	21:30 - 21:45	14.00	3,566.75	-12,483.63
09:45 - 10:00	14.00	2,299.18	-8,047.13	21:45 - 22:00	14.00	3,619.80	-12,669.30
10:00 - 10:15	14.00	1,999.20	U. 00 - 10 - 10 - 10 - 10 - 10 - 10 - 10	22:00 - 22:15	10.00	3,619.03	-9,047.58
10:15 - 10:30	14.00	2,249.88	-7,874.58	22:15 - 22:30	10.00	3,832.16	-9,580.40
10:30 - 10:45	14.00	2,500.21	-8,750.74	22:30 - 22:45	10.00	3,800.87	-9,502.18
10:45 - 11:00	14.00	2,502.54	-8,758.89	22:45 - 23:00	10.00	3,717.11	-9,292.78
11:00 - 11:15	14.00	2,819.34	-9,867.69	23:00 - 23:15	10.00	3,500.86	-8,752.15
11:15 - 11:30	14.00	2,834.41	-9,920.44	23:15 - 23:30	10.00	3,439.99	-8,599.98
11:30 - 11:45	14.00	2,884.22	-10,094.77	23:30 - 23:45	10.00	3,399.42	-8,498.55
11:45 - 12:00	14.00	2,900.08	-10,150.28	23:45 - 24:00	10.00	3,299.64	-8,249.10
		CONTRACTOR DESCRIPTION OF THE PARTY.	Sell) MWh		276.0000	-,	-702,234.96



Name

: Akhilesh Awasthy

Designation

Sector-V Salt Lake City Kolkata-700 091

^{**} This is a computer generated report.



DAILY OBLIGATION SUMMARY REPORT

Trading Date Entity ID Portfolio Code : 4-Jun-19

: E1WB0IPC0002

E1WB0IPC0000

Delivery Date

: 5-Jun-19

Entity Name Portfolio Name

: IPCL Power Trading Private Limited : India_Power_Corporation_Ltd_(Form erly_DPSC_Ltd)

	Funds Payin(-) / Payout(+)	-405,615.23	
0	Charges		
	> NLDC Application Fees	-7.32	
	> CTU Transmission Charges	-42,003.90	
	> NLDC Scheduling & Operating Charges - Buy	-141.00	
	> NLDC Scheduling & Operating Charges - Sell	0.00	
	> STU Transmission Charges	-11,280.00	
	> Distribution Charges	0.0	
	> Any other Charges	0.00	
	> SLDC Scheduling and Operating Charges	-1,000.00	
	> ALDC Scheduling and Operating Charges	0.00	
•	Fees	-2,820.00	
	> IGST	-507,60	
	> SGST ,	0.00	
	> CGST	0.00	
	> UTGST	0.00	
	Total	-463,375.05	

- NLDC Application Fee = ₹ 5,000.00 / (No of Successful Portfolios 683).
- Injection CTU Transmission Charges = ₹ 174.10/ MWh.
- Drawal CTU Transmission Charges = ₹ 297.90/ MWh.
- NLDC Scheduling & Operating Charges Buy = ₹ 1.00 x (Total Traded Buy Qty in MWh) NLDC Scheduling & Operating Charges - Sell = ₹ 1.00 x (Total Traded Sell Qty in MWh)
- State Transmission/Distribution Charges and Scheduling and Operating Charges are as per the Rate specified in Standing Clearance.
- Trade details displayed on the next page Annexure A.





DAILY OBLIGATION SUMMARY REPORT

Daily Trade Report

Period	Qty in MW	Rate/MWh	Amount in ₹	Period	Qty in MW	Rate/MWh	Amount in ₹
00:00 - 00:15	4.00	3,354.67	-3,354.67	12:00 - 12:15	9.00	2,447.44	-5,506.74
00:15 - 00:30	4.00	3,354.19	-3,354.19	12:15 - 12:30	9.00	2,500.12	-5,625.27
00:30 - 00:45	4.00	3,333.27	-3,333.27	12:30 - 12:45	9.00	2,550.61	-5,738.87
00:45 - 01:00	4.00	3,250.89	-3,250.89	12:45 - 13:00	9.00	2,500.83	-5,626.87
01:00 - 01:15	4.00	3,019.77	-3,019.77	13:00 - 13:15	7.00	2,299.07	-4,023.37
01:15 - 01:30	4.00	3,019.99	-3,019.99	13:15 - 13:30	7.00	2,595.42	-4,541.99
01:30 - 01:45	4.00	3,019.66	-3,019.66	13:30 - 13:45	7.00	2,595.89	-4,542.81
01:45 - 02:00	4.00	2,909.60	-2,909.60	13:45 - 14:00	7.00	2,750.10	-4,812.68
02:00 - 02:15	4.00	2,909.17	-2,909,17	14:00 - 14:15	7.00	2,884.03	-5,047.05
02:15 - 02:30	4.00	2,834.31	-2,834.31	14:15 - 14:30	7.00	2,909.20	-5,091.10
02:30 - 02:45	4.00	2,566.52	-2,566.52	14:30 - 14:45	7.00	3,189.21	-5,581.12
02:45 - 03:00	4.00	2,799.57	-2,799.57	14:45 - 15:00	7.00	3,300.09	-5,775.16
03:00 - 03:15	0.00	2,799.14	0.00	15:00 - 15:15	7.00	3,258.24	-5,701.92
03:15 - 03:30	0.00	2,799.11	0.00	15:15 - 15:30	7.00	3,189.78	-5,582.12
03:30 - 03:45	0.00	2,600.77	0.00	15:30 - 15:45	7.00	3,189.66	-5,581.91
03:45 - 04:00	0.00	2,800.32	0.00	15:45 - 16:00	7.00	3,189.53	-5,581.68
04:00 - 04:15	0.00	2,800.30	0.00	16:00 - 16:15	7.00	3,189.12	-5,580.96
04:15 - 04:30	0.00	2,877.93	0.00	16:15 - 16:30	7.00	3,120.59	-5,461.03
04:30 - 04:45	0.00	2,877.34	0.00	16:30 - 16:45	7.00	2,884.48	-5,047.84
04:45 - 05:00	0.00	2,767.39	0.00	16:45 - 17:00	7.00	2,500.59	-4,376.03
05:00 - 05:15	0.00	2,884.61	0.00	17:00 - 17:15	9.00	2,884.19	CI MA DISCONICIONAS
05:15 - 05:30	. 0.00	2,800.93	0.00	17:15 - 17:30	9.00	2,799.66	-6,489.43
05:30 - 05:45	0.00	2,400.08	0.00	17:30 - 17:45	9.00		-6,299.24
05:45 - 06:00	0.00	2,300.15	0.00			2,500.24	-5,625.54
06:00 - 06:15	4.00	2,559.93	-2,559.93	17:45 - 18:00 18:00 - 18:15	9.00	2,205.18	-4,961.66
06:15 - 06:30	4.00	2,399.57	-2,399.57	18:15 - 18:30	9.00	1,623.16	-3,652.11
06:30 - 06:45	4.00	2,299.76	-2,299.76	18:30 - 18:45	9.00	1,969.05 2,299.55	-4,430.36
06:45 - 07:00	4.00	2,365.29	-2,365.29	18:45 - 19:00	9.00		-5,173.99
07:00 - 07:15	4.00	2,000.76	-2,000.76	19:00 - 19:15	9.00	2,909.26	-6,545.84
07:15 - 07:30	4.00	2,099.85	-2,099.85	19:15 - 19:30	9.00	2,999.40	-6,748.65
07:30 - 07:45	4.00	2,000.65	-2,000.65		The second section of the second	3,151.29	-7,090.40
07:45 - 08:00	4.00	1,761.84	-1,761.84	19:30 - 19:45	9.00	3,500.92	-7,877.07
08:00 - 08:15	4.00	2,000.36		19:45 - 20:00	9.00	3,663.43	-8,242.72
08:15 - 08:30	4.00	1,789.94	-2,000.36	20:00 - 20:15	9.00	3,663.12	-8,242.02
08:30 - 08:45	4.00		-1,789.94	20:15 - 20:30	9.00	3,619.89	-8,144.75
08:45 - 09:00	4.00	2,000.54 1,814.39	-2,000.54	20:30 - 20:45	9.00	3,619.09	-8,142.95
09:00 - 09:15	9.00	2,299.10	-1,814.39	20:45 - 21:00	9.00	3,582.43	-8,060.47
09:15 - 09:30	9.00		-5,172.98	21:00 - 21:15	9.00	3,650.33	-8,213.24
09:30 - 09:45	254,000	2,500.87	-5,626.96	21:15 - 21:30	9.00	3,663.37	-8,242.58
09:45 - 10:00	9.00	2,500.99	-5,627.23	21:30 - 21:45	9.00	3,663.50	-8,242.88
	9.00		-5,375.88	21:45 - 22:00	9.00	3,663.69	-8,243.30
10:00 - 10:15	9.00	2,500.76	-5,626.71	22:00 - 22:15	4.00	3,663.97	-3,663.97
10:15 - 10:30	9.00	2,510.15	-5,647.84	22:15 - 22:30	4.00	4,037.36	-4,037.36
10:30 - 10:45	9.00	2,500.89	-5,627.00	22:30 - 22:45	4.00	4,169.98	-4,169.98
10:45 - 11:00	9.00	2,592.02	-5,832.05	22:45 - 23:00	4.00	4,195.63	-4,195.63
11:00 - 11:15	9.00	2,500.62	-5,626,40	23:00 - 23:15	4.00	4,177.69	-4,177,69
11:15 - 11:30	9.00	2,699.10	-6,072.98	23:15 - 23:30	4.00	4,098.09	-4,098.09
11:30 - 11:45	9.00	2,700.54	-6,076.22	23:30 - 23:45	4.00	4,158.07	-4,158.07
11:45 - 12:00	9.00	2,746.03	-6,178.57	23:45 - 24:00	4.00	3,663.47	-3,663.47
			(Buy + Sell) MWh		141.0000		-405,615.23



Authorised Signatory

Name

: Akhilesh Awasthy

Designation



DAILY OBLIGATION SUMMARY REPORT

Trading Date

: 5-Jun-19

: E1WB0IPC0000

Delivery Date

: 6-Jun-19

Entity ID Portfolio Code

: E1WB0IPC0000

Entity Name Portfolio Name : IPCL Power Trading Private Limited : India_Power_Corporation_Ltd_(Form

erly_DPSC_Ltd)

	Funds Payin(-) / Payout(+)	-230,514.59
•	Charges	
	> NLDC Application Fees	-7.65
	> CTU Transmission Charges	-21,448.80
	> NLDC Scheduling & Operating Charges - Buy	-72.00
	> NLDC Scheduling & Operating Charges - Sell	0.00
	> STU Transmission Charges	-5,760.00
	> Distribution Charges	0.00
	> Any other Charges	0.00
	> SLDC Scheduling and Operating Charges	-1,000.00
	> ALDC Scheduling and Operating Charges	0.00
•	Fees	-1,440.00
	> IGST	-259.20
	> SGST	0.00
	> CGST	0.00
	> UTGST	0.00
•	Total	-260,502.24

- NLDC Application Fee = ₹ 5,000.00 / (No of Successful Portfolios 654).
- Injection CTU Transmission Charges = ₹ 174.10/ MWh.
- Drawal CTU Transmission Charges = ₹ 297.90/ MWh.
- NLDC Scheduling & Operating Charges Buy = ₹ 1.00 x (Total Traded Buy Qty in MWh) NLDC Scheduling & Operating Charges Sell = ₹ 1.00 x (Total Traded Sell Qty in MWh)
- State Transmission/Distribution Charges and Scheduling and Operating Charges are as per the Rate specified in Standing Clearance.
- Trade details displayed on the next page Annexure A.





DAILY OBLIGATION SUMMARY REPORT

Daily Trade Report

00:00 - 00:15			Amount in ₹	Period	Qty in MW	Rate/MWh	Amount in ₹
	3.00	4,500.25	-3,375.19	12:00 - 12:15	3,00	2,615.32	-1,961.49
00:15 - 00:30	3.00	4,500.19	-3,375.14	12:15 - 12:30	3.00	2,673.76	-2,005.32
00:30 - 00:45	3.00	4,000.29	-3,000.22	12:30 - 12:45	3.00	2,672.92	-2,004.69
00:45 - 01:00	3.00	3,990.02	-2,992.52	12:45 - 13:00	3.00	2,700.00	-2,025.00
01:00 - 01:15	3.00	3,809.05	-2,856.79	13:00 - 13:15	3.00	2,300.78	-1,725.59
01:15 - 01:30	3.00	3,566.91	-2,675.18	13:15 - 13:30	3.00	2,681.14	-2,010.86
01:30 - 01:45	3,00	3,354.47	-2,515.85	13:30 - 13:45	3.00	2,654.74	-1,991.06
01:45 - 02:00	3,00	3,350.55	-2,512.91	13:45 - 14:00	3.00	2,700.29	-2,025.22
02:00 - 02:15	3.00	3,199.11	-2,399.33	14:00 - 14:15	3.00	2,830.33	-2,122.75
02:15 - 02:30	3.00	2,999.96	-2,249.97	14:15 - 14:30	3.00	3,019.65	-2,264.74
02:30 - 02:45	3.00	2,500.01	-1,875.01	14:30 - 14:45	3.00	3,189.23	-2,391.92
02:45 - 03:00	3.00	2,300.73	-1,725.55	14:45 - 15:00	3.00	3,439.17	-2,579.38
03:00 - 03:15	3.00	2,300.31	-1,725.23	15:00 - 15:15	3.00	3,500.84	-2,625.63
03:15 - 03:30	3.00	2,299.15	-1,724.36	15:15 - 15:30	3.00	3,610.15	-2,707.61
03:30 - 03:45	3.00	2,300.93	-1,725.70	15:30 - 15:45	3.00	3,715.18	-2,786.39
03:45 - 04:00	3.00	2,300.86	-1,725.65	15:45 - 16:00	3.00	3,715.45	-2,786.59
04:00 - 04:15	3.00	2,702.17	-2,026.63	16:00 - 16:15	3.00	3,600.57	-2,700.43
04:15 - 04:30	3.00	2,581.89	-1,936.42	16:15 - 16:30	3.00	3,516.56	-2,637.42
04:30 - 04:45	3.00	2,402.24	-1,801.68	16:30 - 16:45	3.00	3,610.39	-2,707.79
04:45 - 05:00	3.00	2,300.07	-1,725.05	16:45 - 17:00	3.00	3,506.22	-2,629.67
05:00 - 05:15	3.00	2,299.14	-1,724.36	17:00 - 17:15	3.00	3,563.60	-2,672.70
05:15 - 05:30	3.00	2,750.45	-2,062.84	17:15 - 17:30	3.00	3,300.88	-2,475.66
05:30 - 05:45	3.00	2,939.43	-2,204.57	17:30 - 17:45	3.00	3,249.41	-2,437.06
05:45 - 06:00	3.00	2,657.12	-1,992.84	17:45 - 18:00	3.00	3,019,99	-2,264.99
06:00 - 06:15	3.00	2,706.70	-2,030.03	18:00 - 18:15	3.00	2,700.11	-2,025.08
06:15 - 06:30	3.00	2,739.89	-2,054.92	18:15 - 18:30	3,00	2,799.53	-2,099.65
06:30 - 06:45	3.00	2,739.14	-2,054.36	18:30 - 18:45	3.00	3,132.13	-2,349.10
06:45 - 07:00	3.00	2,739.10	-2,054.33	18:45 - 19:00	3.00	3,566.74	-2,675.06
07:00 - 07:15	3.00	2,669.16	-2,001.87	19:00 - 19:15	3.00	3,939.76	-2,954.82
07:15 - 07:30	3.00	2,543.66	-1,907.75	19:15 - 19:30	3.00	3,919.58	-2,939.69
07:30 - 07:45	3.00	2,399.18	-1,799.39	19:30 - 19:45	3.00	3,969.45	-2,977.09
07:45 - 08:00	3.00	2,300.53	-1,725.40	19:45 - 20:00	3.00	3,968.50	-2,976.38
08:00 - 08:15	3.00	2,460.74	-1,845.56	20:00 - 20:15	3.00	3,959.46	-2,969.60
08:15 - 08:30	3.00	2,249.32	-1,686.99	20:15 - 20:30	3.00	3,958.91	-2,969.18
08:30 - 08:45	3.00	1,999.51	-1,499.63	20:30 - 20:45	3.00	3,835.95	-2,876.96
08:45 - 09:00	3.00	2,299.24	-1,724.43	20:45 - 21:00	3.00	3,835,10	-2,876.33
09:00 - 09:15	3.00	2,453.76	-1,840.32	21:00 - 21:15	3.00	3,919.44	-2,939.58
09:15 - 09:30	3,00	2,543.11	-1,907.33	21:15 - 21:30	3.00	3,959.24	-2,969.43
09:30 - 09:45	3.00	2,654.47	-1,990.85	21:30 - 21:45	3.00	4,150.34	-3,112.76
09:45 - 10:00	3.00	2,626.67	-1,970.00	21:45 - 22:00	3.00	4,240.76	-3,180.57
10:00 - 10:15	3,00	2,669.39	- Contraction of	22:00 - 22:15	3.00	4,240.66	-3,180.50
10:15 - 10:30	3.00	2,615.80		22:15 - 22:30	3.00	5,000.90	-3,750.68
10:30 - 10:45	3.00	2,510.62		22:30 - 22:45	3.00	5,423.65	-4,067.74
10:45 - 11:00	3.00	2,624.77		22:45 - 23:00	3.00	5,299.48	-3,974.61
11:00 - 11:15	3.00	2,635.97		23:00 - 23:15	3.00	5,150.51	-3,862.88
11:15 - 11:30	3.00	2,684.68		23:15 - 23:30	3.00	4,850.14	-3,637.61
11:30 - 11:45	3.00	2,679.78		23:30 - 23:45	3.00	4,754.80	-3,566.10
11:45 - 12:00	3.00	2,699.67		23:45 - 24:00	3.00	4,240.91	-3,180.68
		Total Trade	BLV4/Sell) MWh	The second secon	72,0000		-230,514.59

Sector-V Salt Lake City Kolkata-700 091



Name : Akhilesh Awasthy

Designation : Director Market Operations



DAILY OBLIGATION SUMMARY REPORT

Trading Date

: 6-Jun-19

E1WB0IPC0000

Delivery Date

: 7-Jun-19

Entity ID Portfolio Code

: E1WB0IPC0002

Entity Name Portfolio Name : IPCL Power Trading Private Limited : India_Power_Corporation_Ltd_(Form

erly_DPSC_Ltd)

	Funds Payin(-) / Payout(+)	-262,013,15
•	Charges	
	> NLDC Application Fees	-8.13
	> CTU Transmission Charges	-21,448.80
	> NLDC Scheduling & Operating Charges - Buy	-72,00
	> NLDC Scheduling & Operating Charges - Sell	0.00
	> STU Transmission Charges	-5,760.00
	> Distribution Charges	0.00
	> Any other Charges	0.00
	> SLDC Scheduling and Operating Charges	-1,000.00
	> ALDC Scheduling and Operating Charges	0.00
•	Fees	-1,440.00
	> IGST	-259,20
	> SGST	0.00
	> CGST	0.00
	> UTGST	0.00
	Total	-292,001.28

- NLDC Application Fee = ₹ 5,000.00 / (No of Successful Portfolios 615).
- Injection CTU Transmission Charges = ₹ 174.10/ MWh.
- Drawal CTU Transmission Charges = ₹ 297.90/ MWh.
- NLDC Scheduling & Operating Charges Buy = ₹ 1.00 x (Total Traded Buy Qty in MWh) NLDC Scheduling & Operating Charges Sell = ₹ 1.00 x (Total Traded Sell Qty in MWh)
- State Transmission/Distribution Charges and Scheduling and Operating Charges are as per the Rate specified in Standing Clearance.
- Trade details displayed on the next page Annexure A.

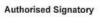




DAILY OBLIGATION SUMMARY REPORT

Daily Trade Report

00:00 - 00:15 00:15 - 00:30 00:30 - 00:45 00:45 - 01:00 01:00 - 01:15 01:15 - 01:30 01:30 - 01:45 01:45 - 02:00 02:00 - 02:15 02:15 - 02:30 02:30 - 02:45 02:45 - 03:00 03:00 - 03:15	3,00 3,00 3,00 3,00 3,00 3,00 3,00 3,00	5,450.88 5,350.49 3,986.58 3,799.40 3,929.20 3,972.60 3,600.59 3,566.49 3,566.00 3,441.56	-4,088.16 -4,012.87 -2,989.94 -2,849.55 -2,946.90 -2,979.45 -2,700.44 -2,674.87 -2,674.50	12:00 - 12:15 12:15 - 12:30 12:30 - 12:45 12:45 - 13:00 13:00 - 13:15 13:15 - 13:30 13:30 - 13:45 13:45 - 14:00	3.00 3.00 3.00 3.00 3.00 3.00 3.00	2,749.10 2,799.46 2,900.71 2,970.33 2,799.91 2,750.21	-2,061.83 -2,099.60 -2,175.53 -2,227.75 -2,099.93 -2,062.66
00:30 - 00:45 00:45 - 01:00 01:00 - 01:15 01:15 - 01:30 01:30 - 01:45 01:45 - 02:00 02:00 - 02:15 02:15 - 02:30 02:30 - 02:45 02:45 - 03:00 03:00 - 03:15	3.00 3.00 3.00 3.00 3.00 3.00 3.00 3.00	3,986.58 3,799.40 3,929.20 3,972.60 3,600.59 3,566.49 3,566.00 3,441.56	-2,989.94 -2,849.55 -2,946.90 -2,979.45 -2,700.44 -2,674.87	12:30 - 12:45 12:45 - 13:00 13:00 - 13:15 13:15 - 13:30 13:30 - 13:45	3.00 3.00 3.00 3.00	2,900.71 2,970.33 2,799.91	-2,175.53 -2,227.75 -2,099.93
00:45 - 01:00 01:00 - 01:15 01:15 - 01:30 01:30 - 01:45 01:45 - 02:00 02:00 - 02:15 02:15 - 02:30 02:30 - 02:45 02:45 - 03:00 03:00 - 03:15	3.00 3.00 3.00 3.00 3.00 3.00 3.00 3.00	3,799.40 3,929.20 3,972.60 3,600.59 3,566.49 3,566.00 3,441.56	-2,849.55 -2,946.90 -2,979.45 -2,700.44 -2,674.87	12:45 - 13:00 13:00 - 13:15 13:15 - 13:30 13:30 - 13:45	3.00 3.00 3.00	2,970,33 2,799,91	-2,227.75 -2,099.93
01:00 - 01:15 01:15 - 01:30 01:30 - 01:45 01:45 - 02:00 02:00 - 02:15 02:15 - 02:30 02:30 - 02:45 02:45 - 03:00 03:00 - 03:15	3.00 3.00 3.00 3.00 3.00 3.00 3.00	3,929.20 3,972.60 3,600.59 3,566.49 3,566.00 3,441.56	-2,946.90 -2,979.45 -2,700.44 -2,674.87	13:00 - 13:15 13:15 - 13:30 13:30 - 13:45	3.00 3.00	2,799.91	-2,099.93
01:15 - 01:30 01:30 - 01:45 01:45 - 02:00 02:00 - 02:15 02:15 - 02:30 02:30 - 02:45 02:45 - 03:00 03:00 - 03:15	3.00 3.00 3.00 3.00 3.00 3.00	3,972.60 3,600.59 3,566.49 3,566.00 3,441.56	-2,979.45 -2,700.44 -2,674.87	13:15 - 13:30 13:30 - 13:45	3.00		
01:30 - 01:45 01:45 - 02:00 02:00 - 02:15 02:15 - 02:30 02:30 - 02:45 02:45 - 03:00 03:00 - 03:15	3.00 3.00 3.00 3.00 3.00	3,600.59 3,566.49 3,566.00 3,441.56	-2,700.44 -2,674.87	13:30 - 13:45		2,750.21	-2 062 66
01:45 - 02:00 02:00 - 02:15 02:15 - 02:30 02:30 - 02:45 02:45 - 03:00 03:00 - 03:15	3.00 3.00 3.00 3.00	3,566.49 3,566.00 3,441.56	-2,674.87		2.00		2,002.00
02:00 - 02:15 02:15 - 02:30 02:30 - 02:45 02:45 - 03:00 03:00 - 03:15	3,00 3.00 3.00	3,566.00 3,441.56		13:45 - 14:00	3.00	2,799.21	-2,099.41
02:15 - 02:30 02:30 - 02:45 02:45 - 03:00 03:00 - 03:15	3.00 3.00	3,441.56	-2,674.50	10.10	3.00	2,999.25	-2,249.44
02:30 - 02:45 02:45 - 03:00 03:00 - 03:15	3.00			14:00 - 14:15	3.00	2,999.54	-2,249,66
02:45 - 03:00 03:00 - 03:15		2 200 45	-2,581.17	14:15 - 14:30	3.00	3,309.36	-2,482.02
03:00 - 03:15	3.00	3,302.45	-2,476.84	14:30 - 14:45	3.00	3,516.20	-2,637.15
		3,240.10	-2,430.08	14:45 - 15:00	3.00	3,828.43	-2,871.32
	3.00	3,240.13	-2,430.10	15:00 - 15:15	3,00	3,932.65	-2,949.49
03:15 - 03:30	3.00	3,199.93	-2,399.95	15:15 - 15:30	3.00	3,860.32	-2,895.24
03:30 - 03:45	3.00	3,240.07	-2,430.05	15:30 - 15:45	3.00	3,959.48	-2,969.61
03:45 - 04:00	3.00	3,100.23	-2,325.17	15:45 - 16:00	3.00	3,959.50	-2,969.63
04:00 - 04:15	3.00	2,999.74	-2,249,81	16:00 - 16:15	3.00	3,959.30	-2,969,48
04:15 - 04:30	3.00	3,090.25	-2,317.69	16:15 - 16:30	3.00	3,953.84	-2,965.38
04:30 - 04:45	3.00	3,100.40	-2,325.30	16:30 - 16:45	3.00	3,804.82	-2,853.62
04:45 - 05:00	3.00	3,099.34	-2,324.51	16:45 - 17:00	3.00	3,835.58	-2,876.69
05:00 - 05:15	3.00	2,900.08	-2,175.06	17:00 - 17:15	3.00	3,953.69	-2,965.27
05:15 - 05:30	3.00	3,019.64	-2,264.73	17:15 - 17:30	3.00	3,920.40	-2,940.30
05:30 - 05:45	3.00	3,010.41	-2,257.81	17:30 - 17:45	3.00	3,799.04	-2,849.28
05:45 - 06:00	3.00	3,010,55	-2,257,91	17:45 - 18:00	3.00	3,582.47	-2,686.85
06:00 - 06:15	3.00	3,100,19	-2,325.14	18:00 - 18:15	3.00	3,500.52	-2,625.39
06:15 - 06:30	3.00	2,819.49	-2,114.62	18:15 - 18:30	3.00	3,497.09	-2,622.82
06:30 - 06:45	3.00	2,819.06	-2,114.30	18:30 - 18:45	3.00	3,566.33	-2,674.75
06:45 - 07:00	3.00	2,819.04	-2,114.28	18:45 - 19:00	3.00	3,800.49	-2,850.37
07:00 - 07:15	3.00	2,669.48	-2,002,11	19:00 - 19:15	3.00	3,959.03	-2,969.27
07:15 - 07:30	3.00	2,599.59	-1,949.69	19:15 - 19:30	3.00	3,959.94	-2,969.96
07:30 - 07:45	3.00	2,559.08	-1,919.31	19:30 - 19:45	3.00	4,370.36	-3,277.77
07:45 - 08:00	3.00	2,399.05	-1,799.29	19:45 - 20:00	3.00	4,510.34	-3,382.76
08:00 - 08:15	3,00	1,895.30	-1,421.48	20:00 - 20:15	3.00	4,800.00	-3,600.00
08:15 - 08:30	3,00	1,999.55	-1,499.66	20:15 - 20:30	3.00	4,700.31	-3,525.23
08:30 - 08:45	3.00	1,789.37	-1,342.03	20:30 - 20:45	3.00	4,791.60	-3,593.70
08:45 - 09:00	3.00	2,300.02	-1,725.02	20:45 - 21:00	3.00	4,849.50	-3,637.13
09:00 - 09:15	3.00	2,739.52	-2,054.64	21:00 - 21:15	3,00	5,002.91	-3,752.18
09:15 - 09:30	3.00	2,739.48	-2,054.61	21:15 - 21:30	3.00	5,091.30	-3,818,48
09:30 - 09:45	3.00	2,739.84	-2,054.88	21:30 - 21:45	3.00	5,450.30	-4,087.73
09:45 - 10:00	3.00	2,749.35	-2,062.01	21:45 - 22:00	3.00	5,690.13	-4,267.60
10:00 - 10:15	3.00	2,799.43	-2,099,57	22:00 - 22:15	3.00	5,690.32	-4,267.74
10:15 - 10:30	3.00	2,800.04	-2,100.03	22:15 - 22:30	3,00	6,290,46	-4,717.85
10:30 - 10:45	3.00	2,819.39	-2,114.54	22:30 - 22:45	3.00	6,490.35	-4,867.76
10:45 - 11:00	3.00	2,819.23	-2,114.42	22:45 - 23:00	3.00	6,490.47	-4,867.85
11:00 - 11:15	3.00	2,800.81	-2,100,61	23:00 - 23:15	3.00	5,949.05	-4,461.79
11:15 - 11:30	3.00	2,886.42	-2,164.82	23:15 - 23:30	3.00	5,634.52	-4,225.89
11:30 - 11:45	3.00	2,900.49	-2,175.37	23:30 - 23:45	3.00	5,541.71	-4,156.28
11:45 - 12:00	3.00	2,950.14	-2,212.61	23:45 - 24:00	3.00	5,050.57	-3,787.93
12.00	5,00		(Buy Sell) MWh	20.40 - 24.00	72,0000	5,550.57	-262,013.15



Name

Sector-V Salt Lake City Kolkata-700 091

: Akhilesh Awasthy

Designation

^{**} This is a computer generated report.



DAILY OBLIGATION SUMMARY REPORT

Trading Date

: 7-Jun-19

Delivery Date

: 8-Jun-19

Entity ID Portfolio Code : E1WB0IPC0000 E1WB0IPC0002 Entity Name Portfolio Name : IPCL Power Trading Private Limited : India_Power_Corporation_Ltd_(Form

erly_DPSC_Ltd)

•	Funds Payin(-) / Payout(+)	-556,578.83
•	Charges	
	> NLDC Application Fees	-7.78
	> CTU Transmission Charges	-45,578.70
	> NLDC Scheduling & Operating Charges - Buy	-153.00
	> NLDC Scheduling & Operating Charges - Sell	0.00
	> STU Transmission Charges	-12,240.00
	> Distribution Charges	0.00
	> Any other Charges	0.00
	> SLDC Scheduling and Operating Charges	-1,000.00
	> ALDC Scheduling and Operating Charges	0.00
•	Fees	-3,060.00
	> IGST	-550.80
	> SGST	0.00
	> CGST	0.00
	> UTGST	0.00
•	Total	-619,169.11

- NLDC Application Fee = ₹ 5,000.00 / (No of Successful Portfolios 643).
- Injection CTU Transmission Charges = ₹ 174.10/ MWh.
- Drawal CTU Transmission Charges = ₹ 297.90/ MWh.
- NLDC Scheduling & Operating Charges Buy = ₹ 1.00 x (Total Traded Buy Qty in MWh) NLDC Scheduling & Operating Charges - Sell = ₹ 1.00 x (Total Traded Sell Qty in MWh)
- State Transmission/Distribution Charges and Scheduling and Operating Charges are as per the Rate specified in Standing Clearance.
- Trade details displayed on the next page Annexure A.





DAILY OBLIGATION SUMMARY REPORT

Daily Trade Report

Period	Qty in MW	Rate/MWh	Amount in ₹	Period	Qty in MW	Rate/MWh	Amount in ₹
00:00 - 00:15	6.00	5,608.54	-8,412.81	12:00 - 12:15	9.00	2,800.38	-6,300.8
00:15 - 00:30	6.00	4,998.00	-7,497.00	12:15 - 12:30	9.00	2,850.87	-6,414.4
00:30 - 00:45	6.00	3,835.53	-5,753.30	12:30 - 12:45	9.00	2,799.15	-6,298.0
00:45 - 01:00	6.00	3,627.05	-5,440.58	12:45 - 13:00	9.00	2,600.89	-5,852.0
01:00 - 01:15	6.00	3,663.53	-5,495.30	13:00 - 13:15	6.00	2,299.17	-3,448.7
01:15 - 01:30	6.00	3,663.07	-5,494.61	13:15 - 13:30	6.00	2,699.53	-4,049.3
01:30 - 01:45	6.00	3,566.10	-5,349.15	13:30 - 13:45	6.00	2,891.39	-4,337.0
01:45 - 02:00	6.00	3,499.58	-5,249.37	13:45 - 14:00	6.00	3,100.50	-4,650.7
02:00 - 02:15	6.00	3,500.26	-5,250.39	14:00 - 14:15	6.00	3,100.53	-4,650.8
02:15 - 02:30	6.00	3,250.85	-4,876.28	14:15 - 14:30	6.00	3,516.50	-5,274.7
02:30 - 02:45	6.00	3,199.92	-4,799.88	14:30 - 14:45	6.00	3,624.37	-5,436.5
02:45 - 03:00	6.00	3,199.35	-4,799.03	14:45 - 15:00	6.00	3,799.86	-5,699.7
03:00 - 03:15	3.00	3,199.15	-2,399.36	15:00 - 15:15	6,00	3,740.97	-5,611.4
03:15 - 03:30	3.00	3,000.67	-2,250.50	15:15 - 15:30	6.00	3,819.27	-5,728.9
03:30 - 03:45	3.00	3,000.61	-2,250.46	15:30 - 15:45	6.00	3,627.48	-5,441.2
03:45 - 04:00	3.00	2,750.82	-2,063.12	15:45 - 16:00	6.00	3,623.88	-5,435.8
04:00 - 04:15	3.00	2,750.50	-2,062.88	16:00 - 16:15	6.00	3,622.73	-5,434.1
04:15 - 04:30	3.00	2,694.22	-2,020.67	16:15 - 16:30	6.00	3,400.98	-5,101.4
04:30 - 04:45	3.00	2,750.03	-2,062.52	16:30 - 16:45	6.00	3,320.89	-4,981.3
04:45 - 05:00	3.00	2,600.61	-1,950.46	16:45 - 17:00	6.00	3,259.35	-4,889.0
05:00 - 05:15	3.00	2,324.81	-1,743.61	17:00 - 17:15	9.00	3,500.16	-7,875.3
05:15 - 05:30	3.00	2,543.93	-1,907.95	17:15 - 17:30	9.00	3,309.42	-7,446.2
05:30 - 05:45	3.00	2,500.65	-1,875.49	17:30 - 17:45	9.00	2,902.00	-6,529.5
05:45 - 06:00	3.00	2,608.00	-1,956,00	17:45 - 18:00	9.00	2,900.00	-6,525.0
06:00 - 06:15	3.00	2,460.50	-1,845.38	18:00 - 18:15	9.00	2,989.33	-6,725.9
06:15 - 06:30	3.00	2,599.27	-1,949.45	18:15 - 18:30	9.00	3,146.79	-7,080.2
06:30 - 06:45	3.00	2,285.27	-1,713.95	18:30 - 18:45	9.00	3,151.76	-7,091.4
06:45 - 07:00	3.00	2,135.26	-1,601.45	18:45 - 19:00	9.00	3,663.94	-8,243.8
07:00 - 07:15	3.00	1,661.81	-1,246.36	19:00 - 19:15	9.00	3,663.99	-8,243.98
07:15 - 07:30	3.00	1,758.80	-1,319.10	19:15 - 19:30	9.00	4,313.14	-9,704.5
07:30 - 07:45	3.00	1,742.70	-1,307.03	19:30 - 19:45	9.00	4,510.83	-10,149.3
07:45 - 08:00	3.00	1,562.64	-1,171.98	19:45 - 20:00	9.00	4,874.06	-10,966.6-
08:00 - 08:15	3,00	1,999.95	-1,499.96	20:00 - 20:15	9.00	4,820.09	-10,845.20
08:15 - 08:30	3.00	1,999.25	-1,499.44	20:15 - 20:30	9.00	4,818.82	-10,842.3
08:30 - 08:45	3.00	1,999.36	-1,499.52	20:30 - 20:45	9.00	4,907.03	-11,040.82
08:45 - 09:00	3.00	2,230.34	-1,672.76	20:45 - 21:00	9.00	4,934.94	-11,103.62
09:00 - 09:15	9.00	2,300.43	-5,175.97	21:00 - 21:15	9.00	4,917.26	-11,063.84
09:15 - 09:30	9.00	2,460.45	-5,536.01	21:15 - 21:30	9.00	5,351.00	-12,039.75
09:30 - 09:45	9.00	2,707.97	-6,092.93	21:30 - 21:45	9.00	5,606.95	-12,615.64
09:45 - 10:00	9.00	2,739.04	-6,162.84	21:45 - 22:00	9.00	6,200.42	-13,950.95
10:00 - 10:15	9,00	2,739.54	-6,163.97	22:00 - 22:15	6.00	6,200.11	-9,300.17
10:15 - 10:30	9.00	2,739.14	-6,163.07	22:15 - 22:30	6.00	7,063.56	-10,595.34
10:30 - 10:45	9.00	2,850.41	-6,413.42	22:30 - 22:45	6.00	7,271.06	-10,906.59
10:45 - 11:00	9.00	2,999.21	-6,748.22	22:45 - 23:00	6.00	7,272.25	-10,908.38
11:00 - 11:15	9.00	2,999.37	-6,748.58	23:00 - 23:15	6.00	6,500.18	-9,750.27
11:15 - 11:30	9.00	2,999.30	-6,748.43	23:15 - 23:30	6.00	5,179.60	-7,769.40
11:30 - 11:45	9.00	2,999.28	-6,748.38	23:30 - 23:45	6.00	5,418.40	-8,127.60
11:45 - 12:00	9.00	2,999 08		23:45 - 24:00	6.00	4,908.98	-7,363.47
	5.54		e (Buy + Sell) MWh	20.10 21.00	153,0000	4,000.00	-556,578.83
		O V Sell L	ctor-V ake City 1-700 091	Auth	orised Signatory	khilesh Awasthy	



DAILY OBLIGATION SUMMARY REPORT

Trading Date

8-Jun-19

Delivery Date

: 9-Jun-19

Entity ID Portfolio Code

: E1WB0IPC0000 : E1WB0IPC0002 Entity Name Portfolio Name : IPCL Power Trading Private Limited : India_Power_Corporation_Ltd_(Form erly_DPSC_Ltd)

	Funds Payin(-) / Payout(+)	-411,661.30
	Charges	
	> NLDC Application Fees	-7.67
	> CTU Transmission Charges	-42,003.90
	> NLDC Scheduling & Operating Charges - Buy	-141.00
	> NLDC Scheduling & Operating Charges - Sell	0.00
	> STU Transmission Charges	-11,280.00
	> Distribution Charges	0.00
	> Any other Charges	0.00
	> SLDC Scheduling and Operating Charges	-1,000.00
	> ALDC Scheduling and Operating Charges	0.00
•	Fees	-2,820.00
	> IGST	-507.60
	> SGST	0.00
	> CGST	0.00
	> UTGST	0.00
	Total	-469,421.47

- NLDC Application Fee = ₹ 5,000.00 / (No of Successful Portfolios 652).
- Injection CTU Transmission Charges = ₹ 174.10/ MWh.
- Drawal CTU Transmission Charges = ₹ 297.90/ MWh.
- NLDC Scheduling & Operating Charges Buy = ₹ 1.00 x (Total Traded Buy Qty in MWh) NLDC Scheduling & Operating Charges - Sell = ₹ 1.00 x (Total Traded Sell Qty in MWh)
- State Transmission/Distribution Charges and Scheduling and Operating Charges are as per the Rate specified in Standing Clearance.
- Trade details displayed on the next page Annexure A.





DAILY OBLIGATION SUMMARY REPORT

Daily Trade Report

Period	Qty in MW	Rate/MWh	Amount in ₹	Period	Qty in MW	Rate/MWh	Amount in ₹
00:00 - 00:15	6,00	4,271.15	-6,406.73	12:00 - 12:15	9.00	2,299.99	-5,174.98
00:15 - 00:30	6.00	4,199.99	-6,299.99	12:15 - 12:30	9.00	2,300.53	-5,176.19
00:30 - 00:45	6.00	3,900.10	-5,850.15	12:30 - 12:45	9.00	2,300.95	-5,177.14
00:45 - 01:00	6.00	3,600.62	-5,400.93	12:45 - 13:00	9.00	2,559.08	-5,757.93
01:00 - 01:15	6.00	3,600.20	-5,400.30	13:00 - 13:15	6.00	2,299.66	-3,449.49
01:15 - 01:30	6.00	3,582.15	-5,373.23	13:15 - 13:30	6.00	2,500.13	-3,750.20
01:30 - 01:45	6.00	3,582.24	-5,373.36	13:30 - 13:45	6.00	2,599.78	-3,899.67
01:45 - 02:00	6.00	3,499.63	-5,249,45	13:45 - 14:00	6.00	2,694.68	-4,042.02
02:00 - 02:15	6.00	3,500.31	-5,250.47	14:00 - 14:15	6.00	2,630.51	-3,945.77
02:15 - 02:30	6.00	3,300.16	-4,950.24	14:15 - 14:30	6.00	2,736.00	-4,104.00
02:30 - 02:45	6.00	3,200.31	-4,800.47	14:30 - 14:45	6.00	2,744.77	-4,117.16
02:45 - 03:00	6.00	3,199.50	-4,799.25	14:45 - 15:00	6.00	2,869.63	-4,304.45
03:00 - 03:15	3,00	3,199.20	-2,399.40	15:00 - 15:15	6.00	2,923.16	-4,384.74
03:15 - 03:30	3.00	2,999.92	-2,249.94	15:15 - 15:30	6.00	3,000.99	-4,501.49
03:30 - 03:45	3.00	3,099.68	-2,324.76	15:30 - 15:45	6.00	2,999.91	-4,499.87
03:45 - 04:00	3.00	2,810.86	-2,108.15	15:45 - 16:00	6.00	3,010.54	-4,515.81
04:00 - 04:15	3.00	3,100.09	-2,325.07	16:00 - 16:15	6.00	2,953.56	-4,430.34
04:15 - 04:30	3.00	3,000.43	-2,250.32	16:15 - 16:30	6.00	2,819.17	-4,228.76
04:30 - 04:45	3.00	2,810.87	-2,108.15	16:30 - 16:45	6.00	2,800.07	-4,200.11
04:45 - 05:00	3.00	2,810.32	-2,107.74	16:45 - 17:00	6.00	2,599.93	-3,899.90
05:00 - 05:15	3.00	2,799.73	-2,099.80	17:00 - 17:15	9,00	2,799.50	-6,298.88
05:15 - 05:30	3.00	2,800.19	-2,100.14	17:15 - 17:30	9,00	2,599.80	-5,849.55
05:30 - 05:45	3.00	2,799.55	-2,099.66	17:30 - 17:45	9.00	2,330.25	-5,243.06
05:45 - 06:00	3.00	2,990.01	-2,242.51	17:45 - 18:00	9.00	2,300.76	-5,176.71
06:00 - 06:15	3,00	3,000.51	-2,250.38	18:00 - 18:15	9.00	1,939.68	-4,364.28
06:15 - 06:30	3.00	2,819.37	-2,114.53	18:15 - 18:30	9,00	1,809.52	-4,071.42
06:30 - 06:45	3.00	2,755.73	-2,066.80	18:30 - 18:45	9.00	2,599.21	-5,848.22
06:45 - 07:00	3.00	2,799.89	-2,099.92	18:45 - 19:00	9.00	3,100.71	-6,976.60
07:00 - 07:15	3,00	2,300.94	-1,725.71	19:00 - 19:15	9.00	3,151.63	-7,091.17
07:15 - 07:30	3.00	2,399.43	-1,799.57	19:15 - 19:30	9.00	3,319.45	-7,468.76
07:30 - 07:45	3.00	1,999.65	-1,499.74	19:30 - 19:45	9.00	3,582.08	-8,059.68
07:45 - 08:00	3.00	1,758.53	-1,318.90	19:45 - 20:00	9.00	3,745.47	-8,427.31
08:00 - 08:15	6.00	1,999.68	-2,999.52	20:00 - 20:15	9.00	3,835.94	-8,630.87
08:15 - 08:30	6.00	1,899.74	-2,849.61	20:15 - 20:30	9.00	3,934.92	-8,853.57
08:30 - 08:45	6.00	1,999.32	-2,998.98	20:30 - 20:45	9.00	3,959.22	-8,908.25
08:45 - 09:00	6.00	1,999.40	-2,999.10	20:45 - 21:00	9.00	3,959.31	-8,908.45
09:00 - 09:15	6.00	2,249.14	-3,373.71	21:00 - 21:15	3,00	3,800.91	-2,850.68
09:15 - 09:30	6.00	2,249.58	-3,374.37	21:15 - 21:30	3,00	4,000.21	-3,000.16
09:30 - 09:45	6.00	2,300.39	-3,450.59	21:30 - 21:45	3.00	4,149.96	-3,112.47
09:45 - 10:00	6.00	2,559.06	-3,838.59	21:45 - 22:00	3.00	4,289.00	-3,216.75
10:00 - 10:15	9.00	2,500.29	-5,625,65	22:00 - 22:15	3.00	4,032.71	-3,024.53
10:15 - 10:30	9.00	2,559.37		22:15 - 22:30	3.00	4,199.80	-3,149.85
10:30 - 10:45	9.00	2,559.13	-5,758.04	22:30 - 22:45	3.00	4,501.43	-3,376.07
10:45 - 11:00	9.00	2,300.92	-5,177.07	22:45 - 23:00	3,00	4,495.94	-3,371.96
11:00 - 11:15	9.00	2,383.43	-5,362.72	23:00 - 23:15	3.00	4,271.38	-3,203.54
11:15 - 11:30	9.00	2,399.74	-5,399.42	23:15 - 23:30	3.00	4,201.97	-3,151.48
11:30 - 11:45	9.00	2,399.42	-5,398.70	23:30 - 23:45	3.00	4,059.73	-3,044.80
11:45 - 12:00	9.00	2,500.36	-5,625.81	23:45 - 24:00	3.00	3,981.49	-2,986.12
		Total Trad	e (Buy + Sell) MWh		141.0000		-411,661.30

Authorised Signatory

Name Designation

: Akhilesh Awasthy





DAILY OBLIGATION SUMMARY REPORT

Trading Date

: 9-Jun-19

: E1WB0IPC0000

Delivery Date

: 10-Jun-19

Entity ID Portfolio Code

: E1WB0IPC0002

Entity Name Portfolio Name

: IPCL Power Trading Private Limited : India_Power_Corporation_Ltd_(Form erly_DPSC_Ltd)

	Funds Payin(-) / Payout(+)	-321,729.79
•	Charges	
	> NLDC Application Fees	-7.79
	> CTU Transmission Charges	-26,811.00
	> NLDC Scheduling & Operating Charges - Buy	-90.00
	> NLDC Scheduling & Operating Charges - Sell	0.00
	> STU Transmission Charges	-7,200.00
	> Distribution Charges	0.00
	> Any other Charges	0.00
	> SLDC Scheduling and Operating Charges	-1,000.00
	> ALDC Scheduling and Operating Charges	0.00
•	Fees	-1,800.00
	> IGST	-324.00
	> SGST	0.00
	> CGST	0.00
	> UTGST	0.00
•	Total	-358,962.58

- NLDC Application Fee = ₹ 5,000.00 / (No of Successful Portfolios 642).
- Injection CTU Transmission Charges = ₹ 174.10/ MWh.
- Drawal CTU Transmission Charges = ₹ 297.90/ MWh.
- NLDC Scheduling & Operating Charges Buy = ₹ 1.00 x (Total Traded Buy Qty in MWh) NLDC Scheduling & Operating Charges - Sell = ₹ 1.00 x (Total Traded Sell Qty in MWh)
- State Transmission/Distribution Charges and Scheduling and Operating Charges are as per the Rate specified in Standing Clearance.
- Trade details displayed on the next page Annexure A.





DAILY OBLIGATION SUMMARY REPORT

Daily Trade Report

Period	Qty in MW	Rate/MWh	Amount in ₹	Period	Qty in MW	Rate/MWh	Amount in ₹
00:00 - 00:15	3,00	4,303.55	-3,227.66	12:00 - 12:15	6.00	3,319.64	-4,979.46
00:15 - 00:30	3.00	3,700.47	-2,775.35	12:15 - 12:30	6.00	3,299.84	-4,949.76
00:30 - 00:45	3.00	3,664.71	-2,748.53	12:30 - 12:45	6.00	3,299.04	-4,948.56
00:45 - 01:00	3.00	3,600.47	-2,700.35	12:45 - 13:00	6.00	3,309.41	-4,964.12
01:00 - 01:15	3.00	3,499.89	-2,624.92	13:00 - 13:15	3.00	3,375.00	-2,531.25
01:15 - 01:30	3.00	3,568.08	-2,676.06	13:15 - 13:30	3.00	3,320.98	-2,490.74
01:30 - 01:45	3.00	3,499.99	-2,624.99	13:30 - 13:45	3.00	3,400.33	-2,550.25
01:45 - 02:00	3,00	3,499.29	-2,624.47	13:45 - 14:00	3.00	3,499.44	-2,624.58
02:00 - 02:15	3.00	3,499.57	-2,624.68	14:00 - 14:15	3.00	3,299.90	-2,474.93
02:15 - 02:30	3.00	3,499.22	-2,624.42	14:15 - 14:30	3.00	3,443.55	-2,582.66
02:30 - 02:45	3.00	3,375.89	-2,531.92	14:30 - 14:45	3.00	3,799.02	-2,849.2
02:45 - 03:00	3,00	3,375.97	-2,531.98	14:45 - 15:00	3.00	3,903.48	-2,927.6
03:00 - 03:15	3.00	3,299.61	-2,474.71	15:00 - 15:15	3.00	3,828.03	-2,871.02
03:15 - 03:30	3.00	3,250.66	-2,438.00	15:15 - 15:30	3.00	3,721.50	-2,791.13
03:30 - 03:45	3.00	3,147.39	-2,360.54	15:30 - 15:45	3.00	3,850.29	-2,887.72
03:45 - 04:00	3.00	3,003.46	-2,252.60	15:45 - 16:00	3.00	3,799.62	-2,849.72
04:00 - 04:15	3.00	2,999.61	-2,249.71	16:00 - 16:15	3.00	3,799.75	-2,849.8
04:15 - 04:30	3.00	2,998.87	-2,249.15	16:15 - 16:30	3.00	3,562.76	-2,672.07
04:30 - 04:45	3.00	3,004.38	-2,253.29	16:30 - 16:45	3.00	3,411.19	-2,558.39
04:45 - 05:00	3.00	3,000.35	-2,250.26	16:45 - 17:00	3.00	3,299.79	-2,474.84
05:00 - 05:15	3.00	2,999.49	-2,249.62	17:00 - 17:15	6.00	3,500.42	-5,250.63
05:15 - 05:30	3.00	3,150.30	-2,362.73	17:15 - 17:30	6.00	3,386.54	-5,079.8
05:30 - 05:45	3.00	2,799.80	-2,099.85	17:30 - 17:45	6.00	3,411.44	-5,117.16
05:45 - 06:00	3.00	2,799.74	-2,099.81	17:45 - 18:00	6.00	3,400.83	-5,101.25
06:00 - 06:15	0.00	2,819,44	0.00	18:00 - 18:15	6.00	3,375.62	-5,063.43
06:15 - 06:30	0.00	2,688.44	0.00	18:15 - 18:30	6.00	3,299,12	-4,948.68
06:30 - 06:45	0.00	2,399.59	0.00	18:30 - 18:45	6.00	3,299.31	-4,948.97
06:45 - 07:00	0.00	2,000.94	0.00	18:45 - 19:00	6.00	3,584.39	-5,376.59
07:00 - 07:15	0.00	1,999.79	0.00	19:00 - 19:15	6.00	3,309.78	-4,964.67
07:15 - 07:30	0.00	2,299.57	0.00	19:15 - 19:30	6.00	3,828.40	-5,742.60
07:30 - 07:45	0.00	2,249.01	0.00	19:30 - 19:45	6.00	3,980.47	-5,970.7
07:45 - 08:00	0.00	2,000.93	0.00	19:45 - 20:00	6.00	4,250.32	-6,375.48
08:00 - 08:15	0.00	2,249.09	0.00	20:00 - 20:15	6.00	4,300.84	-6,451.26
08:15 - 08:30	0.00	1,999.71	0.00	20:15 - 20:30	6.00	4,200.83	-6,301.25
08:30 - 08:45	0.00	2,199.16	0.00	20:30 - 20:45	6.00	4,154.32	-6,231.48
08:45 - 09:00	0.00	2,249.02	0.00	20:45 - 21:00	6.00	4,050.19	-6,075.29
09:00 - 09:15	6.00	2,739.17	-4.108.76	21:00 - 21:15	6.00	4,200.84	-6,301.26
09:15 - 09:30	6.00	2,816,95	-4,225.43	21:15 - 21:30	6.00	4,303.80	-6,455.70
09:30 - 09:45	6.00	2,819.92	-4,229.88	21:30 - 21:45	6.00	4,303.73	-6,455.60
09:45 - 10:00	6.00	3,109.40	-4,664.10	21:45 - 22:00	6.00	4,500.24	-6,750.36
10:00 - 10:15	6.00	3,120.44	• 000 000 000 000	22:00 - 22:15	3.00	5,015.70	-3,761.78
10:15 - 10:30	6.00	3,249.38	-4,874.07	22:15 - 22:30	3.00	5,100.67	-3,825.50
10:30 - 10:45	6.00	3,250.57		22:30 - 22:45	3.00	5,419.80	-4,064.85
10:45 - 11:00	6.00	3,250.81	-4,876.22	22:45 - 23:00	3.00	5,410.63	-4,057.97
11:00 - 11:15	6.00	3,299.38	-4,949.07	23:00 - 23:15	3.00	4,511.00	-3,383.25
11:15 - 11:30	6.00	3,309.41	-4,964.12	23:15 - 23:30	3.00	4,303.80	-3,227.85
11:30 - 11:45	6.00	3,375.36	-5,063.04	23:30 - 23:45	3.00	3,664.53	-2,748.40
11:45 - 12:00	6.00	3,386.04	-5,079.06	23:45 - 24:00	3.00	3,499.15	-2,624.36
11.40 - 12.00	0.00		le (Buy + Sell) MWh	20.40 - 24.00	90.0000	5,455.15	-321,729.79

Authorised Signatory



Name : Akhilesh Awasthy

Designation : Director Market Operations



DAILY OBLIGATION SUMMARY REPORT

Trading Date

: 10-Jun-19

Delivery Date

: 11-Jun-19

Entity ID Portfolio Code

E1WB0IPC0000 E1WB0IPC0002 Entity Name Portfolio Name : IPCL Power Trading Private Limited : India_Power_Corporation_Ltd_(Form

erly_DPSC_Ltd)

	Funds Payin(-) / Payout(+)	-600,329.94		
•	Charges			
	> NLDC Application Fees	-7.82		
	> CTU Transmission Charges	-50,940.90		
	> NLDC Scheduling & Operating Charges - Buy	-171.00		
	> NLDC Scheduling & Operating Charges - Sell	0.00		
	> STU Transmission Charges	-13,680.00		
	> Distribution Charges	0.00		
	> Any other Charges	0.00		
	> SLDC Scheduling and Operating Charges	-1,000.00		
	> ALDC Scheduling and Operating Charges	0.00		
•	Fees	-3,420.00		
	> IGST	-615,60		
	> SGST	0.00		
	> CGST	0.00		
	> UTGST	0.00		
,	Total	-670,165.26		

- NLDC Application Fee = ₹5,000.00 / (No of Successful Portfolios 639).
- Injection CTU Transmission Charges = ₹ 174.10/ MWh.
- Drawal CTU Transmission Charges = ₹ 297.90/ MWh.
- NLDC Scheduling & Operating Charges Buy = ₹ 1.00 x (Total Traded Buy Qty in MWh) NLDC Scheduling & Operating Charges - Sell = ₹ 1.00 x (Total Traded Sell Qty in MWh)
- State Transmission/Distribution Charges and Scheduling and Operating Charges are as per the Rate specified in Standing Clearance.
- Trade details displayed on the next page Annexure A.





DAILY OBLIGATION SUMMARY REPORT

Daily Trade Report

Period	Qty in MW	Rate/MWh	Amount in ₹	Period	Qty in MW	Rate/MWh	Amount in ₹
00:00 - 00:15	6.00	6,000.48	-9,000.72	12:00 - 12:15	10.00	2,999.93	-7,499.83
00:15 - 00:30	6.00	5,900.05	-8,850.08	12:15 - 12:30	10.00	3,000.92	-7,502.30
00:30 - 00:45	6,00	4,500.10	-6,750.15	12:30 - 12:45	10.00	3,000.00	-7,500.00
00:45 - 01:00	6.00	3,916.20	-5,874.30	12:45 - 13:00	10.00	3,099.59	-7,748.98
01:00 - 01:15	6.00	4,324.27	-6,486.41	13:00 - 13:15	6.00	3,195.22	-4,792.83
01:15 - 01:30	6.00	3,990.80	-5,986.20	13:15 - 13:30	6.00	3,150.94	-4,726.41
01:30 - 01:45	6.00	4,200.00	-6,300.00	13:30 - 13:45	6.00	3,299.77	-4,949.66
01:45 - 02:00	6.00	3,664.73	-5,497.10	13:45 - 14:00	6.00	3,250.80	-4,876.20
02:00 - 02:15	6.00	3,749.04	-5,623.56	14:00 - 14:15	6.00	3,300.27	-4,950.41
02:15 - 02:30	6.00	3,664.04	-5,496.06	14:15 - 14:30	6.00	3,309.81	-4,964.72
02:30 - 02:45	6.00	3,584.17	-5,376.26	14:30 - 14:45	6.00	3,493.28	-5,239.92
02:45 - 03:00	6.00	3,501.69	-5,252,54	14:45 - 15:00	6,00	3,716.39	-5,574.59
03:00 - 03:15	3.00	3,584.72	-2,688.54	15:00 - 15:15	6.00	3,719.48	-5,579.22
03:15 - 03:30	3.00	3,501.33	-2,626.00	15:15 - 15:30	6.00	3,717.26	-5,575.89
03:30 - 03:45	3.00	3,400.70	-2,550.53	15:30 - 15:45	6.00	3,840.48	-5,760.72
03:45 - 04:00	3.00	3,250.54	-2,437.91	15:45 - 16:00	6.00	3,793.03	-5,689.55
04:00 - 04:15	3.00	3,501.46	-2,626.10	16:00 - 16:15	6.00	3,702.10	-5,553.15
04:15 - 04:30	3.00	3,500.54	-2,625.41	16:15 - 16:30	6.00	3,503.32	-5,254.98
04:30 - 04:45	3.00	3,501.10	-2,625.83	16:30 - 16:45	6.00	3,493.40	-5,240.10
04:45 - 05:00	3.00	3,568.94	-2,676.71	16:45 - 17:00	6.00	3,250.59	-4,875.89
05:00 - 05:15	3.00	3,501.58	-2,626.19	17:00 - 17:15	10.00	3,499.33	-8,748.33
05:15 - 05:30	3.00	3,584.50	-2,688.38	17:15 - 17:30	10.00	3,250.75	-8,126.88
05:30 - 05:45	3.00	3,499.70	-2,624.78	17:30 - 17:45	10.00	3,170.36	-7,925.90
05:45 - 06:00	3.00	3,499.07	-2,624.30	17:45 - 18:00	10,00	3,000.79	-7,501.98
06:00 - 06:15	6.00	3,299.82	-4,949.73	18:00 - 18:15	10.00	2,999.25	-7,498.13
06:15 - 06:30	6.00	2,819.79	-4,229.69	18:15 - 18:30	10.00	3,150.08	-7,875.20
06:30 - 06:45	6.00	2,819.17	-4,228.76	18:30 - 18:45	10.00	3,150.33	-7,875.83
06:45 - 07:00	6.00	2,739.18	-4,108.77	18:45 - 19:00	10.00	3,499.52	-8,748.80
07:00 - 07:15	6.00	2,300.39	-3,450.59	19:00 - 19:15	10.00	3,400.53	-8,501.33
07:15 - 07:30	6.00	2,000.49	-3,000.74	19:15 - 19:30	10.00	3,664.53	-9,161.33
07:30 - 07:45	6.00	2,149.95	-3,224.93	19:30 - 19:45	10.00	3,800.76	-9,501.90
07:45 - 08:00	6.00	2,149.29	-3,223.94	19:45 - 20:00	10.00	4,200.34	-10,500.85
08:00 - 08:15	6.00	2,200.96	-3,301.44	20:00 - 20:15	10.00	4,200.60	-10,501.50
08:15 - 08:30	6.00	2,300.04	-3,450.06	20:15 - 20:30	10.00	4,080.93	-10,202.33
08:30 - 08:45	6,00	2,699.44	-4,049.16	20:30 - 20:45	10.00	3,828.97	-9,572.43
08:45 - 09:00	6.00	2,819.21	-4,228.82	20:45 - 21:00	10.00	3,990.70	-9,976.75
09:00 - 09:15	10.00	2,750.70	-6,876.75	21:00 - 21:15	10.00	3,664.89	-9,162.23
09:15 - 09:30	10.00	2,990.01	-7,475.03	21:15 - 21:30	10.00	4,170.09	-10,425.23
09:30 - 09:45	10.00	2,994.07	-7,485.18	21:30 - 21:45	10.00	4,200.29	-10,500.73
09:45 - 10:00	10.00	2,996.99	-7,492.48	21:45 - 22:00	10.00	4,324.58	-10,811.45
10:00 - 10:15	10.00	2,999.09	-7,497.73	22:00 - 22:15	6.00	4,370.24	-6,555.36
10:15 - 10:30	10.00	2,999.33	-7,498.33	22:15 - 22:30	6.00	4,808.37	-7,212.56
10:30 - 10:45	10.00	2,999.49	-7,498.73	22:30 - 22:45	6.00	7,500.10	-11,250.15
10:45 - 11:00	10.00	2,999.63	-7,499.08	22:45 - 23:00	6.00	7,500.02	-11,250.03
11:00 - 11:15	10,00	2,999.65	-7,499.13	23:00 - 23:15	6.00	4,324.87	-6,487.31
11:15 - 11:30	10,00	2,999.85	-7,499.63	23:15 - 23:30	6.00	4,324.44	-6,486.66
11:30 - 11:45	10.00	3,000.45	-7,501.13	23:30 - 23:45	6.00	3,919.50	-5,879.25
11:45 - 12:00	10.00	2,999.89	-7,499.73	23:45 - 24:00	6.00	3,700.54	-5,550.81
		Total Trade	(Buy + Sell) MWh		171.0000		-600,329.94



Authorised Signatory

lame : Akhilesh Awasthy

Designation : Director Market Operations



DAILY OBLIGATION SUMMARY REPORT

Trading Date

: 11-Jun-19

E1WB0IPC0000

Delivery Date

: 12-Jun-19

Entity ID Portfolio Code

: E1WB0IPC0002

Entity Name Portfolio Name

: IPCL Power Trading Private Limited : India_Power_Corporation_Ltd_(Form erly_DPSC_Ltd)

	Funds Payin(-) / Payout(+)	-624,741.95
•	Charges	
	> NLDC Application Fees	-7.52
	> CTU Transmission Charges	-55,409.40
	> NLDC Scheduling & Operating Charges - Buy	-186,00
	> NLDC Scheduling & Operating Charges - Sell	0.00
	> STU Transmission Charges	-14,880,00
	> Distribution Charges	0.00
	> Any other Charges	0.00
	> SLDC Scheduling and Operating Charges	-1,000.00
	> ALDC Scheduling and Operating Charges	0.00
	Fees	-3,720.00
	> IGST	-669.60
	> SGST	0.00
	> CGST	0,00
	> UTGST	0.00
•	Total	-700,614.47

- NLDC Application Fee = ₹ 5,000.00 / (No of Successful Portfolios 665).
- Injection CTU Transmission Charges = ₹ 174.10/ MWh.
- Drawal CTU Transmission Charges = ₹ 297.90/ MWh.
- NLDC Scheduling & Operating Charges Buy = ₹ 1.00 x (Total Traded Buy Qty in MWh) NLDC Scheduling & Operating Charges - Sell = ₹ 1.00 x (Total Traded Sell Qty in MWh)
- State Transmission/Distribution Charges and Scheduling and Operating Charges are as per the Rate specified in Standing Clearance.
- Trade details displayed on the next page Annexure A.





DAILY OBLIGATION SUMMARY REPORT

Daily Trade Report

Period	Qty in MW	Rate/MWh	Amount in ₹	Period	Qty in MW	Rate/MWh	Amount in ₹
00:00 - 00:15	6.00	5,150.43	-7,725.65	12:00 - 12:15	10.00	2,410.93	-6,027.33
00:15 - 00:30	6.00	4,000.18	-6,000.27	12:15 - 12:30	10.00	2,500.72	-6,251.80
00:30 - 00:45	6.00	3,799.24	-5,698.86	12:30 - 12:45	10.00	2,699.34	-6,748.35
00:45 - 01:00	6.00	3,599.99	-5,399.99	12:45 - 13:00	10.00	2,739.22	-6,848.05
01:00 - 01:15	6.00	3,800.07	-5,700.11	13:00 - 13:15	8.00	2,500.05	-5,000.10
01:15 - 01:30	6.00	3,799.39	-5,699.09	13:15 - 13:30	8.00	2,500.24	-5,000.48
01:30 - 01:45	6.00	3,599.32	-5,398.98	13:30 - 13:45	8.00	2,711.34	-5,422.68
01:45 - 02:00	6.00	3,501.29	-5,251.94	13:45 - 14:00	8.00	2,989.08	-5,978.16
02:00 - 02:15	6.00	3,449.56	-5,174.34	14:00 - 14:15	8.00	2,989.50	-5,979.00
02:15 - 02:30	6.00	3,388.60	-5,082.90	14:15 - 14:30	8.00	3,200.75	-6,401.50
02:30 - 02:45	6.00	3,388.05	-5,082.08	14:30 - 14:45	8.00	3,099.77	-6,199.54
02:45 - 03:00	6.00	3,388.60	-5,082.90	14:45 - 15:00	8.00	3,249.34	-6,498.68
03:00 - 03:15	4.00	3,500.49	-3,500.49	15:00 - 15:15	8.00	3,443.72	-6,887.44
03:15 - 03:30	4.00	3,375.69	-3,375.69	15:15 - 15:30	8.00	3,500.31	-7,000.62
03:30 - 03:45	4.00	3,250.55	-3,250.55	15:30 - 15:45	8.00	3,500.04	-7,000.08
03:45 - 04:00	4.00	3,199.50	-3,199.50	15:45 - 16:00	8.00	3,500.91	-7,001.82
04:00 - 04:15	4.00	3,083.26	-3,083.26	16:00 - 16:15	8.00	3,300.56	-6,601.12
04:15 - 04:30	4.00	3,083.10	-3,083.10	16:15 - 16:30	8.00	3,250.41	-6,500.82
04:30 - 04:45	4.00	3,000.64	-3,000.64	16:30 - 16:45	8.00	3,250.13	-6,500.26
04:45 - 05:00	4.00	2,810.89	-2,810.89	16:45 - 17:00	8.00	3,200.14	-6,400.28
05:00 - 05:15	4.00	2,500.68	-2,500.68	17:00 - 17:15	10,00	3,388.58	-8,471.45
05:15 - 05:30	4.00	2,500.81	-2,500.81	17:15 - 17:30	10.00	3,388.40	-8,471.00
05:30 - 05:45	4.00	2,320.04	-2,320.04	17:30 - 17:45	10.00	3,250.86	-8,127.15
05:45 - 06:00	4.00	2,070.94	-2,070.94	17:45 - 18:00	10.00	3,250.10	-8,125.25
06:00 - 06:15	6.00	2,500.54	-3,750.81	18:00 - 18:15	10.00	3,170.20	-7,925.50
06:15 - 06:30	6,00	2,543.99	-3,815.99	18:15 - 18:30	10.00	3,099.34	-7,748.35
06:30 - 06:45	6.00	2,500.44	-3,750.66	18:30 - 18:45	10.00	3,250.48	-8,126.20
06:45 - 07:00	6.00	2,249.02	-3,373.53	18:45 - 19:00	10.00	3,561.64	-8,904.10
07:00 - 07:15	6.00	1,814.44	-2,721.66	19:00 - 19:15	10.00	3,300.02	-8,250.05
07:15 - 07:30	6.00	2,460.33	-3,690.50	19:15 - 19:30	10.00	3,449.01	-8,622.53
07:30 - 07:45	6.00	2,480.50	-3,720.75	19:30 - 19:45	10.00	3,828.28	-9,570.70
07:45 - 08:00	6.00	2,510.34	-3,765.51	19:45 - 20:00	10.00	4,038.32	-10,095.80
08:00 - 08:15	6.00	2,500.34	-3,750.51	20:00 - 20:15	10.00	3,993.79	-9,984.48
08:15 - 08:30	6.00	2,250.00	-3,375.00	20:15 - 20:30	10.00	4,170.46	-10,426.15
08:30 - 08:45	6.00	2,249.95	-3,374.93	20:30 - 20:45	10.00	3,992.49	-9,981.23
08:45 - 09:00	6.00	2,249.35	-3,374.03	20:45 - 21:00	10.00	4,028.80	-10,072.00
09:00 - 09:15	10.00	2,439.61	-6,099.03	21:00 - 21:15	10.00	4,150.35	-10,375.88
09:15 - 09:30	10.00	2,249.79	-5,624.48	21:15 - 21:30	10.00	4,500.43	-11,251.08
09:30 - 09:45	10.00	2,543.22	-6,358.05	21:30 - 21:45	10.00	4,664.20	-11,660.50
09:45 - 10:00	10.00	2,599.33	-6,498.33	21:45 - 22:00	10.00	5,000.01	-12,500.03
10:00 - 10:15	10.00	2,510.95	-6,277.38		8.00	5,309.80	-10,619.60
10:15 - 10:30	10.00	2,600.54	-6,501.35		8.00	5,500.98	-11,001.96
10:30 - 10:45	10.00	2,599.56	-6,498.90		8.00	5,989.92	-11,979.84
10:45 - 11:00	10.00	2,600.53	-6,501.33	22:45 - 23:00	8.00	7,000.03	-14,000.06
11:00 - 11:15	10.00	2,510.92	-6,277.30	23:00 - 23:15	8.00	5,361.50	-10,723.00
11:15 - 11:30	10.00	2,680.90	-6,702.25	23:15 - 23:30	8.00	5,405.00	-10,810.00
11:30 - 11:45	10.00	2,680.19	-6,700.48	23:30 - 23:45	8.00	5,137.50	-10,275.00
11:45 - 12:00	10.00	2,550.24	-6,375.60	23:45 - 24:00	8.00	4,761.50	-9,523.00
- 1 TO 1.70			e (Buy + Sell) MWh		186,0000		-624,741.95

Authorised Signatory

Name

: Akhilesh Awasthy

Designation



^{**} This is a computer generated report.



DAILY OBLIGATION SUMMARY REPORT

Trading Date

: 12-Jun-19

: 13-Jun-19

Entity ID Portfolio Code : E1WB0IPC0000 : E1WB0IPC0002

Delivery Date Entity Name Portfolio Name

: IPCL Power Trading Private Limited : India_Power_Corporation_Ltd_(Form erly_DPSC_Ltd)

	Funds Payin(-) / Payout(+)	-644,313.24			
	Charges				
	> NLDC Application Fees	-7.95			
	> CTU Transmission Charges	-55,409.40			
	> NLDC Scheduling & Operating Charges - Buy	-186.00			
	> NLDC Scheduling & Operating Charges - Sell	0.00			
	> STU Transmission Charges	-14,880.00			
	> Distribution Charges	0.00			
	> Any other Charges	0.00			
	> SLDC Scheduling and Operating Charges	-1,000.00			
	> ALDC Scheduling and Operating Charges	0.00			
•	Fees	-3,720.00			
	> IGST	-669.60			
	> SGST	0.00			
	> CGST	0,00			
	> UTGST	0.00			
	Total	-720,186.19			

- NLDC Application Fee = ₹ 5,000.00 / (No of Successful Portfolios 629).
- Injection CTU Transmission Charges = ₹ 174.10/ MWh.
- Drawal CTU Transmission Charges = ₹ 297.90/ MWh.
- NLDC Scheduling & Operating Charges Buy = ₹ 1.00 x (Total Traded Buy Qty in MWh) NLDC Scheduling & Operating Charges - Sell = ₹ 1.00 x (Total Traded Sell Qty in MWh)
- State Transmission/Distribution Charges and Scheduling and Operating Charges are as per the Rate specified in Standing Clearance.
- Trade details displayed on the next page Annexure A.





DAILY OBLIGATION SUMMARY REPORT

Daily Trade Report

00:00 - 00:15 00:15 - 00:30 00:30 - 00:45 00:45 - 01:00 01:00 - 01:15 01:15 - 01:30 01:30 - 01:45 01:45 - 02:00 02:00 - 02:15 02:15 - 02:30	6.00 6.00 6.00 6.00 6.00 6.00	3,959.37 3,703.91 3,703.82 3,599.46	-5,939.06 -5,555.87 -5,555.73	12:00 - 12:15 12:15 - 12:30	10.00	2,996.97 2,995.83	-7,492.43 -7,489.58
00:30 - 00:45 00:45 - 01:00 01:00 - 01:15 01:15 - 01:30 01:30 - 01:45 01:45 - 02:00 02:00 - 02:15 02:15 - 02:30	6.00 6.00 6.00 6.00	3,703.82 3,599.46	The state of the s	American Constitution	10.00	2 995 83	-7 489 58
00:45 - 01:00 01:00 - 01:15 01:15 - 01:30 01:30 - 01:45 01:45 - 02:00 02:00 - 02:15 02:15 - 02:30	6.00 6.00 6.00	3,599.46	-5,555.73			2,000.00	7,700.00
01:00 - 01:15 01:15 - 01:30 01:30 - 01:45 01:45 - 02:00 02:00 - 02:15 02:15 - 02:30	6.00 6.00			12:30 - 12:45	10.00	2,970.00	-7,425.00
01:15 - 01:30 01:30 - 01:45 01:45 - 02:00 02:00 - 02:15 02:15 - 02:30	6.00	2.550.45	-5,399.19	12:45 - 13:00	10.00	2,989.54	-7,473.85
01:30 - 01:45 01:45 - 02:00 02:00 - 02:15 02:15 - 02:30	A 1 1 1 1 1 1 1 1 1 1 1 1 1 1 1 1 1 1 1	3,550.45	-5,325.68	13:00 - 13:15	8.00	2,708.46	-5,416.92
01:45 - 02:00 02:00 - 02:15 02:15 - 02:30	6.00	3,400.01	-5,100.02	13:15 - 13:30	8.00	2,750.72	-5,501.44
02:00 - 02:15 02:15 - 02:30		3,501.13	-5,251.70	13:30 - 13:45	8.00	2,900.05	-5,800.10
02:15 - 02:30	6.00	3,500.58	-5,250.87	13:45 - 14:00	8.00	2,997.36	-5,994.72
	6,00	3,501.86	-5,252.79	14:00 - 14:15	8.00	3,050.13	-6,100.26
00.00 00.45	6.00	3,443.12	-5,164.68	14:15 - 14:30	8.00	3,287.96	-6,575.92
02:30 - 02:45	6.00	3,318.79	-4,978.19	14:30 - 14:45	8.00	3,449.94	-6,899.88
02:45 - 03:00	6.00	3,299.50	-4,949.25	14:45 - 15:00	8.00	3,627.27	-7,254.54
03:00 - 03:15	4.00	3,250.60	-3,250.60	15:00 - 15:15	8.00	3,703.86	-7,407.72
03:15 - 03:30	4.00	3,083.96	-3,083.96	15:15 - 15:30	8.00	3,719.91	-7,439.82
03:30 - 03:45	4.00	3,083.47	-3,083.47	15:30 - 15:45	8.00	3,828.41	-7,656.82
03:45 - 04:00	4.00	3,083.20	-3,083.20	15:45 - 16:00	8.00	3,799.80	-7,599.60
04:00 - 04:15	4.00	3,008.52	-3,008.52	16:00 - 16:15	8.00	3,719.12	-7,438.24
04:15 - 04:30	4.00	2,989.01	-2,989.01	16:15 - 16:30	8.00	3,703.04	-7,406.08
04:30 - 04:45	4.00	3,083.48	-3,083.48	16:30 - 16:45	8.00	3,499.22	-6,998.44
04:45 - 05:00	4.00	2,900.10	-2,900.10	16:45 - 17:00	8.00	3,299.69	-6,599.38
05:00 - 05:15	4.00	3,204,50	-3,204.50	17:00 - 17:15	10.00	3,299.25	-8,248,13
05:15 - 05:30	4.00	2,990.14	-2,990.14	17:15 - 17:30	10.00	3,000.52	-7,501,30
05:30 - 05:45	4.00	2,890.24	-2,890.24	17:30 - 17:45	10.00	2,550.22	-6,375.55
05:45 - 06:00	4.00	2,500.83	-2,500.83	17:45 - 18:00	10.00	2,349.48	-5,873.70
06:00 - 06:15	6.00	2,739.99	-4,109.99	18:00 - 18:15	10.00	1,699.42	-4,248.55
06:15 - 06:30	6.00	2,990.86	-4,486.29	18:15 - 18:30	10.00	1,699.52	-4,248.80
06:30 - 06:45	6.00	3,163.86	-4,745.79	18:30 - 18:45	10.00	2,998.23	-7,495.58
06:45 - 07:00	6.00	3,099.94	-4,649.91	18:45 - 19:00	10.00	3,083.38	-7,708.45
07:00 - 07:15	6.00	2,699.97	-4,049.96	19:00 - 19:15	10.00	3,388.02	-8,470.05
07:15 - 07:30	6.00	2,641.46	-3,962.19	19:15 - 19:30	10.00	3,703.09	-9,257.73
07:30 - 07:45	6.00	2,599.03	-3,898.55	19:30 - 19:45	10.00	3,915.71	-9,789.28
07:45 - 08:00	6.00	2,249.41	-3,374.12	19:45 - 20:00	10.00	3,996.00	-9,990.00
08:00 - 08:15	6.00	2,679.19	-4,018.79	20:00 - 20:15	10.00	4,034.00	-10,085.00
08:15 - 08:30	6.00	2,543.01	-3,814.52	20:15 - 20:30	10.00	3,987.41	-9,968.53
08:30 - 08:45	6.00	2,599.60	-3,899.40	20:30 - 20:45	10.00	3,981.87	-9,954.68
08:45 - 09:00	6.00	2,679.87	-4,019.81	20:45 - 21:00	10.00	3,982.80	-9,957.00
09:00 - 09:15	10.00	2,819.94	-7,049.85	21:00 - 21:15	10.00	4,250.32	-10,625.80
09:15 - 09:30	10.00	2,991.20	-7,478.00	21:15 - 21:30	10.00	4,500.95	-11,252.38
09:30 - 09:45	10.00	2,996.04	-7,490.10	21:30 - 21:45	10.00	5,100.92	-12,752.30
09:45 - 10:00	10.00	2,998.64	-7,496.60	21:45 - 22:00	10.00	5,277.80	-13,194.50
10:00 - 10:15	10.00	2,994.24	-7,485.60		8.00	5,299.97	-10,599.94
	10.00	2,992.92	-7,482.30		8.00		
10:15 - 10:30	10.00	2,000,000,000,000		22:15 - 22:30		5,467.87 5,949.36	-10,935.74
10:30 - 10:45	10.00	2,994.82	-7,487.05 -7,491.73	22:30 - 22:45 22:45 - 23:00	8.00 8.00		-11,898.72
10:45 - 11:00		2,996.69	-7,491.73 -7,496.00			7,510.62	-15,021.24
11:00 - 11:15	10.00	2,998.40 2,999.34	-7,496.00 7,498.35	23:00 - 23:15	8.00	5,392.29	-10,784.58
11:15 - 11:30	10.00		-7,498.35 -7,574.10	23:15 - 23:30	8.00	5,479.37	-10,958.74
11:30 - 11:45	10.00	3,029.64	-7,574.10	23:30 - 23:45	8.00	5,299.47	-10,598.94
11:45 - 12:00	10.00	2,998.57	-7,496.43 e (Buy + Sell) MWh	23:45 - 24:00	8.00 186.0000	5,100.45	-10,200.90 -644,313.24

Authorised Signatory

Sector V Salt Lake 700 091 : Akhilesh Awasthy



DAILY OBLIGATION SUMMARY REPORT

Trading Date

: 13-Jun-19

Delivery Date

: 14-Jun-19

Entity ID Portfolio Code : E1WB0IPC0000 : E1WB0IPC0002

Entity Name Portfolio Name : IPCL Power Trading Private Limited : India_Power_Corporation_Ltd_(Form

erly_DPSC_Ltd)

	Funds Payin(-) / Payout(+)	-6,272,082.44
•	Charges	
	> NLDC Application Fees	-7.66
	> CTU Transmission Charges	-582,096.60
	> NLDC Scheduling & Operating Charges - Buy	-200,00*
	> NLDC Scheduling & Operating Charges - Sell	0.00
	> STU Transmission Charges	-156,320.00
	> Distribution Charges	0.00
	> Any other Charges	0.00
	> SLDC Scheduling and Operating Charges	-1,000.00
	> ALDC Scheduling and Operating Charges	0.00
•	Fees	-39,080.00
	> IGST	-7,034.40
	> SGST	0.00
	> CGST	0.00
	> UTGST	0.00
•	Total	-7,057,821,10

Remarks:

- NLDC Application Fee = ₹5,000.00 / (No of Successful Portfolios 653).
- Injection CTU Transmission Charges = ₹ 174.10/ MWh.
- Drawal CTU Transmission Charges = ₹ 297.90/ MWh.
- NLDC Scheduling & Operating Charges Buy = ₹ 1.00 x (Total Traded Buy Qty in MWh)

NLDC Scheduling & Operating Charges - Sell = ₹ 1.00 x (Total Traded Sell Qty in MWh)

- * Max Charges applied
- State Transmission/Distribution Charges and Scheduling and Operating Charges are as per the Rate specified in Standing Clearance.
- Trade details displayed on the next page Annexure A.





DAILY OBLIGATION SUMMARY REPORT

Daily Trade Report

Period	Qty in MW	Rate/MWh	Amount in ₹	Period	Qty in MW	Rate/MWh	Amount in ₹
00:00 - 00:15	81.00	3,449.01	-69,842.45	12:00 - 12:15	81,00	3,250.37	-65,819.99
00:15 - 00:30	81.00	3,250.84	-65,829.51	12:15 - 12:30	81.00	3,150.89	-63,805.52
00:30 - 00:45	81.00	3,250.71	-65,826.88	12:30 - 12:45	81.00	3,200.19	-64,803.85
00:45 - 01:00	81.00	3,233.19	-65,472.10	12:45 - 13:00	81.00	3,083.85	-62,447.96
01:00 - 01:15	81.00	3,083,46	-62,440.07	13:00 - 13:15	79.00	3,120.90	-61,637.78
01:15 - 01:30	81.00	3,008.98	-60,931.85	13:15 - 13:30	79.00	3,170.17	-62,610.86
01:30 - 01:45	81.00	3,008.85	-60,929.21	13:30 - 13:45	79.00	3,109.31	-61,408.87
01:45 - 02:00	81,00	3,000.65	-60,763.16	13:45 - 14:00	79.00	3,250.72	-64,201.72
02:00 - 02:15	81,00	2,998.15	-60,712.54	14:00 - 14:15	79.00	3,400.68	-67,163.43
02:15 - 02:30	81.00	2,900.44	-58,733.91	14:15 - 14:30	79.00	3,509.36	-69,309.86
02:30 - 02:45	81.00	2,650.06	-53,663.72	14:30 - 14:45	79.00	3,509.28	-69,308.28
02:45 - 03:00	81.00	2,621.37	-53,082.74	14:45 - 15:00	79.00	3,599.07	-71,081.63
03:00 - 03:15	79.00	2,621.28	-51,770.28	15:00 - 15:15	79.00	3,509.76	-69,317.76
03:15 - 03:30	79.00	2,500.17	-49,378.36	15:15 - 15:30	79.00	3,627.67	-71,646.48
03:30 - 03:45	79.00	2,492.40	-49,224.90	15:30 - 15:45	79.00	3,669.77	-72,477.96
03:45 - 04:00	79.00	2,492.27	-49,222.33	15:45 - 16:00	79.00	3,516.73	-69,455.42
04:00 - 04:15	79.00	2,320.21	-45,824.15	16:00 - 16:15	79.00	3,499.24	-69,109.99
04:15 - 04:30	79.00	2,300.46	-45,434.09	16:15 - 16:30	79.00	3,443.21	-68,003.40
04:30 - 04:45	79.00	2,070.39	-40,890.20	16:30 - 16:45	79.00	3,300.34	-65,181.72
04:45 - 05:00	79.00	2,492.08	-49,218.58	16:45 - 17:00	79.00	3,283.44	-64,847.94
05:00 - 05:15	79.00	2,642.95	-52,198.26	17:00 - 17:15	85,00	3,283.38	-69,771.83
05:15 - 05:30	79.00	2,739.88	-54,112.63	17:15 - 17:30	85.00	3,250.75	-69,078.44
05:30 - 05:45	79.00	2,702.65	-53,377.34	17:30 - 17:45	85.00	3,109.28	-66,072.20
05:45 - 06:00	79.00	2,998.22	-59,214.85	17:45 - 18:00	85.00	3,000.84	-63,767.85
06:00 - 06:15	81.00	2,998.46	-60,718.82	18:00 - 18:15	85,00	3,008.61	-63,932.96
06:15 - 06:30	81.00	2,998.90	-60,727.73	18:15 - 18:30	85.00	3,008.44	-63,929.35
06:30 - 06:45	81,00	2,798.78	-56,675.30	18:30 - 18:45	85.00	3,083.10	-65,515.88
06:45 - 07:00	81.00	2,739.31	-55,471.03	18:45 - 19:00	85.00	3,250.09	-69,064.41
07:00 - 07:15	81.00	2,460.18	-49,818.65	19:00 - 19:15	85.00	3,249.59	-69,053.79
07:15 - 07:30	81.00	2,499.26	-50,610.02	19:15 - 19:30	85.00	3,288.98	-69,890.83
07:30 - 07:45	81.00	2,510.12	-50,829.93	19:30 - 19:45	85.00	3,384.29	-71,916.16
07:45 - 08:00	81.00	2,249.85	-45,559.46	19:45 - 20:00	85.00	3,852.68	-81,869.45
08:00 - 08:15	81.00	2,249.63	-45,555.01	20:00 - 20:15	85.00	3,870.06	-82,238.78
08:15 - 08:30	81.00	2,249.78	-45,558.05	20:15 - 20:30	85.00	3,978.25	-84,537.81
08:30 - 08:45	81.00	2,700.89	-54,693.02	20:30 - 20:45	85.00	3,978.15	-84,535.69
08:45 - 09:00	81.00	2,739.86	-55,482.17	20:45 - 21:00	85.00	3,978.74	-84,548.23
09:00 - 09:15	81.00	2,992.46	-60,597.32	21:00 - 21:15	85.00	4,000.96	-85,020.40
09:15 - 09:30	81.00	2,995.53	-60,659.48	21:15 - 21:30	85.00	4,252.38	-90,363.08
09:30 - 09:45	81.00	2,997.20	-60,693.30	21:30 - 21:45	85.00	4,303.15	-91,441.94
09:45 - 10:00	81.00	2,999.25	-60,734.81	21:45 - 22:00	85.00	4,312.20	-91,634.25
10:00 - 10:15	81,00	2,991.39	-60,575.65	22:00 - 22:15	83.00	4,028.31	-83,587.43
10:15 - 10:30	81.00	2,995.15	-60,651.79	22:15 - 22:30	83.00	4,303.60	-89,299.70
10:30 - 10:45	81,00	2,997.50	-60,699.38	22:30 - 22:45	83.00	4,549.49	-94,401.92
10:45 - 11:00	81.00	3,029.27	-61,342.72	22:45 - 23:00	83.00	4,869.24	-101,036.73
11:00 - 11:15	81.00	2,997.52	-60,699.78	23:00 - 23:15	83.00	4,303.37	-89,294.93
11:15 - 11:30	81.00	3,049.30	-61,748.33	23:15 - 23:30	83.00	4,303.12	-89,289.74
11:30 - 11:45	81.00	3,083.73	-62,445.53	23:30 - 23:45	83.00	4,303.73	-89,302.40
11:45 - 12:00	81.00	3,158.42	-63,958.01	23:45 - 24:00	83.00	3,828.75	-79,446.56
		Total Trade	e (Buy + Sell) MWh		1,954,0000		-6,272,082.44



Authorised Signatory

ame : Akhilesh Awasthy

Designation : Director Market Operations

** This is a computer generated report.

Page 2 of 2



DAILY OBLIGATION SUMMARY REPORT

Trading Date Entity ID Portfolio Code

: 14-Jun-19

: E1WB0IPC0000 : E1WB0IPC0002 Delivery Date

: 15-Jun-19

Entity Name Portfolio Name : IPCL Power Trading Private Limited : India_Power_Corporation_Ltd_(Form

erly_DPSC_Ltd)

	Funds Payin(-) / Payout(+)	-6,781,952.62
•	Charges	
	> NLDC Application Fees	-7.75
	> CTU Transmission Charges	-591,629.40
	> NLDC Scheduling & Operating Charges - Buy	-200.00*
	> NLDC Scheduling & Operating Charges - Sell	0.00
	> STU Transmission Charges	-158,880.00
	> Distribution Charges	0.00
	> Any other Charges	0.00
	> SLDC Scheduling and Operating Charges	-1,000.00
	> ALDC Scheduling and Operating Charges	0.00
•	Fees	-39,720.00
	> IGST	-7,149.60
	> SGST	0.00
	> CGST	0.00
	> UTGST	0.00
	Total	-7,580,539,37

- NLDC Application Fee = ₹ 5,000.00 / (No of Successful Portfolios 645).
- Injection CTU Transmission Charges = ₹ 174.10/ MWh.
- Drawal CTU Transmission Charges = ₹ 297.90/ MWh.
- NLDC Scheduling & Operating Charges Buy = ₹ 1.00 x (Total Traded Buy Qty in MWh) NLDC Scheduling & Operating Charges Sell = ₹ 1.00 x (Total Traded Sell Qty in MWh)
- * Max Charges applied
- State Transmission/Distribution Charges and Scheduling and Operating Charges are as per the Rate specified in Standing Clearance.
- Trade details displayed on the next page Annexure A.





DAILY OBLIGATION SUMMARY REPORT

Daily Trade Report

Period	Qty in MW	Rate/MWh	Amount in ₹	Period	Qty in MW	Rate/MWh	Amount in ₹
00:00 - 00:15	81.00	4,500.77	-91,140.59	12:00 - 12:15	85.00	3,000.17	-63,753.6
00:15 - 00:30	81.00	4,300.76	-87,090.39	12:15 - 12:30	85.00	2,932.40	-62,313.5
00:30 - 00:45	81.00	4,300.51	-87,085.33	12:30 - 12:45	85.00	3,000.80	-63,767.0
00:45 - 01:00	81,00	4,300.17	-87,078.44	12:45 - 13:00	85.00	2,799.09	-59,480.6
01:00 - 01:15	81,00	4,300.03	-87,075.61	13:00 - 13:15	83.00	2,799.96	-58,099.1
01:15 - 01:30	81.00	3,600.94	-72,919.04	13:15 - 13:30	83.00	2,750.44	-57,071.6
01:30 - 01:45	81.00	3,599.55	-72,890.89	13:30 - 13:45	83.00	2,699.20	-56,008.4
01:45 - 02:00	81.00	3,516.38	-71,206.70	13:45 - 14:00	83.00	2,799,94	-58,098.7
02:00 - 02:15	81.00	3,516.26	-71,204.27	14:00 - 14:15	83.00	3,250.45	-67,446.8
02:15 - 02:30	81.00	3,516.49	-71,208.92	14:15 - 14:30	83.00	3,443.51	-71,452.8
02:30 - 02:45	81.00	3,500.13	-70,877.63	14:30 - 14:45	83.00	3,516.62	-72,969.8
02:45 - 03:00	81.00	3,500.13	-70,877.63	14:45 - 15:00	83.00	3,608.37	-74,873.6
03:00 - 03:15	79.00	3,443.33	-68,005.77	15:00 - 15:15	83.00	3,608.77	-74,881.9
03:15 - 03:30	79.00	3,388.50	-66,922.88	15:15 - 15:30	83.00	3,609.72	-74,901.69
03:30 - 03:45	79.00	3,249.12	-64,170.12	15:30 - 15:45	83.00	3,797.25	-78,792.9
03:45 - 04:00	79.00	3,083.87	-60,906.43	15:45 - 16:00	83.00	3,877.58	-80,459.79
04:00 - 04:15	79.00	3,008.81	-59,424.00	16:00 - 16:15	83.00	3,934.80	-81,647.10
04:15 - 04:30	79.00	3,000.10	-59,251.98	16:15 - 16:30	83.00	3,619.24	-75,099.23
04:30 - 04:45	79.00	2,800.06	-55,301.19	16:30 - 16:45	83.00	3,516.39	-72,965.09
04:45 - 05:00	79.00	2,990,53	-59,062.97	16:45 - 17:00	83.00	3,443.03	-71,442.87
05:00 - 05:15	79,00	2,990.85	-59,069.29	17:00 - 17:15	85.00	3,388.39	-72,003.29
05:15 - 05:30	79.00	2,911.28	-57,497.78	17:15 - 17:30	85.00	3,249.56	-69,053.15
05:30 - 05:45	79.00	2,500.74	-49,389.62	17:30 - 17:45	85.00	2,550.22	-54,192.18
05:45 - 06:00	79.00	2,320.76	-45,835.01	17:45 - 18:00	85.00	3,000.14	-63,752.98
06:00 - 06:15	81.00	2,739.65	-55,477.91	18:00 - 18:15	85,00	1,496.41	-31,798.71
06:15 - 06:30	81.00	2,500.05	-50,626.01	18:15 - 18:30	85.00	3,083.15	-65,516.94
06:30 - 06:45	81.00	2,099.04	-42,505.56	18:30 - 18:45	85.00	3,250.42	-69,071.43
06:45 - 07:00	81.00	2,249.02	-45,542.66	18:45 - 19:00	85.00	3,511.95	-74,628.94
07:00 - 07:15	81.00	1,742.88	-35,293.32	19:00 - 19:15	85.00	3,599.09	-76,480.66
07:15 - 07:30	81.00	1,999.68	-40,493,52	19:15 - 19:30	85.00	3,975.29	-84,474.91
07:30 - 07:45	81.00	2,249.10	-45,544.28	19:30 - 19:45	85.00	4,090.50	-86,923.13
07:45 - 08:00	81.00	2,200.28	-44,555.67	19:45 - 20:00	85.00	4,300.87	-91,393.49
08:00 - 08:15	81,00	2,249.50	-45,552.38	20:00 - 20:15	85.00	4,324.49	-91,895.41
08:15 - 08:30	81.00	2,249.83	-45,559.06	20:15 - 20:30	85.00	4,324.79	-91,901.79
08:30 - 08:45	81.00	2,249.91	-45,560.68	20:30 - 20:45	85.00	4,324.95	-91,905.19
08:45 - 09:00	81.00	2,249.63	-45,555.01	20:45 - 21:00	85.00	4,379.38	-93,061.83
09:00 - 09:15	85.00	2,724.80	-57,902.00	21:00 - 21:15	85.00	4,330.02	-92,012.93
09:15 - 09:30	85.00	2,706.41	-57,511.21	21:15 - 21:30	85.00	4,561.60	-96,934.00
09:30 - 09:45	85.00	2,850.81	-60,579.71	21:30 - 21:45	85.00	4,762.80	-101,209.50
09:45 - 10:00	85.00	2,991.53	-63,570.01	21:45 - 22:00	85.00	5,279.65	-112,192.56
10:00 - 10:15	85,00	3,000.35		22:00 - 22:15	83.00	5,021.10	-104,187.83
10:15 - 10:30	85.00	3,063.07	-65,090.24	22:15 - 22:30	83.00	5,279.36	-109,546.72
10:30 - 10:45	85.00	2,904.91	-61,729.34	22:30 - 22:45	83.00	5,458.20	
10:45 - 11:00	85.00	2,904.20	-61,714.25	22:45 - 23:00	83.00	5,484.90	-113,257.65
11:00 - 11:15	85.00	2,739.62	-58,216.93	23:00 - 23:15	83.00	5,423.10	-113,811.68
11:15 - 11:30	85.00	2,706.60		23:15 - 23:30	83.00	5,423.10	-112,529.33 -109,540.29
11:30 - 11:45	85.00	2,699.41	-57,362.46	23:30 - 23:45	83.00	5,349.60	-111,004.20
11:45 - 12:00	85.00	2,799.04	-59,479.60	-	83.00		
	00.00	A SAME DE L'ANDRE DE L	(Buy + Sell) MWh	23:45 - 24:00	1,986.0000	5,299.20	-109,958.40 -6,781,952.62



Authorised Signatory

Name : Akhilesh Awasthy

Designation : Director Market Operations



REPORT-I

DAILY OBLIGATION SUMMARY REPORT

Trading Date Entity ID Portfolio Code : 15-Jun-19

Delivery Date

: 16-Jun-19

: E1WB0IPC0000 : E1WB0IPC0002

Entity Name Portfolio Name

: IPCL Power Trading Private Limited : India_Power_Corporation_Ltd_(Form erly_DPSC_Ltd)

	Funds Payin(-) / Payout(+)	-436,113.01
	Charges	
	> NLDC Application Fees	-7.54
	> CTU Transmission Charges	-44,387.10
	> NLDC Scheduling & Operating Charges - Buy	-149.00
	> NLDC Scheduling & Operating Charges - Sell	0.00
	> STU Transmission Charges	-11,920.00
	> Distribution Charges	0.00
	> Any other Charges	0.00
	> SLDC Scheduling and Operating Charges	-1,000.00
	> ALDC Scheduling and Operating Charges	0,00
•	Fees	-2,980.00
	> IGST	-536.40
	> SGST	0.00
	> CGST	0.00
	> UTGST	0.00
•	Total	-497,093.05

- NLDC Application Fee = ₹ 5,000.00 / (No of Successful Portfolios 663).
- Injection CTU Transmission Charges = ₹ 174.10/ MWh.
- Drawal CTU Transmission Charges = ₹ 297.90/ MWh.
- NLDC Scheduling & Operating Charges Buy = ₹ 1.00 x (Total Traded Buy Qty in MWh) NLDC Scheduling & Operating Charges - Sell = ₹ 1.00 x (Total Traded Sell Qty in MWh)
- State Transmission/Distribution Charges and Scheduling and Operating Charges are as per the Rate specified in Standing Clearance.
- Trade details displayed on the next page Annexure A.





DAILY OBLIGATION SUMMARY REPORT

Daily Trade Report

Period	Qty in MW	Rate/MWh	Amount in ₹	Period	Qty in MW	Rate/MWh	Amount in ₹
00:00 - 00:15	6.00	4,324.60	-6,486.90	12:00 - 12:15	9.00	2,600.89	-5,852.00
00:15 - 00:30	6.00	4,324.69	-6,487.04	12:15 - 12:30	9.00	2,577.70	-5,799.83
00:30 - 00:45	6.00	4,324.35	-6,486.53	12:30 - 12:45	9.00	2,701.69	-6,078.80
00:45 - 01:00	6.00	3,989.36	-5,984.04	12:45 - 13:00	9.00	2,739.33	-6,163.49
01:00 - 01:15	6.00	3,991.69	-5,987.54	13:00 - 13:15	6.00	2,814.05	-4,221.08
01:15 - 01:30	6.00	4,084.63	-6,126.95	13:15 - 13:30	6.00	2,785.00	-4,177.5
01:30 - 01:45	6.00	3,910.00	-5,865.00	13:30 - 13:45	6.00	2,989.97	-4,484.9
01:45 - 02:00	6.00	3,449.40	-5,174.10	13:45 - 14:00	6.00	2,998.66	-4,497.99
02:00 - 02:15	6,00	3,828.70	-5,743.05	14:00 - 14:15	6,00	3,008.56	-4,512.8
02:15 - 02:30	6.00	3,443.92	-5,165.88	14:15 - 14:30	6.00	3,083.05	-4,624.5
02:30 - 02:45	6.00	3,375.48	-5,063.22	14:30 - 14:45	6.00	3,004.88	-4,507.3
02:45 - 03:00	6.00	3,340.07	-5,010.11	14:45 - 15:00	6.00	3,004.73	-4,507.1
03:00 - 03:15	4.00	3,341.64	-3,341.64	15:00 - 15:15	6.00	3,083.10	-4,624.6
03:15 - 03:30	4.00	3,340.08	-3,340.08	15:15 - 15:30	6.00	3,083.06	-4,624.5
03:30 - 03:45	4.00	3,339.82	-3,339.82	15:30 - 15:45	6.00	3,163.14	-4,744.7
03:45 - 04:00	4.00	3,341.22	-3,341.22	15:45 - 16:00	6.00	3,163.17	-4,744.70
04:00 - 04:15	4.00	3,337.50	-3,337.50	16:00 - 16:15	6.00	3,029.08	-4,543.6
04:15 - 04:30	4.00	3,339.27	-3,339,27	16:15 - 16:30	6.00	3,004.29	-4,506.4
04:30 - 04:45	4.00	3,337.84	-3,337.84	16:30 - 16:45	6.00	2,850.75	-4,276.1
04:45 - 05:00	4.00	3,337.09	-3,337.09	16:45 - 17:00	6.00	2,839.07	-4,258.6
05:00 - 05:15	4.00	3,336.12	-3,336.12	17:00 - 17:15	9.00	2,839.08	-6,387.9
05:15 - 05:30	4.00	3,443.72	-3,443.72	17:15 - 17:30	9.00	2,679.95	-6,029.8
05:30 - 05:45	4.00	3,514.89	-3,514.89	17:30 - 17:45	9.00	2,399,90	-5,399.7
05:45 - 06:00	4.00	3,300.31	-3,300.31	17:45 - 18:00	9.00	2,500.30	-5,625.6
06:00 - 06:15	4.00	3,250.07	-3,250.07	18:00 - 18:15	9.00	1,985.99	-4,468.4
06:15 - 06:30	4.00	3,100.47	-3,100.47	18:15 - 18:30	9.00	1,969.53	-4,431.4
06:30 - 06:45	4.00	2,839.97	-2,839.97	18:30 - 18:45	9.00	2,399.27	-5,398.36
06:45 - 07:00	4.00	2,820.50	-2,820.50	18:45 - 19:00	9.00	2,492.06	-5,607.14
07:00 - 07:15	4.00	1,742.02	-1,742.02	19:00 - 19:15	9.00	2,839.08	-6,387.9
07:15 - 07:30	4.00	1,496.36	-1,496.36	19:15 - 19:30	9.00	2,839.52	-6,388.93
07:30 - 07:45	4.00	1,496.76	-1,496.76	19:30 - 19:45	9.00	2,998.75	-6,747.19
07:45 - 08:00	4.00	1,496.26	-1,496.26	19:45 - 20:00	9.00	3,008.27	-6,768.61
08:00 - 08:15	6.00	1,496.24	-2,244.36	20:00 - 20:15	9.00	3,287.87	-7,397.7
08:15 - 08:30	6.00	1,496.83	-2,245.25	20:15 - 20:30	9.00	3,449.08	-7,760.4
08:30 - 08:45	6.00	1,498.82	-2,248.23	20:30 - 20:45	9.00	3,598.52	-8,096.6
08:45 - 09:00	6.00	1,599.67	-2,399.51	20:45 - 21:00	9.00	3,700.75	-8,326.69
09:00 - 09:15	6.00	1,799.02	-2,698.53	21:00 - 21:15	4.00	3,900.57	-3,900.5
09:15 - 09:30	6.00	2,000.98	-3,001.47	21:15 - 21:30	4.00	4,245.50	-4,245.50
09:30 - 09:45	6.00	2,155.99	-3,233.99	21:30 - 21:45	4.00	4,299.33	-4,299.3
09:45 - 10:00	6.00	2,158.53	-3,237.80	21:45 - 22:00	4.00	4,285.50	-4,285.50
10:00 - 10:15	9.00	2,216.54	-4,987.22	Deliverant a version of	4.00	3,792.88	-3,792.88
10:15 - 10:30	9.00	2,249.51	-5,061.40		4.00	4,009.27	-4,009.27
10:30 - 10:45	9.00	2,249.82	-5,062.10	22:30 - 22:45	4.00	4,324.20	-4,324.20
10:45 - 11:00	9.00	2,249.34	-5,061.02	22:45 - 23:00	4.00	4,081.54	-4,081.54
11:00 - 11:15	9.00	2,249.12	-5,060.52	23:00 - 23:15	4.00	3,918.85	-3,918.8
11:15 - 11:30	9.00	2,249.61	-5,061.62	23:15 - 23:30	4.00	3,918.24	-3,918.2
11:30 - 11:45	9.00	2,303.60	-5,183.10	23:30 - 23:45	4.00	3,877.29	-3,877.29
11:45 - 12:00	9.00		-5,163.10 -5,868.81		4.00	3,698.92	-3,698.92
	5.00	2,608.36	-0,000.01	23:45 - 24:00	4.00	0,000.02	-0,000.02

POWER COAuthorised Signatory

: Akhilesh Awasthy

^{**} This is a computer generated report.



DAILY OBLIGATION SUMMARY REPORT

Trading Date

16-Jun-19

9

Delivery Date

: 17-Jun-19

Entity ID Portfolio Code E1WB0IPC0000 E1WB0IPC0002 Entity Name Portfolio Name : IPCL Power Trading Private Limited : India_Power_Corporation_Ltd_(Form

erly_DPSC_Ltd)

	Funds Payin(-) / Payout(+)	-277,068.51
•	Charges	
	> NLDC Application Fees	-7.33
	> CTU Transmission Charges	-23,236.20
	> NLDC Scheduling & Operating Charges - Buy	-78.00
	> NLDC Scheduling & Operating Charges - Sell	0.00
	> STU Transmission Charges	-6,240.00
	> Distribution Charges	0.00
	> Any other Charges	0.00
	> SLDC Scheduling and Operating Charges	-1,000.00
	> ALDC Scheduling and Operating Charges	0.00
•	Fees	-1,560.00
	> IGST	-280,80
	> SGST	0.00
	> CGST	0.00
	> UTGST	0.00
9	Total	-309,470.84

- NLDC Application Fee = ₹ 5,000.00 / (No of Successful Portfolios 682).
- Injection CTU Transmission Charges = ₹ 174.10/ MWh.
- Drawal CTU Transmission Charges = ₹ 297.90/ MWh.
- NLDC Scheduling & Operating Charges Buy = ₹ 1.00 x (Total Traded Buy Qty in MWh) NLDC Scheduling & Operating Charges Sell = ₹ 1.00 x (Total Traded Sell Qty in MWh)
- State Transmission/Distribution Charges and Scheduling and Operating Charges are as per the Rate specified in Standing Clearance.
- Trade details displayed on the next page Annexure A.





DAILY OBLIGATION SUMMARY REPORT

Daily Trade Report

Period	Qty in MW	Rate/MWh	Amount in ₹	Period	Qty in MW	Rate/MWh	Amount in ₹
00:00 - 00:15	0.00	3,605.16	0.00	12:00 - 12:15	6.00	3,250.51	-4,875.77
00:15 - 00:30	0.00	3,605.62	0.00	12:15 - 12:30	6.00	3,299.65	-4,949.48
00:30 - 00:45	0.00	3,709.72	0.00	12:30 - 12:45	6.00	3,299.48	-4,949.22
00:45 - 01:00	0.00	3,605.43	0.00	12:45 - 13:00	6.00	3,250,55	-4,875.83
01:00 - 01:15	0.00	3,605.46	0.00	13:00 - 13:15	4.00	3,250,83	-3,250.83
01:15 - 01:30	0.00	3,393.77	0.00	13:15 - 13:30	4.00	3,250.87	-3,250.87
01:30 - 01:45	0.00	3,259.26	0.00	13:30 - 13:45	4.00	3,200.15	-3,200.15
01:45 - 02:00	0.00	3,006.97	0.00	13:45 - 14:00	4.00	3,250.94	-3,250.94
02:00 - 02:15	0.00	2,996.83	0.00	14:00 - 14:15	4.00	3,250.08	-3,250.08
02:15 - 02:30	0.00	2,839.32	0.00	14:15 - 14:30	4.00	3,444.54	-3,444.54
02:30 - 02:45	0.00	2,679.76	0.00	14:30 - 14:45	4.00	3,499.07	-3,499.07
02:45 - 03:00	0.00	2,679.04	0.00	14:45 - 15:00	4.00	3,518.28	-3,518.28
03:00 - 03:15	0.00	2,650.01	0.00	15:00 - 15:15	4.00	3,497.48	-3,497.48
03:15 - 03:30	0.00	2,573.16	0.00	15:15 - 15:30	4.00	3,510.89	-3,510.89
03:30 - 03:45	0.00	2,492.63	0.00	15:30 - 15:45	4.00	3,524.08	-3,524.08
03:45 - 04:00	0.00	2,492.25	0.00	15:45 - 16:00	4.00	3,502,99	-3,502.99
04:00 - 04:15	0.00	2,492.56	0.00	16:00 - 16:15	4.00	3,500.71	-3,500.71
04:15 - 04:30	0.00	2,492.59	0.00	16:15 - 16:30	4.00	3,499,85	-3,499.85
04:30 - 04:45	0.00	2,500.40	0.00	16:30 - 16:45	4.00	3,500.75	-3,500.75
04:45 - 05:00	0.00	2,402.46	0.00	16:45 - 17:00	4.00	3,384.18	-3,384,18
05:00 - 05:15	0.00	2,801.50	0.00	17:00 - 17:15	6.00	3,250.35	-4,875.53
05:15 - 05:30	0.00	2,679.34	0.00	17:15 - 17:30	6.00	3,000.53	-4,500.80
05:30 - 05:45	0.00	2,399.50	0.00	17:30 - 17:45	6.00	2,800.45	-4,200.68
05:45 - 06:00	0.00	2,399.21	0.00	17:45 - 18:00	6.00	2,550.26	-3,825.39
06:00 - 06:15	0.00	2,839,12	0.00	18:00 - 18:15	6.00	1,096,18	-1,644.27
06:15 - 06:30	0.00	2,679.80	0.00	18:15 - 18:30	6.00	1,499.69	-2,249.54
06:30 - 06:45	0.00	2,679.09	0.00	18:30 - 18:45	6.00	2,989.16	-4,483.74
06:45 - 07:00	0.00	2,249.64	0.00	18:45 - 19:00	6.00	3,081.58	-4,622.37
07:00 - 07:15	0.00	1,722.53	0.00	19:00 - 19:15	6.00	3,259.73	-4,889.60
07:15 - 07:30	0.00	1,799.62	0.00	19:15 - 19:30	6.00	3,833.43	-5,750.15
07:30 - 07:45	0.00	1,789.89	0.00	19:30 - 19:45	6.00	3,709.67	-5,564.51
07:45 - 08:00	0.00	1,722.05	0.00	19:45 - 20:00	6.00	4,080.21	-6,120.32
08:00 - 08:15	0.00	1,969.51	0.00	20:00 - 20:15	6.00	4,319.75	-6,479.63
08:15 - 08:30	0.00	1,801.67	0.00	20:15 - 20:30	6.00	4,326.10	-6,489.15
08:30 - 08:45	0.00	2,000.07	0.00	20:30 - 20:45	6.00	4,370.46	-6,555.69
08:45 - 09:00	0.00	2,200.89	0.00	20:45 - 21:00	6.00	4,510.42	-6,765.63
09:00 - 09:15	6.00	2,693.02	-4,039.53	21:00 - 21:15	6.00	4,326.37	-6,489.56
09:15 - 09:30	6.00	2,500.29	-3,750.44	21:15 - 21:30	6.00	4,572.20	-6,858.30
09:30 - 09:45	6.00	2,500.74	-3,751.11	21:30 - 21:45	6.00	4,887.50	-7,331.25
09:45 - 10:00	6.00	2,699,54	-4,049.31	21:45 - 22:00	6.00	5,106.45	-7,659.68
10:00 - 10:15	6.00	3,081.35	-4,622.03	22:00 - 22:15	4.00	4,870.50	-4,870.50
10:15 - 10:30	6.00	3,100.66	-4,650.99	22:15 - 22:30	4.00	5,260.55	-5,260.55
10:30 - 10:45	6.00	3,120.57	-4,680.86	22:30 - 22:45	4.00	5,361.80	-5,361.80
10:45 - 11:00	6.00	3,250.42	-4,875.63	22:45 - 23:00	4.00	5,265.30	-5,265.30
11:00 - 11:15	6.00	3,006.97		23:00 - 23:15	4.00	5,397.55	-5,397.55
11:15 - 11:30	6.00	3,081.47		23:15 - 23:30	4.00	5,422.57	-5,422.57
11:30 - 11:45	6.00	3,081.97		23:30 - 23:45	4.00	5,457.20	-5,457.20
	0.00	0,001.07	4,022.00	20.00 - 20.40	4.00	3,437.20	-5,457.20
11:45 - 12:00	6.00	3,258.02	-4,887.03	23:45 - 24:00	4.00	5,378.80	-5,378.80

Authorised Signatory



: Akhilesh Awasthy



DAILY OBLIGATION SUMMARY REPORT

Trading Date Entity ID Portfolio Code : 17-Jun-19

: E1WB0IPC0002

Delivery Date : E1WB0IPC0000

: 18-Jun-19

: IPCL Power Trading Private Limited Entity Name Portfolio Name

: India_Power_Corporation_Ltd_(Form

erly_DPSC_Ltd)

	Funds Payin(-) / Payout(+)	-332,142.27	
•	Charges		
	> NLDC Application Fees	-7.01	
	> CTU Transmission Charges	-33,960.60	
	> NLDC Scheduling & Operating Charges - Buy	-114.00	
T	> NLDC Scheduling & Operating Charges - Sell	0.00	
	> STU Transmission Charges	-9,120.00	
	> Distribution Charges	0.0	
	> Any other Charges	0.00	
	> SLDC Scheduling and Operating Charges	-1,000.00	
	> ALDC Scheduling and Operating Charges	0.00	
•	Fees	-2,280.00	
	> IGST	-410.40	
	> SGST	0.00	
	> CGST	0.00	
	> UTGST	0.00	
•	Total	-379,034,28	

- NLDC Application Fee = ₹5,000.00 / (No of Successful Portfolios 713).
- Injection CTU Transmission Charges = ₹ 174.10/ MWh.
- Drawal CTU Transmission Charges = ₹ 297.90/ MWh.
- NLDC Scheduling & Operating Charges Buy = ₹ 1.00 x (Total Traded Buy Qty in MWh) NLDC Scheduling & Operating Charges - Sell = ₹ 1.00 x (Total Traded Sell Qty in MWh)
- State Transmission/Distribution Charges and Scheduling and Operating Charges are as per the Rate specified in Standing Clearance.
- Trade details displayed on the next page Annexure A.





DAILY OBLIGATION SUMMARY REPORT

Daily Trade Report

Period	Qty in MW	Rate/MWh	Amount in ₹	Period	Qty in MW	Rate/MWh	Amount in ₹
00:00 - 00:15	4.00	3,900.91	-3,900.91	12:00 - 12:15	6.00	2,600.55	-3,900.83
00:15 - 00:30	4.00	3,750.14	-3,750.14	12:15 - 12:30	6.00	2,700.23	-4,050.35
00:30 - 00:45	4.00	3,299.71	-3,299.71	12:30 - 12:45	6.00	2,511.77	-3,767.66
00:45 - 01:00	4.00	3,250.05	-3,250.05	12:45 - 13:00	6.00	2,970.25	-4,455.38
01:00 - 01:15	4.00	3,292.70	-3,292.70	13:00 - 13:15	4.00	2,510.54	-2,510.54
01:15 - 01:30	4.00	3,292.28	-3,292.28	13:15 - 13:30	4.00	3,000.04	-3,000.04
01:30 - 01:45	4.00	3,249.89	-3,249.89	13:30 - 13:45	4.00	2,810.31	-2,810.31
01:45 - 02:00	4,00	3,000.68	-3,000.68	13:45 - 14:00	4.00	2,989.88	-2,989.88
02:00 - 02:15	4,00	2,996.60	-2,996.60	14:00 - 14:15	4.00	3,120.27	-3,120.27
02:15 - 02:30	4.00	2,996.24	-2,996.24	14:15 - 14:30	4.00	3,250.55	-3,250.55
02:30 - 02:45	4.00	2,996.44	-2,996.44	14:30 - 14:45	4.00	3,204.59	-3,204.59
02:45 - 03:00	4.00	2,996.42	-2,996.42	14:45 - 15:00	4.00	3,047.82	-3,047.82
03:00 - 03:15	4.00	2,996.72	-2,996.72	15:00 - 15:15	4.00	3,258.02	-3,258.02
03:15 - 03:30	4.00	2,850.75	-2,850.75	15:15 - 15:30	4.00	3,308.05	-3,308.05
03:30 - 03:45	4.00	2,801.61	-2,801.61	15:30 - 15:45	4.00	3,308.06	-3,308.06
03:45 - 04:00	4.00	2,679.33	-2,679.33	15:45 - 16:00	4.00	3,308.18	-3,308.18
04:00 - 04:15	4.00	2,683.08	-2,683.08	16:00 - 16:15	4.00	3,308.71	-3,308.71
04:15 - 04:30	4.00	2,600.30	-2,600.30	16:15 - 16:30	4.00	3,308.82	-3,308.82
04:30 - 04:45	4.00	2,500.42	-2,500.42	16:30 - 16:45	4.00	3,250.36	-3,250.36
04:45 - 05:00	4.00	2,350.97	-2,350.97	16:45 - 17:00	4.00	2,300.97	-2,300.97
05:00 - 05:15	4.00	2,800.55	-2,800.55	17:00 - 17:15	6.00	2,511.54	-3,767.31
05:15 - 05:30	4.00	2,702.52	-2,702.52	17:15 - 17:30	6.00	2,300.11	-3,450.17
05:30 - 05:45	4.00	2,360.96	-2,360.96	17:30 - 17:45	6.00	1,793.23	-2,689.85
05:45 - 06:00	4.00	2,320.66	-2,320.66	17:45 - 18:00	6.00	2,300.87	-3,451.31
06:00 - 06:15	4.00	2,679.86	-2,679.86	18:00 - 18:15	6.00	1,499.24	-2,248.86
06:15 - 06:30	4.00	2,300.90	-2,300.90	18:15 - 18:30	6.00	2,140.50	-3,210.75
06:30 - 06:45	4.00	2,399.40	-2,399.40	18:30 - 18:45	6.00	3,080.37	-4,620.56
06:45 - 07:00	4.00	1,650.81	-1,650.81	18:45 - 19:00	6.00	3,449.17	-5,173.76
07:00 - 07:15	4.00	999.79	-999.79	19:00 - 19:15	6.00	3,449.55	-5,174.33
07:15 - 07:30	4.00	1,296.14	-1,296.14	19:15 - 19:30	6.00	3,696.00	-5,544.00
07:30 - 07:45	4.00	999.63	-999.63	19:30 - 19:45	6.00	3,833.12	-5,749.68
07:45 - 08:00	4.00	999.84	-999.84	19:45 - 20:00	6.00	3,990.35	-5,985.53
08:00 - 08:15	4.00	1,139.35	-1,139,35	20:00 - 20:15	6.00	3,990.75	-5,986.13
08:15 - 08:30	4.00	1,296,36	-1,296.36	20:15 - 20:30	6,00	4,149.60	-6,224.40
08:30 - 08:45	4.00	1,499.22	-1,499.22	20:30 - 20:45	6.00	4,080.16	-6,120.24
08:45 - 09:00	4.00	1,593.19	-1,593.19	20:45 - 21:00	6.00	4,249.19	-6,373.79
09:00 - 09:15	6,00	2,300.55	-3,450.83	21:00 - 21:15	6.00	4,299.03	-6,448.55
09:15 - 09:30	6.00	2,300.61	-3,450.92	21:15 - 21:30	6.00	4,341.98	-6,512.97
09:30 - 09:45	6.00	2,000.86	-3,001.29	21:30 - 21:45	6.00	4,357.62	-6,536.43
09:45 - 10:00	6.00	2,300.03	-3,450.05	21:45 - 22:00	6.00	4,357.87	-6,536.81
10:00 - 10:15	6.00	2,300.09	-3,450.14	22:00 - 22:15	4.00	4,249.48	-4,249,48
10:15 - 10:30	6.00	2,300.04	-3,450.06	22:15 - 22:30	4.00	4,357.20	-4,357.20
10:30 - 10:45	6.00	2,249.19	-3,373.79	22:30 - 22:45	4.00	4,249.84	-4,249.84
10:45 - 11:00	6.00	2,249.28	-3,373.92	22:45 - 23:00	4.00	4,249.89	-4,249.89
11:00 - 11:15	6.00	2,249.46	-3,374.19	23:00 - 23:15	4.00	4,249.70	-4,249.70
11:15 - 11:30	6.00	2,249.17	-3,373.76	23:15 - 23:30	4.00	4,249.65	-4,249.65
11:30 - 11:45	6.00	2,300.26	-3,450.39	23:30 - 23:45	4.00	4,249.29	-4,249.29
11:45 - 12:00	6.00	2,699.66	-4,049.49	23:45 - 24:00	4.00	4,249.25	-4,249.25
		Total Trade	(Buy + Sell) MWh		114.0000		-332,142.27



Authorised Signatory

Name : Akhilesh Awasthy

Designation : Director Market Operations



DAILY OBLIGATION SUMMARY REPORT

Trading Date

: 18-Jun-19

: E1WB0IPC0000

Delivery Date

: 19-Jun-19

Entity ID Portfolio Code

: E1WB0IPC0002

Entity Name Portfolio Name

: IPCL Power Trading Private Limited : India_Power_Corporation_Ltd_(Form erly_DPSC_Ltd)

	Funds Payin(-) / Payout(+)	-508,481,27
•	Charges	
	> NLDC Application Fees	-7.32
	> CTU Transmission Charges	-45,578.70
	> NLDC Scheduling & Operating Charges - Buy	-153.00
	> NLDC Scheduling & Operating Charges - Sell	0.00
	> STU Transmission Charges	-12,240.00
	> Distribution Charges	0.00
	> Any other Charges	0.00
	> SLDC Scheduling and Operating Charges	-1,000.00
	> ALDC Scheduling and Operating Charges	0.00
•	Fees	-3,060.00
	> IGST	-550.80
	> SGST	0.00
	> CGST	0.00
	> UTGST	0.00
•	Total	-571,071.09

- NLDC Application Fee = ₹ 5,000.00 / (No of Successful Portfolios 683).
- Injection CTU Transmission Charges = ₹ 174.10/ MWh.
- Drawal CTU Transmission Charges = ₹ 297.90/ MWh.
- NLDC Scheduling & Operating Charges Buy = ₹ 1.00 x (Total Traded Buy Qty in MWh) NLDC Scheduling & Operating Charges - Sell = ₹ 1.00 x (Total Traded Sell Qty in MWh)
- State Transmission/Distribution Charges and Scheduling and Operating Charges are as per the Rate specified in Standing Clearance.
- Trade details displayed on the next page Annexure A.





DAILY OBLIGATION SUMMARY REPORT

Daily Trade Report

Period	Qty in MW	Rate/MWh	Amount in ₹	Period	Qty in MW	Rate/MWh	Amount in ₹
00:00 - 00:15	6.00	4,900.08	-7,350.12	12:00 - 12:15	8.00	2,740.15	-5,480.3
00:15 - 00:30	6.00	3,997.90	-5,996.85	12:15 - 12:30	8.00	2,700.99	-5,401.9
00:30 - 00:45	6.00	3,709.62	-5,564.43	12:30 - 12:45	8.00	2,740.51	-5,481.0
00:45 - 01:00	6.00	3,618.60	-5,427.90	12:45 - 13:00	8.00	2,839.08	-5,678.1
01:00 - 01:15	6.00	3,510.78	-5,266.17	13:00 - 13:15	6.00	2,707.78	-4,061.6
01:15 - 01:30	6.00	3,510.41	-5,265.62	13:15 - 13:30	6.00	2,740.83	-4,111.2
01:30 - 01:45	6.00	3,499.18	-5,248.77	13:30 - 13:45	6.00	2,750.17	-4,125.2
01:45 - 02:00	6.00	3,499.32	-5,248.98	13:45 - 14:00	6.00	2,707.07	-4,060.6
02:00 - 02:15	6.00	3,393.20	-5,089.80	14:00 - 14:15	6.00	2,791.35	-4,187.0
02:15 - 02:30	6.00	3,200.10	-4,800.15	14:15 - 14:30	6.00	2,791.34	-4,187.0
02:30 - 02:45	6.00	3,081.28	-4,621.92	14:30 - 14:45	6.00	2,446.73	-3,670.1
02:45 - 03:00	6.00	3,010.23	-4,515.35	14:45 - 15:00	6.00	2,446.06	-3,669.0
03:00 - 03:15	3.00	3,010.01	-2,257.51	15:00 - 15:15	6.00	2,592.22	-3,888.3
03:15 - 03:30	3.00	2,989.45	-2,242.09	15:15 - 15:30	6.00	2,596.86	-3,895.2
03:30 - 03:45	3.00	2,978.86	-2,234.15	15:30 - 15:45	6.00	2,602.86	-3,904.2
03:45 - 04:00	3.00	2,850.56	-2,137.92	15:45 - 16:00	6.00	2,602.46	-3,903.6
04:00 - 04:15	3.00	2,850.42	-2,137.82	16:00 - 16:15	6.00	2,800.83	-4,201.2
04:15 - 04:30	3.00	2,839.97	-2,129.98	16:15 - 16:30	6.00	2,905.77	-4,358.6
04:30 - 04:45	3.00	2,839.91	-2,129.93	16:30 - 16:45	6.00	3,189.39	-4,784.0
04:45 - 05:00	3.00	2,989.09	-2,241.82	16:45 - 17:00	6.00	3,190.00	-4,785.0
05:00 - 05:15	3.00	3,000.30	-2,250.23	17:00 - 17:15	8,00	3,010.06	-6,020.1
05:15 - 05:30	3.00	3,029.15	-2,271.86	17:15 - 17:30	8.00	3,000.07	-6,000.1
05:30 - 05:45	3.00	2,850.04	-2,137.53	17:30 - 17:45	8.00	3,189.06	-6,378.1
05:45 - 06:00	3.00	2,850.31	-2,137.73	17:45 - 18:00	8.00	3,100.63	-6,201.20
06:00 - 06:15	6.00	2,990.77	-4,486.16	18:00 - 18:15	8.00	2,839.34	-5,678.6
06:15 - 06:30	6.00	2,989,22	-4,483.83	18:15 - 18:30	8.00	3,080.14	-6,160.2
06:30 - 06:45	6.00	2,876.68	-4,315.02	18:30 - 18:45	8.00	3,189.54	-6,379.0
06:45 - 07:00	6.00	2,740.40	-4,110.60	18:45 - 19:00	8.00	3,393.63	-6,787.2
07:00 - 07:15	6.00	2,300.51	-3,450.77	19:00 - 19:15	8.00	3,709.20	-7,418.4
07:15 - 07:30	6.00	2,249.96	-3,374.94	19:15 - 19:30	8.00	4,150.55	-8,301.1
07:30 - 07:45	6.00	1,969.71	-2,954.57	19:30 - 19:45	8.00	4,305.34	-8,610.6
07:45 - 08:00	6.00	1,759.90	-2,639.85	19:45 - 20:00	8.00	4,429.88	
08:00 - 08:15	6.00	1,722.44	-2,583.66	20:00 - 20:15	8.00		-8,859.76
08:15 - 08:30	6.00	1,499.43	-2,249.15	20:15 - 20:30	8.00	4,312.82	-8,625.6
08:30 - 08:45	6.00		-2,470.59	20:15 - 20:30		4,400.85	-8,801.70
08:45 - 09:00	6.00	1,647.06 1,759.52	-2,639.28		8.00 8.00	4,305.89	-8,611.78
	8.00	2,399.64		20:45 - 21:00		4,811.67 4,800.73	-9,623.34
09:00 - 09:15 09:15 - 09:30	8.00		-4,799.28	21:00 - 21:15	8.00		-9,601.46
	8.00	2,400.47	-4,800.94	21:15 - 21:30	8.00	5,000.43	-10,000.86
09:30 - 09:45		2,609.06	-5,218.12	21:30 - 21:45	8.00	5,000.34	-10,000.68
09:45 - 10:00	8.00	2,650.01	-5,300.02	21:45 - 22:00	8.00	5,269.31	-10,538.62
10:00 - 10:15	8,00	2,602.09		22:00 - 22:15	6.00	5,650.26	-8,475.39
10:15 - 10:30	8.00	2,650.90	-5,301.80	22:15 - 22:30	6.00	5,650.81	-8,476.22
10:30 - 10:45	8.00	2,693.69	-5,387.38	22:30 - 22:45	6.00	5,750.11	-8,625.17
10:45 - 11:00	8.00	2,693.48	-5,386.96	22:45 - 23:00	6.00	5,750.38	-8,625.57
11:00 - 11:15	8.00	2,688.45	-5,376.90	23:00 - 23:15	6.00	5,750.58	-8,625.8
11:15 - 11:30	8.00	2,707.17	-5,414.34	23:15 - 23:30	6.00	5,750.28	-8,625.42
11:30 - 11:45	8.00	2,709.53	-5,419.06	23:30 - 23:45	6.00	5,750.24	-8,625.36
11:45 - 12:00	8.00	2,740.66	-5,481.32	23:45 - 24:00	6.00	5,610.65	-8,415.98

Authorised Signatory

: Akhilesh Awasthy

^{**} This is a computer generated report.



DAILY OBLIGATION SUMMARY REPORT

Trading Date

19-Jun-19

E1WB0IPC0000

Delivery Date

: 20-Jun-19

Entity ID Portfolio Code

E1WB0IPC0002

Entity Name Portfolio Name : IPCL Power Trading Private Limited : India_Power_Corporation_Ltd_(Form

erly_DPSC_Ltd)

	Funds Payin(-) / Payout(+)	-527,335.45
•	Charges	
	> NLDC Application Fees	-7.94
	> CTU Transmission Charges	-42,599.70
	> NLDC Scheduling & Operating Charges - Buy	-143.00
	> NLDC Scheduling & Operating Charges - Sell	0.00
	> STU Transmission Charges	-11,440.00
	> Distribution Charges	0.00
	> Any other Charges	0.00
	> SLDC Scheduling and Operating Charges	-1,000.00
	> ALDC Scheduling and Operating Charges	0.00
	Fees	-2,860.00
	> IGST	-514.80
	> SGST	0.00
	> CGST	0.00
	> UTGST	0.00
	Total	-585,900.89

- NLDC Application Fee = ₹ 5,000.00 / (No of Successful Portfolios 630).
- Injection CTU Transmission Charges = ₹ 174.10/ MWh.
- Drawal CTU Transmission Charges = ₹ 297.90/ MWh.
- NLDC Scheduling & Operating Charges Buy = ₹ 1.00 x (Total Traded Buy Qty in MWh) NLDC Scheduling & Operating Charges - Sell = ₹ 1.00 x (Total Traded Sell Qty in MWh)
- State Transmission/Distribution Charges and Scheduling and Operating Charges are as per the Rate specified in Standing Clearance.
- Trade details displayed on the next page Annexure A.





DAILY OBLIGATION SUMMARY REPORT

Daily Trade Report

00:15 - 00:30	Period	Qty in MW	Rate/MWh	Amount in ₹	Period	Qty in MW	Rate/MWh	Amount in ₹
00:30	00:00 - 00:15	6,00	5,400.17	-8,100.26	12:00 - 12:15	8.00	2,996.30	-5,992.60
00:45 - 01:00	00:15 - 00:30	6.00	4,336.99	-6,505.49	12:15 - 12:30	8.00	2,999.84	-5,999.68
01:00-01:15	00:30 - 00:45	6.00	4,300.02	-6,450.03	12:30 - 12:45	8.00	3,006.76	-6,013.52
01:16 - 01:30	00:45 - 01:00	6.00	3,850.24	-5,775.36	12:45 - 13:00	8.00	3,049.94	-6,099.88
01130 01145	01:00 - 01:15	6.00	3,650.93	-5,476.40	13:00 - 13:15	6.00	3,006.30	-4,509.45
01:45 - 02:00	01:15 - 01:30	6.00	3,650.02	-5,475.03	13:15 - 13:30	6.00	3,081.13	-4,621.70
02:00 - 02:15	01:30 - 01:45	6.00	3,393.37	-5,090.06	13:30 - 13:45	6.00	3,189.61	-4,784.42
02:15 - 02:30	01:45 - 02:00	6.00	3,393.19	-5,089.79	13:45 - 14:00	6.00	3,250.98	-4,876.47
02:15 - 02:30	02:00 - 02:15	6.00	3,500.40	-5,250.60	14:00 - 14:15	6.00	3,408.33	-5,112.50
02:45 - 03:00	02:15 - 02:30	6.00	3,393.27	-5,089.91	14:15 - 14:30	6.00	3,499.08	-5,248.62
02245 - 03:00 6.00 3.081.08 -4.621.02 44:45 - 15:00 6.00 3.499.30 -5.248 03:00 - 03:15 - 03:30 3.00 3.006.79 -2.255.09 15:00 - 15:15 6.00 3.518.47 -5.277 03:30 - 03:45 3.00 3.006.27 -2.255.09 15:00 - 15:15 6.00 3.518.10 -5.277 03:30 - 03:45 3.00 3.006.27 -2.255.08 15:30 - 15:45 6.00 3.500.27 -5.250 03:45 - 04:00 3.00 3.000.83 -2.250.62 15:45 - 15:00 6.00 3.499.46 -5.245 04:15 - 04:30 3.00 2.996.26 -2.247.21 16:10 - 16:15 6.00 3.696.58 -5.544 04:30 - 04:45 3.00 3.000.51 -2.250.38 16:30 - 15:45 6.00 3.696.58 -5.544 04:30 - 04:45 3.00 3.000.51 -2.250.38 16:30 - 16:45 6.00 3.741.88 -5.572 05:00 - 05:15 3.00 3.123.90 -2.342.93 17:00 - 17:15 6.00 3.509.40 -5.264 05:15 - 05:30 3.00 3.123.90 -2.342.93 17:00 - 17:15 6.00 3.509.40 -5.264 05:15 - 05:30 3.00 3.123.90 -2.342.93 17:00 - 17:15 6.00 3.500.88 -5.251 05:46 - 05:00 3.00 2.996.86 -2.247.45 17:15 17:30 6.00 3.500.47 -5.264 05:16 - 05:30 3.00 3.123.90 -2.342.93 17:00 - 17:15 6.00 3.500.47 -5.264 05:16 - 05:30 3.00 3.123.90 -2.242.93 17:15 - 17:30 6.00 3.500.47 -5.264 05:16 - 05:30 3.00 3.123.90 -2.247.48 17:45 - 18:00 6.00 3.500.47 -5.400 06:00 - 06:15 6.00 3.200.85 -4.601.28 18:00 - 18:15 6.00 3.500.47 -5.400 06:00 - 06:15 6.00 3.200.85 -4.601.28 18:00 - 18:15 6.00 3.500.47 -5.260 06:30 - 06:45 6.00 3.123.63 -4.685.45 18:30 - 18:15 6.00 3.505.97 -5.258 06:45 - 07:30 6.00 2.740.50 -4.110.75 18:15 - 18:30 6.00 3.505.97 -5.258 06:45 - 07:30 6.00 2.740.50 -4.110.75 18:15 - 19:30 6.00 4.000.49 -6.000 07:00 - 07:15 6.00 2.500.72 -3.750.89 18:30 - 18:45 6.00 5.000.89 -5.278 07:30 - 07:45 - 08:30 6.00 2.740.50 -4.110.75 18:15 - 19:30 6.00 5.500.58 -5.250 08:30 - 08:45 6.00 2.740.50 -4.740.50 -4.745.08 18:30 - 18:4	02:30 - 02:45	6.00	3,150.23	-4,725.35	14:30 - 14:45	6.00	3,499.87	-5,249.81
03:00	02:45 - 03:00	6.00	3,081.08	-4,621.62	14:45 - 15:00	6.00	3,499,30	-5,248.95
03:15 - 03:30	03:00 - 03:15	3.00	3,006.79	-2,255.09	15:00 - 15:15	6.00		-5,277.71
03:30 - 03:45 3.00 3,006.77 -2,255.08 15:30 - 15:45 6.00 3,500.27 -5,250 03:45 - 04:00 3.00 3,000.83 -2,255.02 15:45 - 16:00 6.00 3,499.46 -5,246 04:00 - 04:15 3.00 2,996.56 -2,247.42 16:00 - 16:15 6.00 3,698.58 -5,544 04:15 - 04:30 3.00 2,996.56 -2,247.42 16:15 - 16:30 6.00 3,714.88 -5,572 04:45 - 05:00 3.00 3,000.51 -2,250.38 16:30 - 16:45 6.00 3,714.88 -5,572 05:00 - 06:15 3.00 3,123.00 -2,247.65 16:45 - 17:00 6.00 3,500.40 -5,264 05:15 - 05:30 3.00 3,123.05 -2,247.65 16:45 - 17:30 6.00 3,500.98 -5,251 05:30 - 05:45 3.00 2,998.14 -2,249.30 17:30 - 17:45 6.00 3,500.98 -5,251 05:30 - 05:45 3.00 3,208.5 -4,801.28 18:00 - 18:15 6.00 3,500.77 -5,251	03:15 - 03:30	3.00	3,006.27	-2,254.70	15:15 - 15:30	A CONTRACT OF THE PARTY OF THE	3.0 40000047110	-5,277.15
03:45 - 04:00	03:30 - 03:45	3.00	3,006.77					-5,250.41
04:00 - 04:15	03:45 - 04:00	3.00			The sales are th			-5,249.19
04:15 - 04:30	04:00 - 04:15	3.00						-5,458.85
04:30 - 04:45	04:15 - 04:30		000000000000000000000000000000000000000		The state of the s			-5,544.87
04:45 - 05:00 3.00 2,996.86 -2,247.65 16:45 - 17:00 6.00 3,650.56 -5,475 05:00 - 05:15 3.00 3,123.90 -2,342.93 17:00 - 17:15 6.00 3,509.40 -5,264 05:15 - 05:30 3.00 3,123.05 -2,342.29 17:15 - 17:30 6.00 3,500.98 -5,251 05:30 - 05:45 3.00 2,999.64 -2,247.48 17:45 - 18:00 6.00 3,500.47 -5,400 06:00 - 05:15 6.00 3,200.85 -4,801.28 18:00 - 18:16 6.00 3,203.23 -4,875 06:15 - 06:30 6.00 3,250.90 -4,876.35 18:15 - 18:30 6.00 3,399.42 -5,099 06:30 - 06:45 6.00 3,123.63 -4,865.45 18:30 - 18:45 6.00 3,595.97 -5,258 06:45 - 07:00 6.00 3,029.85 -4,544.78 18:45 - 19:00 6.00 4,000.49 -6,000 07:10 - 07:15 6.00 2,990.05 -4,485.08 19:00 - 19:15 6.00 4,309.29 -6,463	04:30 - 04:45			270000000000000000000000000000000000000		LL APSWA	ALTO CONTRACTO	
05:00 - 05:15 3.00 3,123.90 -2,342.93 17:00 - 17:15 6.00 3,509.40 -5,264 05:15 - 05:30 3.00 3,123.05 -2,342.29 17:15 - 17:30 6.00 3,500.98 -5,251 05:30 - 05:45 3.00 2,999.14 -2,249.36 17:30 - 17:45 6.00 3,500.77 -5,251 05:45 - 06:00 3.00 2,996.64 -2,247.48 17:45 - 18:00 6.00 3,600.47 -5,400 06:00 - 06:15 6.00 3,200.85 -4,801.28 18:00 - 18:15 6.00 3,250.23 -4,875 06:15 - 06:30 6.00 3,250.90 -4,876.35 18:15 - 18:30 6.00 3,250.23 -4,875 06:30 - 06:45 6.00 3,123.63 -4,685.45 18:30 - 18:45 6.00 3,505.97 -5,258 06:45 - 07:00 6.00 3,028.85 -4,44.78 18:45 - 19:00 6.00 4,000.49 -6,000 07:00 - 07:15 6.00 2,990.05 -4,485.08 19:00 - 19:15 6.00 4,309.29 -6,463 07:15 - 07:30 6.00 2,740.50 -4,110.75 19:15 - 19:30 6.00 4,912.22 -7,368 07:30 - 07:45 6.00 2,500.72 -3,751.08 19:30 - 19:45 6.00 5,02.91 -7,639 07:45 - 08:00 6.00 1,797.25 -2,685.88 19:45 - 20:00 6.00 5,02.91 -7,639 08:00 - 08:15 6.00 2,400.45 -3,600.68 20:30 - 20:45 6.00 5,178.06 -7,767 08:30 - 08:45 6.00 2,740.59 -4,403.91 20:45 - 21:00 6.00 5,500.58 -8,250 09:00 - 09:15 8.00 2,798.90 -5,597.80 21:15 - 21:30 6.00 5,500.58 -8,250 09:00 - 09:15 8.00 2,798.90 -5,597.80 21:15 - 21:30 6.00 5,500.79 -8,251 09:30 - 09:45 8.00 2,798.90 -5,597.80 21:15 - 21:30 6.00 5,500.79 -8,251 09:30 - 09:45 8.00 2,798.90 -5,597.80 21:15 - 21:30 6.00 5,600.77 -8,401 09:45 - 10:00 8.00 2,986.79 -5,993.58 21:45 - 22:20 6.00 5,600.77 -8,401 09:45 - 10:00 8.00 2,986.79 -5,993.58 21:45 - 22:20 6.00 5,600.77 -8,401 09:45 - 10:00 8.00 2,986.79 -5,983.58 21:45 - 22:30 6.00 6,600.32 -9,900 10:01 - 10:15 8.00 2,996.79 -5,983.58 21:45 - 22:30 6.00 6,600.32 -9,900 10:01 - 10:15 8.00 2,905.79 -5,400.59	THE COURSE OF THE PARTY OF THE	_						
05:15 - 05:30 3.00 3,123.05 -2,342.29 17:15 - 17:30 6.00 3,500.98 -5,251 05:30 - 05:45 3.00 2,999.14 -2,249.36 17:30 - 17:45 6.00 3,500.77 -5,251 05:45 - 06:00 3.00 2,996.64 -2,247.48 17:45 - 18:00 6.00 3,500.47 -5,400 06:00 - 06:15 6.00 3,200.85 -4,801.28 18:00 - 18:15 6.00 3,250.23 -4,875 06:15 - 06:30 6.00 3,250.90 -4,876.35 18:15 - 18:30 6.00 3,590.97 -5,258 06:30 - 06:45 6.00 3,123.63 -4,685.45 18:30 - 18:45 6.00 3,505.97 -5,258 06:45 - 07:00 6.00 3,028.85 -4,544.78 18:45 - 19:00 6.00 4,000.49 -6,000 07:00 - 07:15 6.00 2,990.05 -4,485.08 19:00 - 19:15 6.00 4,390.29 -6,463 07:30 - 07:45 6.00 2,500.72 -3,751.08 19:30 - 19:15 6.00 4,912.22 -7,884	THE STATE OF THE S							
05:30 - 05:45 3.00	CONTRACTOR AND CONTRACTOR	1009000						100000000000000000000000000000000000000
05:45 - 06:00			2000 NOTES 100000 TO	SHEEK-OLDS COMP.	Commence of Landers		0-200000	
06:00 - 06:15 6.00 3,200.85 -4,801.28 18:00 - 18:15 6.00 3,250.23 -4,875 06:15 - 06:30 6.00 3,250.90 -4,876.35 18:15 - 18:30 6.00 3,399.42 -5,099 06:30 - 06:45 6.00 3,123.63 -4,685.45 18:30 - 18:45 6.00 3,505.97 -5,258 06:45 - 07:00 6.00 3,029.85 -4,544.78 18:45 - 19:00 6.00 4,000.49 -6,000 07:00 - 07:15 6.00 2,990.05 -4,485.08 19:00 - 19:15 6.00 4,309.29 -6,463 07:15 - 07:30 6.00 2,740.50 -4,110.75 19:15 - 19:30 6.00 4,912.22 -7,363 07:45 - 08:00 6.00 1,797.25 -2,695.88 19:45 - 20:00 6.00 5,092.91 -7,639 08:00 - 08:15 6.00 1,722.80 -2,594.20 20:15 - 20:30 6.00 5,097.61 -7,646 08:15 - 08:30 6.00 1,722.80 -2,584.20 20:15 - 20:30 6.00 5,180.53 -7,740		A Alberta					1002/4/0/2002/2012	
06:15 - 06:30 6.00 3,250.90 -4,876.35 18:15 - 18:30 6.00 3,399.42 -5,099 06:30 - 06:45 6.00 3,123.63 -4,685.45 18:30 - 18:45 6.00 3,505.97 -5,258 06:45 - 07:00 6.00 3,029.85 -4,544.78 18:45 - 19:00 6,00 4,000.49 -6,000 07:00 - 07:15 6.00 2,990.05 -4,485.08 19:00 - 19:15 6,00 4,399.29 -6,463 07:15 - 07:30 6.00 2,740.50 -4,110.75 19:15 - 19:30 6,00 4,912.22 -7,368 07:30 - 07:45 6.00 2,500.72 -3,751.08 19:30 - 19:45 6,00 5,092.91 -7,638 07:45 - 08:00 6.00 1,797.25 -2,695.88 19:45 - 20:00 6,00 5,227.93 -7,841 08:00 - 08:15 6.00 1,139.83 -1,709.75 20:00 - 20:15 6,00 5,197.61 -7,646 08:45 - 08:30 6.00 1,722.80 -2,584.20 20:15 - 20:30 6,00 5,160.53 -7,740		THE RESERVE AND ADDRESS OF THE PERSON NAMED IN						
06:30 - 06:45 6.00 3,123.63 -4,685.45 18:30 - 18:45 6.00 3,505.97 -5,288 06:45 - 07:00 6.00 3,029.85 -4,544.78 18:45 - 19:00 6.00 4,000.49 -6,000 07:00 - 07:15 6.00 2,990.05 -4,485.08 19:00 - 19:15 6.00 4,309.29 -6,463 07:15 - 07:30 6.00 2,740.50 -4,110.75 19:15 - 19:30 6.00 4,912.22 -7,368 07:30 - 07:45 6.00 2,500.72 -3,751.08 19:30 - 19:45 6.00 5,092.91 -7,639 07:45 - 08:00 6.00 1,797.25 -2,695.88 19:45 - 20:00 6.00 5,227.93 -7,841 08:00 - 08:15 6.00 1,722.80 -2,584.20 20:15 - 20:30 6.00 5,178.06 -7,767 08:30 - 08:45 6.00 2,400.45 -3,600.68 20:30 - 20:45 6.00 5,160.53 -7,740 08:45 - 09:00 6.00 2,691.27 -4,036.91 20:45 - 21:00 6.00 5,500.58 -8,250	370-20-20-20-20-20-20-20-20-20-20-20-20-20							
06:45 - 07:00 6.00 3,029.85 -4,544.78 18:45 - 19:00 6.00 4,000.49 -6,000 07:00 - 07:15 6.00 2,990.05 -4,485.08 19:00 - 19:15 6.00 4,309.29 -6,463 07:15 - 07:30 6.00 2,740.50 -4,110.75 19:15 - 19:30 6.00 4,912.22 -7,368 07:30 - 07:45 6.00 2,500.72 -3,751.08 19:30 - 19:45 6.00 5,092.91 -7,639 07:45 - 08:00 6.00 1,797.25 -2,695.88 19:45 - 20:00 6.00 5,227.93 -7,841 08:15 - 08:30 6.00 1,722.80 -2,584.20 20:15 - 20:30 6.00 5,178.06 -7,676 08:30 - 08:45 6.00 2,400.45 -3,600.68 20:30 - 20:45 6.00 5,160.53 -7,740 08:45 - 09:00 6.00 2,691.27 -4,036.91 20:45 - 21:00 6.00 5,500.58 -8,250 09:01 - 09:15 8.00 2,735.45 -5,470.90 21:00 - 21:15 6.00 5,500.58 -8,250	Section (CERTIFICATION PRODUCTION		VA			W		
07:00 - 07:15 6.00 2,990.05 -4,485.08 19:00 - 19:15 6.00 4,309.29 -6,463 07:15 - 07:30 6.00 2,740.50 -4,110.75 19:15 - 19:30 6.00 4,912.22 -7,368 07:30 - 07:45 6.00 2,500.72 -3,751.08 19:30 - 19:45 6.00 5,092.91 -7,639 07:45 - 08:00 6.00 1,797.25 -2,695.88 19:45 - 20:00 6.00 5,227.93 -7,841 08:00 - 08:15 6.00 1,139.83 -1,709.75 20:00 - 20:15 6.00 5,097.61 -7,646 08:15 - 08:30 6.00 1,722.80 -2,584.20 20:15 - 20:30 6.00 5,178.06 -7,767 08:30 - 08:45 6.00 2,400.45 -3,600.68 20:30 - 20:45 6.00 5,160.53 -7,740 08:45 - 09:00 6.00 2,691.27 -4,036.91 20:45 - 21:00 6.00 5,500.58 -8,250 09:01 - 09:15 8.00 2,735.45 -5,470.90 21:00 - 21:15 6.00 5,500.79 -8,251		-						
07:15 - 07:30 6.00 2,740.50 -4,110.75 19:15 - 19:30 6.00 4,912.22 -7,368 07:30 - 07:45 6.00 2,500.72 -3,751.08 19:30 - 19:45 6.00 5,092.91 -7,639 07:45 - 08:00 6.00 1,797.25 -2,695.88 19:45 - 20:00 6.00 5,227.93 -7,841 08:00 - 08:15 6.00 1,139.83 -1,709.75 20:00 - 20:15 6.00 5,097.61 -7,646 08:15 - 08:30 6.00 1,722.80 -2,584.20 20:15 - 20:30 6.00 5,178.06 -7,767 08:30 - 08:45 6.00 2,400.45 -3,600.68 20:30 - 20:45 6.00 5,160.53 -7,740 08:45 - 09:00 6.00 2,691.27 -4,036.91 20:45 - 21:00 6.00 5,500.58 -8,250 09:00 - 09:15 8.00 2,735.45 -5,470.90 21:00 - 21:15 6.00 5,500.79 -8,250 09:30 - 09:45 8.00 2,740.59 -5,597.80 21:15 - 21:30 6.00 5,500.79 -8,251						Description of the Control of the Co		20,101/2022222
07:30 - 07:45 6.00 2,500.72 -3,751.08 19:30 - 19:45 6.00 5,092.91 -7,639 07:45 - 08:00 6.00 1,797.25 -2,695.88 19:45 - 20:00 6.00 5,227.93 -7,841 08:00 - 08:15 6.00 1,139.83 -1,709.75 20:00 - 20:15 6.00 5,097.61 -7,646 08:15 - 08:30 6.00 1,722.80 -2,584.20 20:15 - 20:30 6.00 5,178.06 -7,767 08:30 - 08:45 6.00 2,400.45 -3,600.68 20:30 - 20:45 6.00 5,160.53 -7,740 08:45 - 09:00 6.00 2,691.27 -4,036.91 20:45 - 21:00 6.00 5,500.58 -8,250 09:00 - 09:15 8.00 2,735.45 -5,470.90 21:00 - 21:15 6.00 5,500.19 -8,250 09:15 - 09:30 8.00 2,798.90 -5,597.80 21:15 - 21:30 6.00 5,500.79 -8,251 09:34 - 10:00 8.00 2,740.59 -5,481.18 21:30 - 21:45 6.00 5,600.77 -8,401								
07:45 - 08:00 6.00 1,797.25 -2,695.88 19:45 - 20:00 6.00 5,227.93 -7,841 08:00 - 08:15 6.00 1,139.83 -1,709.75 20:00 - 20:15 6.00 5,097.61 -7,646 08:15 - 08:30 6.00 1,722.80 -2,584.20 20:15 - 20:30 6.00 5,178.06 -7,767 08:30 - 08:45 6.00 2,400.45 -3,600.68 20:30 - 20:45 6.00 5,160.53 -7,740 08:45 - 09:00 6.00 2,691.27 -4,036.91 20:45 - 21:00 6.00 5,500.58 -8,250 09:00 - 09:15 8.00 2,735.45 -5,470.90 21:00 - 21:15 6.00 5,500.19 -8,250 09:15 - 09:30 8.00 2,798.90 -5,597.80 21:15 - 21:30 6.00 5,500.79 -8,251 09:30 - 09:45 8.00 2,740.59 -5,481.18 21:30 - 21:45 6.00 5,600.77 -8,401 10:00 - 10:15 8.00 2,996.79 -5,993.58 21:45 - 22:00 6.00 5,200.99 -8,701	The In-third Name of Control of Control				Constitution of the last of th			
08:00 - 08:15 6.00 1,139.83 -1,709.75 20:00 - 20:15 6.00 5,097.61 -7,646 08:15 - 08:30 6.00 1,722.80 -2,584.20 20:15 - 20:30 6.00 5,178.06 -7,767 08:30 - 08:45 6.00 2,400.45 -3,600.68 20:30 - 20:45 6.00 5,160.53 -7,740 08:45 - 09:00 6.00 2,691.27 -4,036.91 20:45 - 21:00 6.00 5,500.58 -8,250 09:00 - 09:15 8.00 2,735.45 -5,470.90 21:00 - 21:15 6.00 5,500.19 -8,250 09:15 - 09:30 8.00 2,798.90 -5,597.80 21:15 - 21:30 6.00 5,500.79 -8,251 09:30 - 09:45 8.00 2,794.59 -5,481.18 21:30 - 21:45 6.00 5,600.77 -8,401 09:45 - 10:00 8.00 2,996.79 -5,993.58 21:45 - 22:00 6.00 5,800.92 -8,701 10:00 - 10:15 8.00 2,957.00 -5,914.00 22:00 - 22:15 6.00 6,200.99 -9,301	AND THE PROPERTY OF THE PARTY O		192 (Mary 1945) - 1946)					
08:15 - 08:30 6.00 1,722,80 -2,584,20 20:15 - 20:30 6.00 5,178,06 -7,767 08:30 - 08:45 6.00 2,400,45 -3,600,68 20:30 - 20:45 6.00 5,160,53 -7,740 08:45 - 09:00 6.00 2,691,27 -4,036,91 20:45 - 21:00 6.00 5,500,58 -8,250 09:00 - 09:15 8.00 2,735,45 -5,470,90 21:05 - 21:35 6.00 5,500,19 -8,250 09:15 - 09:30 8.00 2,798,90 -5,597,80 21:15 - 21:30 6.00 5,500,79 -8,251 09:30 - 09:45 8.00 2,740.59 -5,481,18 21:30 - 21:45 6.00 5,600,77 -8,401 09:45 - 10:00 8.00 2,996.79 -5,993,58 21:45 - 22:00 6.00 5,800,92 -8,701 10:00 - 10:15 8.00 2,957.00 -5,914.00 22:00 - 22:15 6.00 6,200,90 -9,301 10:15 - 10:30 8.00 2,805.51 -5,611.02 22:15 - 22:30 6.00 6,200,98 -9,301					The second secon	The state of the s	200000000000000000000000000000000000000	
08:30 - 08:45 6.00 2,400.45 -3,600.68 20:30 - 20:45 6.00 5,160.53 -7,740 08:45 - 09:00 6.00 2,691.27 -4,036.91 20:45 - 21:00 6.00 5,500.58 -8,250 09:00 - 09:15 8.00 2,735.45 -5,470.90 21:00 - 21:15 6.00 5,500.19 -8,250 09:15 - 09:30 8.00 2,798.90 -5,597.80 21:15 - 21:30 6.00 5,500.79 -8,251 09:30 - 09:45 8.00 2,740.59 -5,481.18 21:30 - 21:45 6.00 5,600.77 -8,401 09:45 - 10:00 8.00 2,996.79 -5,993.58 21:45 - 22:00 6.00 5,800.92 -8,701 10:00 - 10:15 8.00 2,957.00 -5,914.00 22:00 - 22:15 6.00 6,200.90 -9,301 10:15 - 10:30 8.00 2,805.51 -5,611.02 22:15 - 22:30 6.00 6,200.98 -9,301 10:30 - 10:45 8.00 2,700.29 -5,400.58 22:30 - 22:45 6.00 6,510.85 -9,766						CONTRACTOR CONTRACTOR	(0) (0) (0) (0) (0)	
08:45 - 09:00 6.00 2,691.27 -4,036.91 20:45 - 21:00 6.00 5,500.58 -8,250 09:00 - 09:15 8.00 2,735.45 -5,470.90 21:00 - 21:15 6.00 5,500.19 -8,250 09:15 - 09:30 8.00 2,798.90 -5,597.80 21:15 - 21:30 6.00 5,500.79 -8,251 09:30 - 09:45 8.00 2,740.59 -5,481.18 21:30 - 21:45 6.00 5,600.77 -8,401 09:45 - 10:00 8.00 2,996.79 -5,993.58 21:45 - 22:00 6.00 5,800.92 -8,701 10:00 - 10:15 8.00 2,957.00 -5,914.00 22:00 - 22:15 6.00 6,200.90 -9,301 10:15 - 10:30 8.00 2,805.51 -5,611.02 22:15 - 22:30 6.00 6,200.98 -9,301 10:30 - 10:45 8.00 2,700.29 -5,400.58 22:30 - 22:45 6.00 6,510.85 -9,766 10:45 - 11:00 8.00 2,502.79 -5,005.58 22:45 - 23:00 6.00 6,600.32 -9,900.		THE RESERVE OF THE PARTY OF THE				The state of the s		
09:00 - 09:15 8.00 2,735.45 -5,470.90 21:00 - 21:15 6.00 5,500.19 -8,250 09:15 - 09:30 8.00 2,798.90 -5,597.80 21:15 - 21:30 6.00 5,500.79 -8,251 09:30 - 09:45 8.00 2,740.59 -5,481.18 21:30 - 21:45 6.00 5,600.77 -8,401 09:45 - 10:00 8.00 2,996.79 -5,993.58 21:45 - 22:00 6.00 5,800.92 -8,701 10:00 - 10:15 8.00 2,957.00 -5,914.00 22:00 - 22:15 6.00 6,200.90 -9,301 10:15 - 10:30 8.00 2,805.51 -5,611.02 22:15 - 22:30 6.00 6,200.98 -9,301 10:30 - 10:45 8.00 2,700.29 -5,400.58 22:30 - 22:45 6.00 6,510.85 -9,766 10:45 - 11:00 8.00 2,502.79 -5,005.58 22:45 - 23:00 6.00 6,600.32 -9,900. 11:00 - 11:15 8.00 2,691.04 -5,382.08 23:00 - 23:15 6.00 6,504.19 -9,756.								
09:15 - 09:30 8.00 2,798.90 -5,597.80 21:15 - 21:30 6.00 5,500.79 -8,251 09:30 - 09:45 8.00 2,740.59 -5,481.18 21:30 - 21:45 6.00 5,600.77 -8,401 09:45 - 10:00 8.00 2,996.79 -5,993.58 21:45 - 22:00 6.00 5,800.92 -8,701 10:00 - 10:15 8.00 2,957.00 -5,914.00 22:00 - 22:15 6.00 6,200.90 -9,301 10:15 - 10:30 8.00 2,805.51 -5,611.02 22:15 - 22:30 6.00 6,200.98 -9,301 10:30 - 10:45 8.00 2,700.29 -5,400.58 22:30 - 22:45 6.00 6,510.85 -9,766 10:45 - 11:00 8.00 2,502.79 -5,005.58 22:45 - 23:00 6.00 6,600.32 -9,900. 11:00 - 11:15 8.00 2,691.04 -5,382.08 23:00 - 23:15 6.00 6,504.19 -9,756. 11:15 - 11:30 8.00 2,729.26 -5,458.52 23:15 - 23:30 6.00 6,500.75 -9,751.		100 Local Co. Land 100 Local Co.			The state of the s			
09:30 - 09:45 8.00 2,740.59 -5,481.18 21:30 - 21:45 6.00 5,600.77 -8,401 09:45 - 10:00 8.00 2,996.79 -5,993.58 21:45 - 22:00 6.00 5,800.92 -8,701 10:00 - 10:15 8.00 2,957.00 -5,914.00 22:00 - 22:15 6.00 6,200.90 -9,301 10:15 - 10:30 8.00 2,805.51 -5,611.02 22:15 - 22:30 6.00 6,200.98 -9,301 10:30 - 10:45 8.00 2,700.29 -5,400.58 22:30 - 22:45 6.00 6,510.85 -9,766 10:45 - 11:00 8.00 2,502.79 -5,005.58 22:45 - 23:00 6.00 6,600.32 -9,900 11:00 - 11:15 8.00 2,691.04 -5,382.08 23:00 - 23:15 6.00 6,504.19 -9,756 11:15 - 11:30 8.00 2,729.26 -5,458.52 23:15 - 23:30 6.00 6,500.75 -9,751 11:30 - 11:45 8.00 2,700.01 -5,400.02 23:30 - 23:45 6.00 6,500.24 -9,750						A STATE OF THE STA	0.000 - 0.000 - 0.000	- Allert Control
09:45 - 10:00 8.00 2,996.79 -5,993.58 21:45 - 22:00 6.00 5,800.92 -8,701 10:00 - 10:15 8.00 2,957.00 -5,914.00 22:00 - 22:15 6.00 6,200.90 -9,301 10:15 - 10:30 8.00 2,805.51 -5,611.02 22:15 - 22:30 6.00 6,200.98 -9,301 10:30 - 10:45 8.00 2,700.29 -5,400.58 22:30 - 22:45 6.00 6,510.85 -9,766 10:45 - 11:00 8.00 2,502.79 -5,005.58 22:45 - 23:00 6.00 6,600.32 -9,900 11:00 - 11:15 8.00 2,691.04 -5,382.08 23:00 - 23:15 6.00 6,504.19 -9,756 11:15 - 11:30 8.00 2,729.26 -5,458.52 23:15 - 23:30 6.00 6,500.75 -9,751 11:30 - 11:45 8.00 2,700.01 -5,400.02 23:30 - 23:45 6.00 6,500.24 -9,750 11:45 - 12:00 8.00 2,740.63 -5,481.26 23:45 - 24:00 6.00 6,200.78 -9,301								
10:00 - 10:15 8.00 2,957.00 -5,914.00 22:00 - 22:15 6.00 6,200.90 -9,301 10:15 - 10:30 8.00 2,805.51 -5,611.02 22:15 - 22:30 6.00 6,200.98 -9,301 10:30 - 10:45 8.00 2,700.29 -5,400.58 22:30 - 22:45 6.00 6,510.85 -9,766 10:45 - 11:00 8.00 2,502.79 -5,005.58 22:45 - 23:00 6.00 6,600.32 -9,900 11:00 - 11:15 8.00 2,691.04 -5,382.08 23:00 - 23:15 6.00 6,504.19 -9,756 11:15 - 11:30 8.00 2,729.26 -5,458.52 23:15 - 23:30 6.00 6,500.75 -9,751 11:30 - 11:45 8.00 2,700.01 -5,400.02 23:30 - 23:45 6.00 6,500.24 -9,750 11:45 - 12:00 8.00 2,740.63 -5,481.26 23:45 - 24:00 6.00 6,200.78 -9,301						The second secon		
10:15 - 10:30 8.00 2,805.51 -5,611.02 22:15 - 22:30 6.00 6,200.98 -9,301 10:30 - 10:45 8.00 2,700.29 -5,400.58 22:30 - 22:45 6.00 6,510.85 -9,766 10:45 - 11:00 8.00 2,502.79 -5,005.58 22:45 - 23:00 6.00 6,600.32 -9,900 11:00 - 11:15 8.00 2,691.04 -5,382.08 23:00 - 23:15 6.00 6,504.19 -9,756 11:15 - 11:30 8.00 2,729.26 -5,458.52 23:15 - 23:30 6.00 6,500.75 -9,751 11:30 - 11:45 8.00 2,700.01 -5,400.02 23:30 - 23:45 6.00 6,500.24 -9,750 11:45 - 12:00 8.00 2,740.63 -5,481.26 23:45 - 24:00 6.00 6,200.78 -9,301	The second secon		and an appropriate the second					
10:30 - 10:45 8.00 2,700.29 -5,400.58 22:30 - 22:45 6.00 6,510.85 -9,766 10:45 - 11:00 8.00 2,502.79 -5,005.58 22:45 - 23:00 6.00 6,600.32 -9,900 11:00 - 11:15 8.00 2,691.04 -5,382.08 23:00 - 23:15 6.00 6,504.19 -9,756 11:15 - 11:30 8.00 2,729.26 -5,458.52 23:15 - 23:30 6.00 6,500.75 -9,751 11:30 - 11:45 8.00 2,700.01 -5,400.02 23:30 - 23:45 6.00 6,500.24 -9,750 11:45 - 12:00 8.00 2,740.63 -5,481.26 23:45 - 24:00 6.00 6,200.78 -9,301		The second secon	200 000 000 000 000 000	2,000				
10:45 - 11:00 8.00 2,502.79 -5,005.58 22:45 - 23:00 6.00 6,600.32 -9,900 11:00 - 11:15 8.00 2,691.04 -5,382.08 23:00 - 23:15 6.00 6,504.19 -9,756 11:15 - 11:30 8.00 2,729.26 -5,458.52 23:15 - 23:30 6.00 6,500.75 -9,751 11:30 - 11:45 8.00 2,700.01 -5,400.02 23:30 - 23:45 6.00 6,500.24 -9,750 11:45 - 12:00 8.00 2,740.63 -5,481.26 23:45 - 24:00 6.00 6,200.78 -9,301		-	The state of the s				260500000000000000000000000000000000000	11.0000 10.000 10.000
11:00 - 11:15 8.00 2,691.04 -5,382.08 23:00 - 23:15 6.00 6,504.19 -9,756. 11:15 - 11:30 8.00 2,729.26 -5,458.52 23:15 - 23:30 6.00 6,500.75 -9,751. 11:30 - 11:45 8.00 2,700.01 -5,400.02 23:30 - 23:45 6.00 6,500.24 -9,750. 11:45 - 12:00 8.00 2,740.63 -5,481.26 23:45 - 24:00 6.00 6,200.78 -9,301.						THE RESERVOIR		
11:15 - 11:30 8.00 2,729.26 -5,458.52 23:15 - 23:30 6.00 6,500.75 -9,751. 11:30 - 11:45 8.00 2,700.01 -5,400.02 23:30 - 23:45 6.00 6,500.24 -9,750. 11:45 - 12:00 8.00 2,740.63 -5,481.26 23:45 - 24:00 6.00 6,200.78 -9,301.					The state of the s			
11:30 - 11:45 8.00 2,700.01 -5,400.02 23:30 - 23:45 6.00 6,500.24 -9,750.01 11:45 - 12:00 8.00 2,740.63 -5,481.26 23:45 - 24:00 6.00 6,200.78 -9,301.01								
11:45 - 12:00 8.00 2,740.63 -5,481.26 23:45 - 24:00 6.00 6,200.78 -9,301.	The second secon	579-1006				The state of the s		
						-		20/4/4/20/000/4/20
LOTAL LEAGO (MILLY & SAID MILLION 1 449 00001		0.00			25.45 - 24.00	143,0000	0,200.76	-9,301.17 -527,335.45

Authorised Signatory

Designation :

: Akhilesh Awasthy



DAILY OBLIGATION SUMMARY REPORT

Trading Date Entity ID Portfolio Code

: 20-Jun-19

: E1WB0IPC0000 : E1WB0IPC0002 Delivery Date

: 21-Jun-19

Entity Name Portfolio Name

: IPCL Power Trading Private Limited : India_Power_Corporation_Ltd_(Form erly_DPSC_Ltd)

	Funds Payin(-) / Payout(+)	-104,855.60
•	Charges	
	> NLDC Application Fees	-8.45
	> CTU Transmission Charges	-8,043.30
	> NLDC Scheduling & Operating Charges - Buy	-27,00
	> NLDC Scheduling & Operating Charges - Sell	0.00
	> STU Transmission Charges	-2,160.00
	> Distribution Charges	0.00
	> Any other Charges	0.00
	> SLDC Scheduling and Operating Charges	-1,000.00
	> ALDC Scheduling and Operating Charges	0.00
•	Fees	-540.00
	> IGST	-97.20
	> SGST	0.00
	> CGST	0.00
	> UTGST	0.00
	Total	-116,731,55

- NLDC Application Fee = \$ 5,000.00 / (No of Successful Portfolios 592).
- Injection CTU Transmission Charges = ₹ 174.10/ MWh.
- Drawal CTU Transmission Charges = ₹ 297.90/ MWh.
- NLDC Scheduling & Operating Charges Buy = ₹ 1.00 x (Total Traded Buy Qty in MWh) NLDC Scheduling & Operating Charges - Sell = ₹ 1.00 x (Total Traded Sell Qty in MWh)
- State Transmission/Distribution Charges and Scheduling and Operating Charges are as per the Rate specified in Standing Clearance.
- Trade details displayed on the next page Annexure A.





DAILY OBLIGATION SUMMARY REPORT

Daily Trade Report

Period	Qty in MW	Rate/MWh	Amount in ₹	Period	Qty in MW	Rate/MWh	Amount in ₹
00:00 - 00:15	6,00	6,201.17	-9,301.76	12:00 - 12:15	0.00	3,096.91	0.00
00:15 - 00:30	6.00	5,181.62	-7,772.43	12:15 - 12:30	0.00	3,201.95	0.00
00:30 - 00:45	6.00	5,110.51	-7,665.77	12:30 - 12:45	0.00	2,900.86	0.00
00:45 - 01:00	6.00	4,510.80	-6,766.20	12:45 - 13:00	0.00	2,750.41	0.00
01:00 - 01:15	6.00	3,989.58	-5,984.37	13:00 - 13:15	0.00	2,701,32	0.00
01:15 - 01:30	6.00	3,926.30	-5,889.45	13:15 - 13:30	0.00	2,906.40	0.00
01:30 - 01:45	6.00	3,833.34	-5,750.01	13:30 - 13:45	0.00	2,999.40	0.00
01:45 - 02:00	6.00	3,709.24	-5,563.86	13:45 - 14:00	0.00	3,057.95	0.00
02:00 - 02:15	6.00	3,709.17	-5,563,76	14:00 - 14:15	0.00	3,153,36	0.00
02:15 - 02:30	6.00	3,510.99	-5,266.49	14:15 - 14:30	0.00	3,444.01	0.00
02:30 - 02:45	6.00	3,510.53	-5,265.80	14:30 - 14:45	0.00	3,499.25	0.00
02:45 - 03:00	6.00	3,510.09	-5,265.14	14:45 - 15:00	0.00	3,500,58	0.00
03:00 - 03:15	3.00	3,544.35	-2,658.26	15:00 - 15:15	0.00	3,667.75	0.00
03:15 - 03:30	3.00	3,499.36	-2,624.52	15:15 - 15:30	0.00	3,696.54	0.00
03:30 - 03:45	3.00	3,269.62	-2,452.22	15:30 - 15:45	0.00	3,700.05	0.00
03:45 - 04:00	3,00	3,017.96	-2,263.47	15:45 - 16:00	0.00	3,615.35	0.00
04:00 - 04:15	3.00	3,035.11	-2,276.33	16:00 - 16:15	0.00	3,650.97	0.00
04:15 - 04:30	3.00	3,010.03	-2,257.52	16:15 - 16:30	0.00		525,000
04:30 - 04:45	3.00	3,006.45	-2,254.84	16:30 - 16:45	0.00	3,646.09	0.00
04:45 - 05:00	3.00	2,996.92	-2,247.69	16:45 - 17:00	0.00	3,500.97	0.00
05:00 - 05:15	3.00	3,081.62	-2,311.22	120700000011-1-01-01-01-01-01-01-	TAN TOTAL	2,999.74	0.00
05:15 - 05:30	3.00	3,170.46		17:00 - 17:15	0.00	3,000.27	0.00
05:30 - 05:45	3.00	3,269.69	-2,377.85	17:15 - 17:30	0.00	2,999.90	0.00
05:45 - 06:00	3.00		-2,452.27	17:30 - 17:45	0.00	2,839.76	0.00
06:00 - 06:15	0.00	3,499.21	-2,624.41	17:45 - 18:00	0.00	3,010.82	0.00
06:00 - 06:15		3,732.03	0.00	18:00 - 18:15	0.00	2,839.59	0.00
06:30 - 06:45	0.00	3,618.28	0,00	18:15 - 18:30	0.00	3,400.63	0.00
The second second second	0.00	3,510.70	0.00	18:30 - 18:45	0.00	3,833.92	0.00
06:45 - 07:00	0.00	3,510.05	0.00	18:45 - 19:00	0.00	4,100.82	0.00
07:00 - 07:15	0.00	2,990.19	0.00	19:00 - 19:15	0.00	5,071.95	0.00
07:15 - 07:30	0.00	2,740.25	0.00	19:15 - 19:30	0.00	5,692.22	0.00
07:30 - 07:45	0.00	2,577.24	0.00	19:30 - 19:45	0.00	5,878.90	0.00
07:45 - 08:00	0.00	2,249.32	0.00	19:45 - 20:00	0.00	6,000.46	0.00
08:00 - 08:15	0.00	2,249.51	0.00	20:00 - 20:15	0.00	5,873.29	0.00
08:15 - 08:30	0.00	2,249.40	0.00	20:15 - 20:30	0.00	5,966.44	0.00
08:30 - 08:45	0.00	2,249.95	0.00	20:30 - 20:45	0.00	5,969.10	0.00
08:45 - 09:00	0.00	2,693.51	0.00	20:45 - 21:00	0.00	6,267.05	0.00
09:00 - 09:15	0.00	3,000.35	0.00	21:00 - 21:15	0.00	6,267.23	0.00
09:15 - 09:30	0.00	3,300.13	0.00	21:15 - 21:30	0.00	6,273.27	0.00
09:30 - 09:45	0.00	3,300.61	0.00	21:30 - 21:45	0.00	6,373.65	0.00
09:45 - 10:00	0.00	3,499.66	0.00	21:45 - 22:00	0.00	6,570.51	0.00
10:00 - 10:15	0.00	3,499.54	0.00	22:00 - 22:15	0.00	6,974.70	0.00
10:15 - 10:30	0.00	3,400.68	0.00	22:15 - 22:30	0.00	6,989.64	0,00
10:30 - 10:45	0.00	3,300.66	0.00	22:30 - 22:45	0.00	7,313.78	0.00
10:45 - 11:00	0.00	3,300.42	0.00	22:45 - 23:00	0.00	7,600.57	0.00
11:00 - 11:15	0.00	3,300,38	0.00	23:00 - 23:15	0.00	7,290.72	0.00
11:15 - 11:30	0.00	3,236.16	0,00	23:15 - 23:30	0.00	7,276.40	0.00
11:30 - 11:45	0.00	3,150.76	0.00	23:30 - 23:45	0.00	7,278.25	0.00
11:45 - 12:00	0.00	3,150.44	0.00	23:45 - 24:00	0.00	7,000.06	0.00
		Total Trade	(Buy + Sell) MWh		27.0000		-104,855.60



Authorised Signatory

Name : Akhilesh Awasthy



DAILY OBLIGATION SUMMARY REPORT

Trading Date

: 21-Jun-19

Delivery Date

: 22-Jun-19

Entity ID Portfolio Code : E1WB0IPC0000 : E1WB0IPC0002 Entity Name Portfolio Name : IPCL Power Trading Private Limited : India_Power_Corporation_Ltd_(Form

erly_DPSC_Ltd)

•	Funds Payin(-) / Payout(+)	-545,251.23
•	Charges	
	> NLDC Application Fees	-8.46
	> CTU Transmission Charges	-42,897.60
	> NLDC Scheduling & Operating Charges - Buy	-144.00
	> NLDC Scheduling & Operating Charges - Sell	0.00
	> STU Transmission Charges	-11,520.00
	> Distribution Charges	0.00
	> Any other Charges	0.00
	> SLDC Scheduling and Operating Charges	-1,000.00
	> ALDC Scheduling and Operating Charges	0.00
•	Fees	-2,880.00
	> IGST	-518.40
	> SGST	0.00
	> CGST	0.00
	> UTGST	0.00
	Total	-604,219.69

- NLDC Application Fee = ₹ 5,000.00 / (No of Successful Portfolios 591).
- Injection CTU Transmission Charges = ₹ 174.10/ MWh.
- Drawal CTU Transmission Charges = ₹ 297.90/ MWh.
- NLDC Scheduling & Operating Charges Buy = ₹ 1.00 x (Total Traded Buy Qty in MWh) NLDC Scheduling & Operating Charges Sell = ₹ 1.00 x (Total Traded Sell Qty in MWh)
- State Transmission/Distribution Charges and Scheduling and Operating Charges are as per the Rate specified in Standing Clearance.
- Trade details displayed on the next page Annexure A.





DAILY OBLIGATION SUMMARY REPORT

Daily Trade Report

Period	Qty in MW	Rate/MWh	Amount in ₹	Period	Qty in MW	Rate/MWh	Amount in ₹
00:00 - 00:15	6.00	3,555.03	-5,332.55	12:00 - 12:15	9.00	3,449.28	-7,760.88
00:15 - 00:30	6.00	3,510.67	-5,266.01	12:15 - 12:30	9.00	3,350.37	-7,538.33
00:30 - 00:45	6.00	3,300.33	-4,950.50	12:30 - 12:45	9.00	2,999.32	-6,748.47
00:45 - 01:00	6.00	3,499.28	-5,248.92	12:45 - 13:00	9.00	3,100.26	-6,975.59
01:00 - 01:15	6.00	3,500.66	-5,250.99	13:00 - 13:15	6.00	3,250.30	-4,875.45
01:15 - 01:30	6.00	3,499.34	-5,249.01	13:15 - 13:30	6.00	3,289.20	-4,933.80
01:30 - 01:45	6.00	3,400.41	-5,100.62	13:30 - 13:45	6.00	3,000.61	-4,500.92
01:45 - 02:00	6.00	3,353.83	-5,030,75	13:45 - 14:00	6.00	3,258.91	-4,888.37
02:00 - 02:15	6.00	3,444.25	-5,166.38	14:00 - 14:15	6.00	3,250.41	-4,875.62
02:15 - 02:30	6.00	3,250.32	-4,875.48	14:15 - 14:30	6.00	3,449.64	-5,174.46
02:30 - 02:45	6.00	3,010.03	-4,515.05	14:30 - 14:45	6.00	3,500.72	-5,251.08
02:45 - 03:00	6.00	2,999.20	-4,498.80	14:45 - 15:00	6.00	3,690.23	-5,535,35
03:00 - 03:15	3.00	3,000.06	-2,250.05	15:00 - 15:15	6.00	3,689.61	-5,534.42
03:15 - 03:30	3.00	2,850.95	-2,138.21	15:15 - 15:30	6.00	3,700.75	-5,551.13
03:30 - 03:45	3.00	2,850.87	-2,138.15	15:30 - 15:45	6.00	3,617.71	-5,426.57
03:45 - 04:00	3.00	2,500.75	-1,875.56	15:45 - 16:00	6.00	3,617.14	-5,425.71
04:00 - 04:15	3,00	2,996.05	-2,247.04	16:00 - 16:15	6.00	3,650.14	-5,475.21
04:15 - 04:30	3.00	2,550.74	-1,913.06	16:15 - 16:30	6.00	3,300.23	-4,950.35
04:30 - 04:45	3.00	2,500.33	-1,875.25	16:30 - 16:45	6.00	3,200.33	-4,800.50
04:45 - 05:00	3.00	2,303,77	-1,727.83	16:45 - 17:00	6.00	2,839.14	-4,258.71
05:00 - 05:15	3.00	2,500.15	-1,875.11	17:00 - 17:15	6.00	2,839.82	-4,259.73
05:15 - 05:30	3.00	2,500.54	-1,875.41	17:15 - 17:30	6.00	2,500.47	-3,750.71
05:30 - 05:45	3.00	2,702.57	-2,026.93	17:30 - 17:45	6.00	2,679,31	-4,018.97
05:45 - 06:00	3.00	2,579.84	-1,934.88	17:45 - 18:00	6.00	2,679.60	-4,019.40
06:00 - 06:15	6.00	3,250.37	-4,875.56	18:00 - 18:15	6.00	1,650.05	-2,475.08
06:15 - 06:30	6.00	3,200.94	-4,801.41	18:15 - 18:30	6.00	2,043.69	-3,065.54
06:30 - 06:45	6.00	3,233.07	-4,849.61	18:30 - 18:45	6.00	3,234.31	-4,851.47
06:45 - 07:00	6.00	3,106.78	-4,660.17	18:45 - 19:00	6.00	3,833.39	-5,750.09
07:00 - 07:15	6.00	2,984.50	-4,476.75	19:00 - 19:15	6.00	3,988.88	-5,983.32
07:15 - 07:30	6.00	2,850.32	-4,275.48	19:15 - 19:30	6.00	4,305.98	-6,458.97
07:30 - 07:45	6.00	2,707.33	-4,061.00	19:30 - 19:45	6.00	5,714.75	-8,572.13
07:45 - 08:00	6.00	2,500.55	-3,750.83	19:45 - 20:00	6.00	6,000.23	-9,000.35
08:00 - 08:15	6.00	2,249.86	-3,374.79	20:00 - 20:15	6.00	5,960.25	-8,940.38
08:15 - 08:30	6.00	2,398.29	-3,597.44	20:15 - 20:30	6.00	6,000.78	-9,001,17
08:30 - 08:45	6.00	2,590.70	-3,886.05	20:30 - 20:45	6.00	6,010.22	-9,015.33
08:45 - 09:00	6.00	2,721.20	-4,081.80	20:45 - 21:00	6.00	6,010.27	-9,015.41
09:00 - 09:15	6.00	2,400.18	-3,600.27	21:00 - 21:15	6.00	5,999.06	-8,998.59
09:15 - 09:30	6.00	2,707.77	-4,061.66	21:15 - 21:30	6.00	6,010.84	-9,016.26
09:30 - 09:45	6.00	2,577.53	-3,866.30	21:30 - 21:45	6.00	6,500.02	-9,750.03
09:45 - 10:00	6.00	2,693.19	-4,039.79	21:45 - 22:00	6.00	6,500.81	-9,751.22
10:00 - 10:15	9.00	2,850.29	-6,413.15	ZOSINOPERE- DOCOMPER.	6.00	7,510.41	-11,265.62
10:15 - 10:30	9.00	2,978.34	-6,701.27	22:15 - 22:30	6.00	7,744.55	-11,616.83
10:30 - 10:45	9.00	3,150.16	-7,087.86		6.00	8,092.98	-12,139.47
10:45 - 11:00	9.00	3,204.18	-7,209.41	22:45 - 23:00	6.00	8,372.84	-12,559.26
11:00 - 11:15	9.00	3,150.61	-7,088.87	23:00 - 23:15	6.00	8,061.30	-12,091.95
11:15 - 11:30	9.00	3,200.63	-7,201.42	23:15 - 23:30	6.00	7,700.26	-11,550.39
11:30 - 11:45	9.00	3,400.63	-7,651.42	23:30 - 23:45	6.00	7,700.26	-11,266.14
11:45 - 12:00	9.00	3,444.35	-7,749.79	23:45 - 24:00	6.00	5,908.05	-8,862.08
11170 12100	0.00		e (Buy + Sell) MWh	23.40 - 24.00	144.0000	0,000.00	-545,251.23

Authorised Signatory

Name Design : Akhilesh Awasthy

Designation





DAILY OBLIGATION SUMMARY REPORT

Trading Date

22-Jun-19

E1WB0IPC0000

Delivery Date

: 23-Jun-19

Entity ID Portfolio Code

E1WB0IPC0002

Entity Name Portfolio Name : IPCL Power Trading Private Limited : India_Power_Corporation_Ltd_(Form

erly_DPSC_Ltd)

	Funds Payin(-) / Payout(+)	-306,220,96
•	Charges	
	> NLDC Application Fees	-7.70
	> CTU Transmission Charges	-29,492.10
	> NLDC Scheduling & Operating Charges - Buy	-99.00
	> NLDC Scheduling & Operating Charges - Sell	0.00
	> STU Transmission Charges	-7,920.00
	> Distribution Charges	0.00
	> Any other Charges	0.00
	> SLDC Scheduling and Operating Charges	-1,000.00
	> ALDC Scheduling and Operating Charges	0.00
•	Fees	-1,980.00
	> IGST	-356.40
	> SGST	0.00
	> CGST	0.00
	> UTGST	0.00
	Total	-347,076.16

- NLDC Application Fee = ₹ 5,000.00 / (No of Successful Portfolios 649).
- Injection CTU Transmission Charges = ₹ 174.10/ MWh.
- Drawal CTU Transmission Charges = ₹ 297.90/ MWh.
- NLDC Scheduling & Operating Charges Buy = ₹ 1.00 x (Total Traded Buy Qty in MWh) NLDC Scheduling & Operating Charges Sell = ₹ 1.00 x (Total Traded Sell Qty in MWh)
- State Transmission/Distribution Charges and Scheduling and Operating Charges are as per the Rate specified in Standing Clearance.
- Trade details displayed on the next page Annexure A.






DAILY OBLIGATION SUMMARY REPORT

Daily Trade Report

Period	Qty in MW	Rate/MWh	Amount in ₹	Period	Qty in MW	Rate/MWh	Amount in ₹
00:00 - 00:15	3,00	4,315.73	-3,236.80	12:00 - 12:15	6.00	2,741.00	-4,111.50
00:15 - 00:30	3.00	4,010.86	-3,008.15	12:15 - 12:30	6.00	2,850.97	-4,276.46
00:30 - 00:45	3.00	3,982.80	-2,987.10	12:30 - 12:45	6.00	2,750.25	-4,125.38
00:45 - 01:00	3.00	3,833.23	-2,874.92	12:45 - 13:00	6.00	2,740.60	-4,110.90
01:00 - 01:15	3.00	3,831.80	-2,873.85	13:00 - 13:15	3.00	2,827.72	-2,120.79
01:15 - 01:30	3.00	3,450.69	-2,588.02	13:15 - 13:30	3.00	2,750.46	-2,062.85
01:30 - 01:45	3.00	3,299.34	-2,474.51	13:30 - 13:45	3.00	2,978.91	-2,234.18
01:45 - 02:00	3.00	3,200.30	-2,400.23	13:45 - 14:00	3.00	3,025,38	-2,269.04
02:00 - 02:15	3,00	3,259.54	-2,444.66	14:00 - 14:15	3.00	3,120.89	-2,340.67
02:15 - 02:30	3.00	3,200.62	-2,400.47	14:15 - 14:30	3.00	3,207.91	-2,405.93
02:30 - 02:45	3.00	2,999.77	-2,249.83	14:30 - 14:45	3.00	3,221.87	-2,416.40
02:45 - 03:00	3.00	2,978.10	-2,233.58	14:45 - 15:00	3.00	3,200.79	-2,400.59
03:00 - 03:15	3.00	2,999.47	-2,249.60	15:00 - 15:15	3,00	3,250,48	-2,437.86
03:15 - 03:30	3.00	2,808.82	-2,106.62	15:15 - 15:30	3.00	3,250.83	-2,438.12
03:30 - 03:45	3.00	2,826.64	-2,119.98	15:30 - 15:45	3.00	3,259.08	-2,444.31
03:45 - 04:00	3.00	2,402.75	-1,802.06	15:45 - 16:00	3.00	3,081.71	-2,311.28
04:00 - 04:15	3,00	2,600.29	-1,950.22	16:00 - 16:15	3.00	3,250,17	-2,437.63
04:15 - 04:30	3.00	2,600.70	-1,950.53	16:15 - 16:30	3,00	3,081.16	-2,310.87
04:30 - 04:45	3.00	2,915.36	-2,186.52	16:30 - 16:45	3.00	3,029.42	-2,272.07
04:45 - 05:00	3.00	2,500.41	-1,875.31	16:45 - 17:00	3.00	2,839.67	-2,129.75
05:00 - 05:15	3.00	2,776.24	-2,082.18	17:00 - 17:15	6.00	3,010.17	-4,515.26
05:15 - 05:30	3.00	2,577.66	-1,933.25	17:15 - 17:30	6.00	3,014.87	-4,522.31
05:30 - 05:45	3.00	2,500.62	-1,875.47	17:30 - 17:45	6.00	2,850.49	-4,275.74
05:45 - 06:00	3.00	2,701.50	-2,026,13	17:45 - 18:00	6.00	2,978.59	-4,467.89
06:00 - 06:15	3.00	3,188.78	-2,391.59	18:00 - 18:15	6.00	2,000.68	-3,001.02
06:15 - 06:30	3.00	3,200.41	-2,400.31	18:15 - 18:30	6.00	2,399.59	-3,599.39
06:30 - 06:45	3.00	3,029.47	-2,272.10	18:30 - 18:45	6.00	2,839.28	-4,258.92
06:45 - 07:00	3.00	3,250.64	-2,437.98	18:45 - 19:00	6.00	3,081.05	-4,621.58
07:00 - 07:15	3.00	2,978.45	-2,233.84	19:00 - 19:15	6.00	3,150.82	-4,726.23
07:15 - 07:30	3.00	2,839.51	-2,129.63	19:15 - 19:30	6.00	3,469.40	-5,204.10
07:30 - 07:45	3.00	2,679.74	-2,009.81	19:30 - 19:45	6.00	3,811.75	-5,717.63
07:45 - 08:00	3.00	2,398.27	-1,798.70	19:45 - 20:00	6.00	3,960.31	-5,940.47
08:00 - 08:15	3.00	1,722.98	-1,292,24	20:00 - 20:15	6.00	3,985.58	-5,978.37
08:15 - 08:30	3.00	1,601.53	-1,201.15	20:15 - 20:30	6.00	3,989.35	-5,984.03
08:30 - 08:45	3.00	1,296.76	-972.57	20:30 - 20:45	6.00	4,086.39	-6,129.59
08:45 - 09:00	3.00	1,296.66	-972.50	20:45 - 21:00	6.00	3,990.93	-5,986.40
09:00 - 09:15	6.00	1,799.29	-2,698.94	21:00 - 21:15	6.00	4,200.78	-6,301.17
09:15 - 09:30	6.00	2,000.13	-3,000.20	21:15 - 21:30	6.00	4,312.34	-6,468.51
09:30 - 09:45	6.00	2,050.50	-3,075.75	21:30 - 21:45	6.00	4,250.05	-6,375.08
09:45 - 10:00	6.00	2,249.21	-3,373.82	21:45 - 22:00	6.00	4,315.86	-6,473.79
10:00 - 10:15	6.00	2,400.53	-3,600.80	22:00 - 22:15	3.00	3,949.90	-2,962.43
10:15 - 10:30	6,00	2,500.59	-3,750.89	22:15 - 22:30	3.00	4,315.20	-3,236.40
10:30 - 10:45	6.00	2,602.30	-3,903.45	22:30 - 22:45	3.00	4,315.47	-3,236.60
10:45 - 11:00	6.00	2,700.10	-4,050.15	22:45 - 23:00	3.00	4,510.68	-3,383.01
11:00 - 11:15	6.00	2,740.66	-4,110.99	23:00 - 23:15	3.00	4,510.15	-3,382.61
11:15 - 11:30	6.00	2,805.04	-4,207.56	23:15 - 23:30	3.00	4,315.73	-3,236.80
11:30 - 11:45	6.00	2,850.50	-4,275.75	23:30 - 23:45	3.00	4,315.28	-3,236.46
11:45 - 12:00	6.00	2,839.42	-4,259.13	23:45 - 24:00	3.00	3,990.57	-2,992.93
		Total Trade	e (Buy + Sell) MWh		99.0000		-306,220.96





Name : Akhilesh Awasthy



DAILY OBLIGATION SUMMARY REPORT

Trading Date

: 23-Jun-19

Delivery Date

: 24-Jun-19

Entity ID Portfolio Code : E1WB0IPC0000 : E1WB0IPC0002

Entity Name Portfolio Name : IPCL Power Trading Private Limited : India_Power_Corporation_Ltd_(Form erly_DPSC_Ltd)

•	Funds Payin(-) / Payout(+)	-599,164.54
•	Charges	
	> NLDC Application Fees	-8.45
	> CTU Transmission Charges	-45,578.70
	> NLDC Scheduling & Operating Charges - Buy	-153,00
	> NLDC Scheduling & Operating Charges - Sell	0.00
	> STU Transmission Charges	-12,240.00
	> Distribution Charges	0.00
	> Any other Charges	0.00
	> SLDC Scheduling and Operating Charges	-1,000.00
	> ALDC Scheduling and Operating Charges	0.00
•	Fees	-3,060.00
	> IGST	-550,80
	> SGST	0.00
	> CGST	0.00
	> UTGST	0.00
	Total	-661,755.49

- NLDC Application Fee = ₹ 5,000.00 / (No of Successful Portfolios 592).
- Injection CTU Transmission Charges = ₹ 174.10/ MWh.
- Drawal CTU Transmission Charges = ₹ 297.90/ MWh.
- NLDC Scheduling & Operating Charges Buy = ₹ 1.00 x (Total Traded Buy Qty in MWh) NLDC Scheduling & Operating Charges - Sell = ₹ 1.00 x (Total Traded Sell Qty in MWh)
- State Transmission/Distribution Charges and Scheduling and Operating Charges are as per the Rate specified in Standing Clearance.
- Trade details displayed on the next page Annexure A.





DAILY OBLIGATION SUMMARY REPORT

Daily Trade Report

Period	Qty in MW	Rate/MWh	Amount in ₹	Period	Qty in MW	Rate/MWh	Amount in ₹
00:00 - 00:15	6,00	5,500.11	-8,250.17	12:00 - 12:15	8.00	3,499.31	-6,998.62
00:15 - 00:30	6,00	5,200.08	-7,800.12	12:15 - 12:30	8.00	3,499.19	-6,998.38
00:30 - 00:45	6,00	3,989.29	-5,983.94	12:30 - 12:45	8.00	3,350.19	-6,700.38
00:45 - 01:00	6.00	3,928.56	-5,892.84	12:45 - 13:00	8.00	3,339.00	-6,678.0
01:00 - 01:15	6.00	3,928.17	-5,892.26	13:00 - 13:15	6.00	3,357.64	-5,036.40
01:15 - 01:30	6.00	3,704.75	-5,557.13	13:15 - 13:30	6,00	3,357.95	-5,036.93
01:30 - 01:45	6.00	3,704.28	-5,556.42	13:30 - 13:45	6.00	3,350.18	-5,025.27
01:45 - 02:00	6.00	3,601.30	-5,401.95	13:45 - 14:00	6.00	3,449.84	-5,174.7
02:00 - 02:15	6.00	3,449.88	-5,174.82	14:00 - 14:15	6.00	3,400.89	-5,101.3-
02:15 - 02:30	6.00	3,269.52	-4,904.28	14:15 - 14:30	6.00	3,514.97	-5,272.4
02:30 - 02:45	6.00	3,086.62	-4,629.93	14:30 - 14:45	6.00	3,713.68	-5,570.5
02:45 - 03:00	6,00	2,978.16	-4,467.24	14:45 - 15:00	6.00	3,781.03	-5,671.5
03:00 - 03:15	3,00	2,735.98	-2,051.99	15:00 - 15:15	6.00	3,923.90	-5,885.8
03:15 - 03:30	3.00	2,702.48	-2,026.86	15:15 - 15:30	6.00	3,866.75	-5,800.1
03:30 - 03:45	3.00	2,300.26	-1,725.20	15:30 - 15:45	6.00	3,935.39	-5,903.0
03:45 - 04:00	3.00	2,300.10	-1,725.08	15:45 - 16:00	6.00	3,942.07	-5,913.1
04:00 - 04:15	3.00	2,320.94	-1,740.71	16:00 - 16:15	6.00	3,797.28	-5,695.9
04:15 - 04:30	3.00	2,250.33	-1,687.75	16:15 - 16:30	6.00	3,740.54	-5,610.8
04:30 - 04:45	3.00	2,000.96	-1,500.72	16:30 - 16:45	6.00	3,592.98	-5,389.4
04:45 - 05:00	3,00	1,730.54	-1,297.91	16:45 - 17:00	6.00	3,511.48	-5,267.2
05:00 - 05:15	3.00	2,400.69	-1,800,52	17:00 - 17:15	8.00	3,399.65	-6,799.3
05:15 - 05:30	3.00	2,702.55	-2,026.91	17:15 - 17:30	8.00	3,150.23	-6,300.4
05:30 - 05:45	3.00	2,735.04	-2,051,28	17:30 - 17:45	8.00	2,999.46	-5,998.9
05:45 - 06:00	3.00	2,489.18	-1,866.89	17:45 - 18:00	8.00	2,970.54	-5,941.0
06:00 - 06:15	6.00	3,150.07	-4,725.11	18:00 - 18:15	8.00	2,304.02	-4,608.0
06:15 - 06:30	6.00	3,120.64	-4,680.96	18:15 - 18:30	8.00	2,400.83	-4,801.6
06:30 - 06:45	6.00	3,360.76	-5,041.14	18:30 - 18:45	8.00	3,300.23	-6,600.4
06:45 - 07:00	6.00	3,250.96	-4,876.44	18:45 - 19:00	8.00	3,949.71	-7,899.4
07:00 - 07:15	6.00	3,029.67	-4,544.51	19:00 - 19:15	8.00	3,953.40	-7,906.8
07:15 - 07:30	6.00	3,029.11	-4,543.67	19:15 - 19:30	8.00	4,200.13	-8,400.20
07:30 - 07:45	6.00	2,999.41	-4,499.12	19:30 - 19:45	8.00	4,500.16	-9,000.3
07:45 - 08:00	6.00	2,925.06	-4,387.59	19:45 - 20:00	8.00	5,151.00	-10,302.00
08:00 - 08:15	6.00	2,839.03	-4,258.55	20:00 - 20:15	8.00	4,700.26	-9,400.5
08:15 - 08:30	6.00	2,735.86	-4,103.79	20:15 - 20:30	8.00	5,110.45	-10,220.90
08:30 - 08:45	6.00	2,839.50	-4,259.25	20:30 - 20:45	8.00	5,110.93	-10,221.86
08:45 - 09:00	6.00	2,839.78	-4,259.67	20:45 - 21:00	8.00	5,100.26	-10,200.52
09:00 - 09:15	8.00	3,000.71	-6,001.42	21:00 - 21:15	8.00	4,756.96	-9,513.92
09:15 - 09:30	8.00	3,026.17	-6,052.34	21:15 - 21:30	8.00	5,150.37	-10,300.74
09:30 - 09:45	8.00	3,309.64	-6,619.28	21:30 - 21:45	8.00	5,999.85	-11,999.70
09:45 - 10:00	8.00	3,389.53	-6,779.06	21:45 - 22:00	8.00	7,000.42	-14,000.84
10:00 - 10:15	8.00	3,250.05	-6,500.10		6.00	7,000.26	-10,500.39
10:15 - 10:30	8.00	3,244.76	-6,489.52	22:15 - 22:30	6.00	8,000.18	-12,000.27
10:30 - 10:45	8.00	3,200.94	-6,401.88	22:30 - 22:45	6.00	8,849.28	-13,273.9
10:45 - 11:00	8.00	3,080.92	-6,161.84	22:45 - 23:00	6.00	8,586.60	-12,879.90
11:00 - 11:15	8.00	3,120.20	-6,240.40	23:00 - 23:15	6.00	8,000.00	-12,000.00
11:15 - 11:30	8.00	3,150.22	-6,300.44	23:15 - 23:30	6.00	7,000.67	-10,501.01
11:30 - 11:45	8.00	3,250.61	-6,501.22	23:30 - 23:45	6.00	7,000.72	-10,501.08
11:45 - 12:00	8.00	3,309.76	-6,619.52	23:45 - 24:00	6.00	7,000.72	-10,500.36
11.45 - 12.00	0.00	0,300.70	-0,010.32	20.70 - 24.00	153.0000	7,000.24	-10,000.00

Authorised Signatory

OWER CONTENTS ON THE CONTENTS

Name : Akhilesh Awasthy

Designation : Director Market Operations



DAILY OBLIGATION SUMMARY REPORT

Trading Date Entity ID Portfolio Code

24-Jun-19

E1WB0IPC0000 : E1WB0IPC0002 Delivery Date

: 25-Jun-19

Entity Name Portfolio Name : IPCL Power Trading Private Limited : India_Power_Corporation_Ltd_(Form erly_DPSC_Ltd)

	Funds Payin(-) / Payout(+)	-573,770.94
•	Charges	
	> NLDC Application Fees	-8.42
	> CTU Transmission Charges	-42,599.70
	> NLDC Scheduling & Operating Charges - Buy	-143.00
	> NLDC Scheduling & Operating Charges - Sell	0.00
	> STU Transmission Charges	-11,440.00
	> Distribution Charges	0.00
	> Any other Charges	0.00
	> SLDC Scheduling and Operating Charges	-1,000.00
	> ALDC Scheduling and Operating Charges	0.00
	Fees	-2,860.00
	> IGST	-514,80
	> SGST	0.00
	> CGST	0.00
	> UTGST	0.00
	Total	-632,336.86

- NLDC Application Fee = ₹ 5,000.00 / (No of Successful Portfolios 594).
- Injection CTU Transmission Charges = ₹ 174.10/ MWh.
- Drawal CTU Transmission Charges = ₹ 297.90/ MWh.
- NLDC Scheduling & Operating Charges Buy = ₹ 1.00 x (Total Traded Buy Qty in MWh) NLDC Scheduling & Operating Charges - Sell = ₹ 1.00 x (Total Traded Sell Qty in MWh)
- State Transmission/Distribution Charges and Scheduling and Operating Charges are as per the Rate specified in Standing Clearance.
- Trade details displayed on the next page Annexure A.





DAILY OBLIGATION SUMMARY REPORT

Daily Trade Report

Period	Qty in MW	Rate/MWh	Amount in ₹	Period	Qty in MW	Rate/MWh	Amount in ₹	
00:00 - 00:15	6,00	6,840.64	-10,260.96	12:00 - 12:15	8.00	2,850.61	-5,701.22	
00:15 - 00:30	6.00	6,011.61	-9,017.42	12:15 - 12:30	8.00	2,978.07	-5,956.14	
00:30 - 00:45	6.00	5,340.12	-8,010.18	12:30 - 12:45	8.00	2,750.38	-5,500.76	
00:45 - 01:00	6.00	5,269.45	-7,904.18	12:45 - 13:00	8.00	3,000.07	-6,000.14	
01:00 - 01:15	6,00	4,299.05	-6,448.58	13:00 - 13:15	6.00	2,999.26	-4,498.89	
01:15 - 01:30	6.00	3,996.20	-5,994.30	13:15 - 13:30	6,00	3,109.01	-4,663.52	
01:30 - 01:45	6.00	3,990.24	-5,985.36	13:30 - 13:45	6.00	3,109.11	-4,663.67	
01:45 - 02:00	6.00	3,829.48	-5,744.22	13:45 - 14:00	6.00	3,109.44	-4,664.16	
02:00 - 02:15	02:15 6:00 3,511.01		-5,266.52	14:00 - 14:15	6,00	3,109.72	-4,664.58	
02:15 - 02:30	6.00	3,460.21	-5,190.32	14:15 - 14:30	6.00	3,269.47	-4,904.21	
02:30 - 02:45	6.00	3,437.13	-5,155.70	14:30 - 14:45	6.00	3,449.60	-5,174.40	
02:45 - 03:00	6.00	3,010.85	-4,516.28	14:45 - 15:00	6.00	3,500.71	-5,251.07	
03:00 - 03:15	3,00	3,437.12	-2,577.84	15:00 - 15:15	6.00	3,592.47	-5,388.71	
03:15 - 03:30	3.00	3,269.20	-2,451.90	15:15 - 15:30	6.00	3,592.94	-5,389.41	
03:30 - 03:45	3.00	3,399.73	-2,549.80	15:30 - 15:45	6.00	3,600.15	-5,400.23	
03:45 - 04:00	3.00	3,269.73	-2,452.30	15:45 - 16:00	6.00	3,592.04	-5,388.06	
04:00 - 04:15	3.00	3,269.67	-2,452.25	16:00 - 16:15	6.00	3,511.40	-5,267.10	
04:15 - 04:30	3.00	3,269.87	-2,452.40	16:15 - 16:30	6.00	3,439.09	-5,158.64	
04:30 - 04:45	3.00	3,300.03	-2,475.02	16:30 - 16:45	6.00	3,439.40	-5,159.10	
04:45 - 05:00	3.00	3,090.60	-2,317.95	16:45 - 17:00	6.00	3,399.35	-5,099.03	
05:00 - 05:15	3.00	3,511.48	-2,633.61	17:00 - 17:15	6.00	3,269.53	-4,904.30	
05:15 - 05:30	3.00	3,700.16	-2,775.12	17:15 - 17:30	6.00			
05:30 - 05:45	3.00	3,800.00	-2,850.00	17:30 - 17:45	6.00	-4,803.74 -4,544.60		
05:45 - 06:00	3.00	3,709.49	-2,782.12	17:45 - 18:00	6.00	3,029.73 3,029.88	-4,544.82	
06:00 - 06:15	6.00	3,988.33	-5,982,50	18:00 - 18:15	00 - 18:15 6.00	2,200.02	-3,300.03	
06:15 - 06:30	6.00	4,000.71	-6,001.07	18:15 - 18:30		2,306.82	-3,460.23	
06:30 - 06:45	6.00	3,939.04	-5,908.56	18:30 - 18:45	6.00	3,109.90	-4,664.85	
06:45 - 07:00	6.00	3,729.79	-5,594.69	18:45 - 19:00	6.00	3,928.01	-5,892.02	
07:00 - 07:15	6.00	3,511.50	-5,267.25	18:45 - 19:00 6.00 19:00 - 19:15 6.00	4,080.27	-6,120.4		
07:15 - 07:30	6.00	3,511.69	-5,267.54	19:15 - 19:30	6.00	4,299.18	-6,448.77	
07:30 - 07:45	6.00	3,404.25	-5,106.38 19:30 - 19:45 6.00			4,330.96	-6,496.44	
07:45 - 08:00	6.00	3,202.19		19:45 - 20:00	6.00	5,110.79	-7,666.19	
08:00 - 08:15	6,00	2,839.76	-4,259.64	20:00 - 20:15	6.00	5,150.76	-7,726.14	
08:15 - 08:30	6.00	2,839.22	-4,258.83	20:15 - 20:30	6.00	6,010.02	-9,015.03	
08:30 - 08:45	6.00	2,693.76	-4,040.64	20:30 - 20:45	6.00	6,010.96	-9,016.44	
08:45 - 09:00	6.00	2,398.62	-3,597.93	20:45 - 21:00	6.00	6,500.21	-9,750.32	
09:00 - 09:15	8.00	2,735.25	-5,470.50	21:00 - 21:15	6,00	6,300.46	-9,450.69	
09:15 - 09:30	8.00	2,410.13	-4,820.26	21:15 - 21:30	6.00	6,500.72	-9,751.08	
09:30 - 09:45	8.00	2,696.17	-5,392.34	21:30 - 21:45	6.00	7,000.92	-10,501.38	
09:45 - 10:00	8.00	2,694.02	-5,388.04	21:45 - 22:00	6.00	7,800.14	-11,700.21	
10:00 - 10:15	8.00	2,998.50		22:00 - 22:15	6.00	8,000.65	-12,000.98	
10:00 - 10:19	8.00	2,800.99	-5,601.98	22:15 - 22:30	6.00	8,000.64	-12,000.96	
10:30 - 10:45	8.00	3,000.19	-6,000.38	22:30 - 22:45	6.00	8,850.62	-13,275.93	
10:45 - 11:00	8.00	2,699.07	-5,398.14	22:45 - 23:00	6.00	8,600.52		
11:00 - 11:15	8.00	2,695.93	-5,391.86	23:00 - 23:15	6.00		-12,900.7 -12,150.5	
A STATE OF THE PARTY OF THE PAR	8.00	2,697,99	-5,395.98	23:15 - 23:30	6.00	8,100.35 8,000.13	-12,000.20	
11:15 - 11:30	8.00	2,695.22	-5,390.44	23:30 - 23:45	6.00	8,000.11	-12,000.17	
11:30 - 11:45	8.00	2,695.76	-5,390.44 -5,391.52	23:45 - 24:00	6.00	5,199.82	-7,799.73	
11:45 - 12:00	0.00	2,000.70	-5,381.52	23.40 - 24.00	0.00	0,100.02	-1,100.13	



Name

: Akhilesh Awasthy

Designation





DAILY OBLIGATION SUMMARY REPORT

Trading Date

: 25-Jun-19

E1WB0IPC0000

Delivery Date

: 26-Jun-19

Entity ID Portfolio Code

: E1WB0IPC0000 : E1WB0IPC0002 Entity Name Portfolio Name : IPCL Power Trading Private Limited : India_Power_Corporation_Ltd_(Form

erly_DPSC_Ltd)

-640,163.27	Funds Payin(-) / Payout(+)
	Charges
-8.49	> NLDC Application Fees
-46,472.40	> CTU Transmission Charges
-156,00	> NLDC Scheduling & Operating Charges - Buy
0,00	> NLDC Scheduling & Operating Charges - Sell
-12,480.00	> STU Transmission Charges
0.00	> Distribution Charges
0.00	> Any other Charges
-1,000.00	> SLDC Scheduling and Operating Charges
0.00	> ALDC Scheduling and Operating Charges
-3,120.00	Fees
-561.60	> IGST
0.00	> SGST
0.00	> CGST
0.00	> UTGST
-703,961.76	Total

- NLDC Application Fee = ₹ 5,000.00 / (No of Successful Portfolios 589).
- Injection CTU Transmission Charges = ₹ 174.10/ MWh.
- Drawal CTU Transmission Charges = ₹ 297.90/ MWh.
- NLDC Scheduling & Operating Charges Buy = ₹ 1.00 x (Total Traded Buy Qty in MWh) NLDC Scheduling & Operating Charges Sell = ₹ 1.00 x (Total Traded Sell Qty in MWh)
- State Transmission/Distribution Charges and Scheduling and Operating Charges are as per the Rate specified in Standing Clearance.
- Trade details displayed on the next page Annexure A.





DAILY OBLIGATION SUMMARY REPORT

Daily Trade Report

Period	Qty in MW	Rate/MWh	Amount in ₹	Period	Qty in MW	Rate/MWh	Amount in ₹	
00:00 - 00:15	6,00	7,900.04	-11,850.06	12:00 - 12:15	9.00	3,000.56	-6,751.26	
00:15 - 00:30	6.00	7,100.06	-10,650.09	12:15 - 12:30	9.00	2,999.91	-6,749.80	
00:30 - 00:45	6.00	5,650.82	-8,476.23	12:30 - 12:45	9.00	3,014.15	-6,781.84	
00:45 - 01:00	6.00	5,650.10	-8,475.15	12:45 - 13:00	9.00	3,100.36	-6,975.81	
01:00 - 01:15	6.00	4,286.31	-6,429.47	13:00 - 13:15	6.00 2,735.62		-4,103.43	
01:15 - 01:30	6.00	4,078.79	-6,118.19	13:15 - 13:30	6.00	2,900.28	-4,350.42	
01:30 - 01:45	6.00	4,010.84	-6,016.26	13:30 - 13:45	6.00	3,100.65	-4,650.98	
01:45 - 02:00	6.00	4,010.46	-6,015.69	13:45 - 14:00	6,00	3,109.23	-4,663.85	
02:00 - 02:15	6,00	3,800.75	-5,701.13	14:00 - 14:15	6.00	3,109.39	-4,664.09	
02:15 - 02:30	6.00	3,650.38	-5,475.57	14:15 - 14:30	6.00	3,204.66	-4,806.99	
02:30 - 02:45	6.00	3,491.71	-5,237.57	14:30 - 14:45	6.00	3,399.83	-5,099.75	
02:45 - 03:00	6.00	The state of the s		14:45 - 15:00	6.00	3,500.47	-5,250.71	
03:00 - 03:15	6.00	3,330.94	-4,996.41	15:00 - 15:15	6.00	3,650.17	-5,475.26	
03:15 - 03:30	6.00	3,399.32	-5,098.98	15:15 - 15:30	6.00	3,695.17	-5,542.76	
03:30 - 03:45	6.00	3,417.82	-5,126.73	15:30 - 15:45	6.00	3,600.55	-5,400.83	
03:45 - 04:00	6.00	3,491.19	-5,236.79	15:45 - 16:00	6.00	3,695.44	-5,543.16	
04:00 - 04:15	6.00	3,417.25	-5,125.88	16:00 - 16:15	6.00	3,698.58	-5,547.87	
04:15 - 04:30	6.00	3,491.11	-5,236.67	16:15 - 16:30	6.00	3,500.30	-5,250.45	
04:30 - 04:45	6.00	3,510.08	-5,265.12	16:30 - 16:45	6.00	3,695.22	-5,542.83	
04:45 - 05:00	6.00	3,491.13	-5,236.70	16:45 - 17:00	6.00	3,300.96	-4,951.44	
05:00 - 05:15	6.00	3,300,18	-4,950.27	17:00 - 17:15	6.00	3,250.39	-4,875.59	
05:15 - 05:30	6.00	3,491.57	-5,237.36	17:15 - 17:30	6.00	3,109.16	-4,663.74	
05:30 - 05:45	6.00	3,500.71	-5,251.07	17:30 - 17:45	6.00	2,839.62	-4,259.43	
05:45 - 06:00	6.00	3,829.88	-5,744.82	17:45 - 18:00	6.00	2,999.27	-4,498.91	
06:00 - 06:15	6.00	3,928.31	-5,892.47	18:00 - 18:15	6,00	2,839.77	-4,259.66	
06:15 - 06:30	6.00	3,749.78	-5,624.67	18:15 - 18:30	6.00	3,000.62	-4,500.93	
06:30 - 06:45	6.00	3,720.08	-5,580.12	18:30 - 18:45	6.00	3,109.55	-4,664.33	
06:45 - 07:00	6.00	3,639.08			6.00	3,729.48	-5,594.22	
07:00 - 07:15	6.00	3,250.88	-4,876.32	19:00 - 19:15	6.00	4,949.50	-7,424.25	
07:15 - 07:30	6.00	3,250.13	-4,875.20	19:15 - 19:30	6.00	5,500.74	-8,251.11	
07:30 - 07:45	6.00	3,250.44	-4,875.66	19:30 - 19:45	6.00	6,000.08	-9,000.12	
07:45 - 08:00	6.00	2,978.33	-4,467.50	19:45 - 20:00	6.00	6,010.27	-9,015.41	
08:00 - 08:15	6.00	2,839.40	-4,259.10	20:00 - 20:15	6.00	5,851.88	-8,777.82	
08:15 - 08:30	6.00	2,839.29	-4,258,94	20:15 - 20:30	6.00	6,010.15	-9,015,23	
08:30 - 08:45	6.00	2,735.99	-4,103.99	20:30 - 20:45	6.00	6,010.09	-9,015.14	
08:45 - 09:00	6.00	2,702.49	-4,053.74	20:45 - 21:00	6.00	6,010.00	-9,015.00	
09:00 - 09:15	9.00	2,249.92	-5,062.32	21:00 - 21:15	6.00	6,010.17	-9,015,26	
09:15 - 09:30	9.00	2,308.20	-5,193.45	21:15 - 21:30	6.00	6,010.66	-9,015.99	
09:30 - 09:45	9.00	2,850.62	-6,413.90	21:30 - 21:45	6.00	6,010.97	-9,016.46	
09:45 - 10:00			-6,313.05	21:45 - 22:00	6.00	8,565.01	-12,847.52	
10:00 - 10:15			-6,303.60	TO PERSON AND ADDRESS OF THE PERSON ADDRESS OF THE PERSON AND ADDRESS OF THE PERSON AND ADDRESS OF THE PERSON ADDRES	6.00	8,757.94	-13,136.91	
10:15 - 10:30	9.00	2,439.46	-5,488.79	22:15 - 22:30	6.00	8,785.03	-13,177.55	
10:30 - 10:45	9.00	2,900.17	-6,525.38		6.00	9,000.85	-13,501.28	
10:45 - 11:00	9.00	3,052.28	-6,867.63	22:45 - 23:00	6.00	9,000.86	-13,501.29	
11:00 - 11:15	9.00	3,100.17	-6,975.38	23:00 - 23:15	6.00	8,900.48	-13,350.72	
	9.00	3,100.17	-6,995.57	23:15 - 23:30	6.00	8,774.95	-13,162.43	
11:15 - 11:30	9.00	3,109.14	-6,995.84	23:15 - 23:30	6.00	8,779.69	-13,169.54	
11:30 - 11:45	9.00	3,109.26	-6,995.54	CORPORATE THE CONTRACT CONTRACT	6.00	6,500.78	-9,751.17	
11:45 - 12:00	9.00	- Contractor Contractor		23:45 - 24:00		0,000.78	-640,163.27	
		Total Trad	le (Buy + Sell) MWh		156.0000		-640,163.27	



Authorised Signatory

Name : Akhilesh Awasthy



DAILY OBLIGATION SUMMARY REPORT

Trading Date

: 25-Jun-19

: 26-Jun-19

Entity ID Portfolio Code

E1WB0IPC0000 : E1WB0IPC0002 Entity Name Portfolio Name

: IPCL Power Trading Private Limited : India_Power_Corporation_Ltd_(Form erly_DPSC_Ltd)

	Funds Payin(-) / Payout(+)	-640,163.27
•	Charges	
	> NLDC Application Fees	-8.49
	> CTU Transmission Charges	-46,472.40
	> NLDC Scheduling & Operating Charges - Buy	-156.00
	> NLDC Scheduling & Operating Charges - Sell	0.00
	> STU Transmission Charges	-12,480.00
	> Distribution Charges	0.00
	> Any other Charges	0.00
	> SLDC Scheduling and Operating Charges	-1,000.00
	> ALDC Scheduling and Operating Charges	0.00
•	Fees	-3,120.00
	> IGST	-561.60
	> SGST	0.00
	> CGST	0.00
	> UTGST	0.00
	Total	-703,961.76

- NLDC Application Fee = ₹ 5,000.00 / (No of Successful Portfolios 589).
- Injection CTU Transmission Charges = ₹ 174.10/ MWh.
- Drawal CTU Transmission Charges = ₹ 297.90/ MWh.
- NLDC Scheduling & Operating Charges Buy = ₹ 1.00 x (Total Traded Buy Qty in MWh) NLDC Scheduling & Operating Charges - Sell = ₹ 1.00 x (Total Traded Sell Qty in MWh)
- State Transmission/Distribution Charges and Scheduling and Operating Charges are as per the Rate specified in Standing Clearance.
- Trade details displayed on the next page Annexure A.





DAILY OBLIGATION SUMMARY REPORT

Daily Trade Report

Period	Qty in MW	Rate/MWh	Amount in ₹	Period	Qty in MW	Rate/MWh	Amount in ₹	
00:00 - 00:15	6.00	7,900.04	-11,850.06	12:00 - 12:15	9.00	3,000.56	-6,751.26	
00:15 - 00:30	6.00	7,100.06	-10,650.09	12:15 - 12:30	9.00	2,999.91	-6,749.80	
00:30 - 00:45	6.00	5,650.82	-8,476.23	12:30 - 12:45	9.00	3,014.15	-6,781.84	
00:45 - 01:00	6.00	5,650.10	-8,475.15	12:45 - 13:00	9,00 3,100.36		-6,975.81	
01:00 - 01:15	6,00	4,286.31	-6,429.47	13:00 - 13:15	6.00 2,735.62		-4,103.43	
01:15 - 01:30	6,00	4,078.79	-6,118.19	13:15 - 13:30	6.00	2,900.28	-4,350.42	
01:30 - 01:45	6.00	4,010.84	-6,016.26	13:30 - 13:45	6.00	3,100.65	-4,650.98	
01:45 - 02:00	6.00	4,010.46	-6,015,69	13:45 - 14:00	6.00	3,109.23	-4,663.85	
02:00 - 02:15	6.00	3,800.75	-5,701.13	14:00 - 14:15	6.00	3,109.39	-4,664.09	
02:15 - 02:30	6.00	3,650.38	-5,475.57	14:15 - 14:30	6.00	3,204.66	-4,806.99	
02:30 - 02:45	6.00	3,491.71	-5,237.57	14:30 - 14:45	6.00	3,399.83	-5,099.75	
02:45 - 03:00	6.00	3,449.30	-5,173.95	14:45 - 15:00	6.00	3,500.47	-5,250.71	
03:00 - 03:15	6.00	3,330.94	-4,996.41	15:00 - 15:15	6.00	3,650.17	-5,475.26	
03:15 - 03:30	6.00	3,399.32	-5,098.98	15:15 - 15:30	6.00	3,695.17	-5,542.76	
03:30 - 03:45	6.00	3,417.82	-5,126.73	15:30 - 15:45	6.00	3,600.55	-5,400.83	
03:45 - 04:00	6.00	3,491.19	-5,236.79	15:45 - 16:00	6.00	3,695.44	-5,543,16	
04:00 - 04:15	6.00	3,417.25	-5,125.88	16:00 - 16:15	6.00	3,698.58	-5,547.87	
04:15 - 04:30	6.00	3,491.11	-5,236.67	16:15 - 16:30	6.00	3,500.30	-5,250.45	
04:30 - 04:45	6.00	3,510.08	-5,265.12	16:30 - 16:45	6.00	3,695.22	-5,542.83	
04:45 - 05:00	6.00	3,491.13	-5,236.70	16:45 - 17:00	6,00	3,300.96	-4,951.4	
05:00 - 05:15	6.00	3,300.18	-4,950,27	17:00 - 17:15	6.00	3,250.39	-4,875.5	
05:15 - 05:30	6.00	3,491.57	-5,237.36			6.00 3,109.16		
05:30 - 05:45	6.00	3,500.71	-5,251.07	17:30 - 17:45	6.00	2,839.62	-4,663.74 -4,259.43	
05:45 - 06:00	6.00	3,829.88	-5,744.82			2,999.27	-4,498.9	
06:00 - 06:15	6.00	3,928,31	-5,892.47	18:00 - 18:15	6.00	-4,259.66		
06:15 - 06:30	6.00	3,749.78	-5,624.67	18:15 - 18:30	6,00	2,839.77 3,000.62	-4,500.93	
06:30 - 06:45	6.00	3,720.08	-5,580.12	18:30 - 18:45	6.00	3,109.55	-4,664.33	
06:45 - 07:00	6.00	3,639.08	-5,458.62	18:45 - 19:00	6.00	3,729.48	-5,594.22	
07:00 - 07:15	6.00	3,250.88	-4,876.32	19:00 - 19:15	6.00	4,949.50	-7,424.25	
07:15 - 07:30	6.00	3,250.13	-4,875.20	19:15 - 19:30	6.00	5,500.74	-8,251.1	
07:30 - 07:45	6.00	3,250.44	-4,875.66	19:30 - 19:45	6.00	6,000.08	-9,000.12	
07:45 - 08:00	6.00	2,978.33	-4,467.50	19:45 - 20:00	6.00	6,010.27	-9,015.41	
08:00 - 08:15	6.00	2,839.40	-4,259.10	20:00 - 20:15	6.00	5,851.88	-8,777.82	
08:15 - 08:30	6.00	2,839.29	-4,258.94	20:15 - 20:30	6.00	6,010.15	-9,015.23	
08:30 - 08:45	6.00	2,735.99	-4,103.99	20:30 - 20:45	6.00	6,010.09	-9,015.14	
08:45 - 09:00	6.00	2,702.49	-4,053.74	20:45 - 21:00	6.00	6,010.00	-9,015.00	
09:00 - 09:15	9.00	2,249.92	-5,062.32	21:00 - 21:15	6.00	6,010.17	-9,015.26	
09:15 - 09:30	9.00	2,308.20	-5,193,45	21:15 - 21:30	6.00	6,010.66	-9,015.99	
09:30 - 09:45	9.00	2,850.62	-6,413.90	21:30 - 21:45	6.00	6,010.97	-9,016.46	
09:45 - 10:00	9.00	2,805.80	-6,313.05	21:45 - 22:00	6.00	8,565.01	-12,847.52	
10:00 - 10:15	9.00	2,801,60	-6,303.60	22:00 - 22:15	6.00	8,757.94	-13,136.9	
10:15 - 10:30	9.00	2,439.46	-5,488.79	22:15 - 22:30	6.00	8,785.03	-13,177.55	
10:30 - 10:45	9.00	2,900.17	-6,525.38	22:30 - 22:45	6.00	9,000.85	-13,501.28	
10:45 - 11:00	9.00	3,052.28	-6,867.63	22:45 - 23:00	6.00	9,000.86	-13,501.29	
11:00 - 11:15	9.00	3,100.17	-6,975.38	23:00 - 23:15	6.00	8,900.48	-13,350.72	
11:15 - 11:30	9.00	3,100.17	-6,995.57	23:15 - 23:30	6.00	8,774.95	-13,162.43	
11:30 - 11:45	9.00	3,109.14	-6,995.84	23:30 - 23:45	6.00	8,779.69	-13,169.54	
11:45 - 12:00	9.00	3,109.28	-6,995.54	23:45 - 24:00	6.00	6,500.78	-9,751.17	
11.40 - 12.00	9.00		e (Buy + Sell) MWh	20.40 - 24.00	156.0000	0,000.70	-640,163.27	

Authorised Signatory

Designation

: Akhilesh Awasthy

^{**} This is a computer generated report.



DAILY OBLIGATION SUMMARY REPORT

Trading Date

: 27-Jun-19

Delivery Date

: 28-Jun-19

Entity ID Portfolio Code : E1WB0IPC0000 : E1WB0IPC0002 Entity Name Portfolio Name : IPCL Power Trading Private Limited : India_Power_Corporation_Ltd_(Form

erly_DPSC_Ltd)

•	Funds Payin(-) / Payout(+)	-240,176.65		
•	Charges			
	> NLDC Application Fees	-7.41		
	> CTU Transmission Charges	-22,342.50		
	> NLDC Scheduling & Operating Charges - Buy	-75.00		
	> NLDC Scheduling & Operating Charges - Sell	0.00		
	> STU Transmission Charges	-6,000.00		
	> Distribution Charges	0.00		
	> Any other Charges	0.00		
	> SLDC Scheduling and Operating Charges	-1,000.00		
	> ALDC Scheduling and Operating Charges	0.00		
0	Fees	-1,500.00		
	> IGST	-270.00		
	> SGST	0.00		
	> CGST	0.00		
	> UTGST	0.00		
	Total	-271,371.56		

- NLDC Application Fee = ₹ 5,000.00 / (No of Successful Portfolios 675).
- Injection CTU Transmission Charges = ₹ 174.10/ MWh.
- Drawal CTU Transmission Charges = ₹ 297.90/ MWh.
- NLDC Scheduling & Operating Charges Buy = ₹ 1.00 x (Total Traded Buy Qty in MWh) NLDC Scheduling & Operating Charges Sell = ₹ 1.00 x (Total Traded Sell Qty in MWh)
- State Transmission/Distribution Charges and Scheduling and Operating Charges are as per the Rate specified in Standing Clearance.
- Trade details displayed on the next page Annexure A.





DAILY OBLIGATION SUMMARY REPORT

Daily Trade Report

Period	Qty in MW	Rate/MWh	Amount in ₹	Period	Qty in MW	Rate/MWh	Amount in ₹
00:00 - 00:15	2.00	4,299.48	-2,149.74	12:00 - 12:15	5.00	2,678.84	-3,348.5
00:15 - 00:30	2.00	4,250.10	-2,125.05	12:15 - 12:30	5.00	2,678.99	-3,348.74
00:30 - 00:45	2.00	3,959.93	-1,979.97	12:30 - 12:45	5.00	2,702.77	-3,378.46
00:45 - 01:00	2.00	3,704.58	-1,852.29	12:45 - 13:00	5.00	2,995.05	-3,743.8
01:00 - 01:15	2.00	3,704.33	-1,852.17	13:00 - 13:15	2.00	2,995.05	-1,497.53
01:15 - 01:30	2.00	3,601.60	-1,800.80	13:15 - 13:30	2.00	2,995.44	-1,497.72
01:30 - 01:45	2.00	3,601.47	-1,800.74	13:30 - 13:45	2.00	2,995.25	-1,497.63
01:45 - 02:00	2.00	3,405.00	-1,702.50	13:45 - 14:00	2.00	2,850.87	-1,425.44
02:00 - 02:15	2.00	3,590.51	-1,795.26	14:00 - 14:15	2.00	2,995.11	-1,497.56
02:15 - 02:30	2.00	3,449.34	-1,724.67	14:15 - 14:30	2.00	3,056.28	-1,528.14
02:30 - 02:45	2.00	3,171.60	-1,585.80	14:30 - 14:45	2.00	3,080.88	-1,540.4
02:45 - 03:00	2.00	3,072.09	-1,536.05	14:45 - 15:00	2.00	3,231.52	-1,615.76
03:00 - 03:15	2.00	3,056.05	-1,528.03	15:00 - 15:15	2.00	3,270.43	-1,635.22
03:15 - 03:30	2.00	2,995.08	-1,497.54	15:15 - 15:30	2.00	3,250.74	-1,625.37
03:30 - 03:45	2.00	2,678.75	-1,339.38	15:30 - 15:45	2.00	3,268.46	-1,634.23
03:45 - 04:00	2.00	2,500.20	-1,250,10	15:45 - 16:00	2.00	3,250,65	-1,625.33
04:00 - 04:15	2.00	2,320.80	-1,160.40	16:00 - 16:15	2.00	3,250.77	-1,625.39
04:15 - 04:30	2.00	2,250.68	-1,125.34	16:15 - 16:30	2.00	3,224.22	-1,612.11
04:30 - 04:45	2.00	2,500.19	-1,250.10	16:30 - 16:45	2.00	3,269.21	-1,634.6
04:45 - 05:00	2.00	2,250.29	-1,125.15	16:45 - 17:00	2.00	3,100.87	-1,550.44
05:00 - 05:15	2.00	2,050.64	-1,025.32	17:00 - 17:15	5.00	3,056,25	-3,820.3
05:15 - 05:30	2.00	2,250.76	-1,125.38	17:15 - 17:30	5.00	2,970.22	-3,712.78
05:30 - 05:45	2.00	1,999.62	-999.81	17:30 - 17:45	5.00	2,839.22	-3,549.03
05:45 - 06:00	2.00	2,400.21	-1,200.11	17:45 - 18:00	5.00	2,810.39	-3,512.99
06:00 - 06:15	2.00	2,995.51	-1,497.76	18:00 - 18:15	5.00	1,799.85	-2,249.81
06:15 - 06:30	2.00	2,996.00	-1,498.00	18:15 - 18:30	5.00	2,500.55	-3,125.69
06:30 - 06:45	2.00	2,995.44	-1,497.72	18:30 - 18:45	5.00	2,799.37	-3,499.21
06:45 - 07:00	2.00	2,995.79	-1,497.90	18:45 - 19:00	5.00	2,995.54	-3,744.43
07:00 - 07:15	2.00	2,487.41	-1,243.71	19:00 - 19:15	5.00	2,995.91	-3,744.89
07:15 - 07:30	2.00	1,801.75	-900,88	19:15 - 19:30	5.00	3,449.91	-4,312.39
07:30 - 07:45	2.00	1,799.61	-899.81	19:30 - 19:45	5.00	3,924.27	-4,905.34
07:45 - 08:00	2.00	1,509.04	-754.52	19:45 - 20:00	5.00	4,249.23	-5,311.54
08:00 - 08:15	2.00	1,096.89	-548,45	20:00 - 20:15	5.00	3,928.56	-4,910.70
08:15 - 08:30	2.00	1,228.94	-614.47	20:15 - 20:30	5.00	3,990.35	-4,987.94
08:30 - 08:45	2.00	1,499.27	-749.64	20:30 - 20:45	5.00	4,300.74	-5,375.93
08:45 - 09:00	2.00	1,802.67	-901.34	20:45 - 21:00	5.00	4,299.20	-5,374.00
09:00 - 09:15	5.00	1,850.83	-2,313.54	21:00 - 21:15	5.00	4,850.93	-6,063.66
09:00 - 09:15	5.00	2,249.30	-2,811.63	21:15 - 21:30	5.00	5,042.17	-6,302.71
	5.00	2,569.93		CALL THE SECOND	5.00	5,050.72	1170-1017
09:30 - 09:45	TO THE RESIDENCE AND ADDRESS OF THE PERSON O	2,735.10	-3,212.41 -3,418.88	21:30 - 21:45 21:45 - 22:00	5.00	5,269.49	-6,313.40 -6,586.86
09:45 - 10:00	5.00						
10:00 - 10:15	5.00	2,735.23	-3,419.04 -3,419.41		2.00	5,719.12	-2,859.56
10:15 - 10:30	5.00	2,735.53		22:15 - 22:30	2.00	5,753.60	-2,876.80
10:30 - 10:45	5.00	2,735.81	-3,419.76	22:30 - 22:45	2.00	5,495.15	-2,747.58
10:45 - 11:00	5.00	2,800.44	-3,500.55	22:45 - 23:00	2.00	5,493.70	-2,746.85
11:00 - 11:15	5.00	2,735.17	-3,418.96	23:00 - 23:15	2.00	5,496.51	-2,748.26
11:15 - 11:30	5.00	2,678.80	-3,348.50	23:15 - 23:30	2.00	5,292.53	-2,646.27
11:30 - 11:45	5.00	2,702.31	-3,377.89	23:30 - 23:45	2.00	5,200.23	-2,600.12
11:45 - 12:00	5.00	2,735.16 Total Trade	-3,418.95	23:45 - 24:00	2.00 75,0000	4,939.76	-2,469.88



Block EP 4 SINDIA # INDIA # IN

ame : Akhilesh Awasthy



DAILY OBLIGATION SUMMARY REPORT

Trading Date

: 28-Jun-19

: 29-Jun-19

Entity ID Portfolio Code : E1WB0IPC0000 : E1WB0IPC0002 Delivery Date Entity Name Portfolio Name

: IPCL Power Trading Private Limited : India_Power_Corporation_Ltd_(Form

erly_DPSC_Ltd)

•	Funds Payin(-) / Payout(+)	-497,519.03
•	Charges	
terior.	> NLDC Application Fees	-7.26
	> CTU Transmission Charges	-48,259.80
	> NLDC Scheduling & Operating Charges - Buy	-162.00
	> NLDC Scheduling & Operating Charges - Sell	0.00
	> STU Transmission Charges	-12,960.00
	> Distribution Charges	0.00
	> Any other Charges	0.00
	> SLDC Scheduling and Operating Charges	-1,000.00
	> ALDC Scheduling and Operating Charges	0.00
•	Fees	-3,240.00
	> IGST	-583,20
	> SGST	0.00
	> CGST	0.00
	> UTGST	0.00
•	Total	-563,731.29

- NLDC Application Fee = ₹ 5,000.00 / (No of Successful Portfolios 689).
- Injection CTU Transmission Charges = ₹ 174.10/ MWh.
- Drawal CTU Transmission Charges = ₹ 297.90/ MWh.
- NLDC Scheduling & Operating Charges Buy = ₹ 1.00 x (Total Traded Buy Qty in MWh) NLDC Scheduling & Operating Charges Sell = ₹ 1.00 x (Total Traded Sell Qty in MWh)
- State Transmission/Distribution Charges and Scheduling and Operating Charges are as per the Rate specified in Standing Clearance.
- Trade details displayed on the next page Annexure A.





DAILY OBLIGATION SUMMARY REPORT

Daily Trade Report

Period	Qty in MW	Rate/MWh	Amount in ₹	Period	Qty in MW	Rate/MWh	Amount in ₹	
00:00 - 00:15	6.00	3,601.26	-5,401.89	12:00 - 12:15	8.00	2,500.66	-5,001.32	
00:15 - 00:30	6.00	3,601.38	-5,402.07	12:15 - 12:30	8.00	2,500.35	-5,000.70	
00:30 - 00:45	6.00	3,500.36	-5,250.54	12:30 - 12:45	8.00	2,249.96	-4,499.92	
00:45 - 01:00	6.00	3,438.55	-5,157.83	12:45 - 13:00	8.00	2,398.65	-4,797.30	
01:00 - 01:15	6,00	3,486.26	-5,229.39	13:00 - 13:15	6.00	2,250.00	-3,375.00	
01:15 - 01:30	6.00	3,486.76	-5,230.14	13:15 - 13:30	6.00	2,249.93	-3,374.90	
01:30 - 01:45	6.00	3,431.66	-5,147.49	13:30 - 13:45	6.00	2,249.78	-3,374.67	
01:45 - 02:00	6.00	3,405.15	-5,107.73	13:45 - 14:00	6.00	2,249.71	-3,374.57	
02:00 - 02:15	2:15 6.00 3,291.97		-4,937.96	14:00 - 14:15	6.00	2,249.97	-3,374.96	
02:15 - 02:30	6.00	3,269.43	-4,904.15	14:15 - 14:30	6.00	2,988.15	-4,482.23	
02:30 - 02:45	6.00	3,250.67	-4,876.01	14:30 - 14:45	6.00	2,999.61	-4,499.42	
02:45 - 03:00	6.00	3,250.65	-4,875.98	14:45 - 15:00	6.00	3,000.09	-4,500.14	
03:00 - 03:15	6.00	3,215,46	-4,823.19	15:00 - 15:15	6.00	3,000.48	-4,500.72	
03:15 - 03:30	6.00	3,193.61	-4,790.42	15:15 - 15:30	6.00	3,109.09	-4,663.64	
03:30 - 03:45	6.00	3,177.91	-4,766.87	15:30 - 15:45	6.00	3,109.76	-4,664.64	
03:45 - 04:00	6.00	3,165.40	-4,748.10	15:45 - 16:00	6.00	3,109.51	-4,664.27	
04:00 - 04:15	6.00	3,056.95	-4,585.43	16:00 - 16:15	6.00	3,200.86	-4,801.29	
04:15 - 04:30	6.00	3,100.07	-4,650.11	16:15 - 16:30	6.00	3,109.81	-4,664.72	
04:30 - 04:45	6.00	3,056.44	-4,584.66	16:30 - 16:45	6.00	3,109.76	-4,664.64	
04:45 - 05:00	6.00	3,010.09	-4,515.14	16:45 - 17:00	6.00	2,999.00	-4,498.50	
05:00 - 05:15	6.00	2,735,42	-4,103.13	17:00 - 17:15	8.00	2,839.58	-5,679.16	
05:15 - 05:30	6.00	3,000.32	-4,500.48	17:15 - 17:30	8.00	2,750.75	-5,501.50	
05:30 - 05:45	6.00	2,500.31	-3,750.47	17:30 - 17:45	8.00	2,800.80	-5,601.60	
05:45 - 06:00	6.00	2,500.92	-3,751.38	17:45 - 18:00	8.00	2,679.41	-5,358.82	
06:00 - 06:15	6.00	2,593.60	-3,890.40	18:00 - 18:15	8.00	-4,760.00		
06:15 - 06:30	6.00	2,988.19	-4,482.29	18:15 - 18:30	8,00	2,380.00	-5,546.00	
06:30 - 06:45	6.00	2,920.29	-4,380.44	18:30 - 18:45	8.00 2,839.71 8.00 3,109.94		-5,679.42	
06:45 - 07:00	6.00	2,999.04	-4,498.56	18:45 - 19:00		-6,219.88		
07:00 - 07:15	6.00	2,500.42	-3,750.63	19:00 - 19:15	8.00	3,438.30	-6,876.60	
07:15 - 07:30	6.00	2,100.35	-3,150.53	19:15 - 19:30	8.00	3,949.08	-7,898.16	
07:30 - 07:45	6.00	2,249.65	-3,374.48	19:30 - 19:45	8.00	4,299.58	-8,599.16	
07:45 - 08:00	6.00	1,593.63	-2,390.45	19:45 - 20:00	8.00	4,455.25	-8,910.50	
08:00 - 08:15	6.00	999.98	-1,499.97	20:00 - 20:15	8.00	4,299.49	-8,598.98	
08:15 - 08:30	6.00	1,139.36	-1,709.04	20:15 - 20:30	8.00	4,320.89	-8,641.78	
08:30 - 08:45	6.00	1,799.31	-2,698.97	20:30 - 20:45	8.00	4,500.94	-9,001.88	
08:45 - 09:00	6.00	2,249.48	-3,374.22	20:45 - 21:00	8.00	4,317.50	-8,635.00	
09:00 - 09:15	8.00	1,850.96	-3,701.92	21:00 - 21:15	8.00	4,469.22	-8,938.44	
09:15 - 09:30	8.00	2,249.44	-4,498.88	21:15 - 21:30	8.00	4,466.00	-8,932.00	
09:30 - 09:45	8.00	2,509.22	-5,018.44	21:30 - 21:45	8.00	4,469.33	-8,938.66	
09:45 - 10:00	8.00	2,509.89	-5,019.78	21:45 - 22:00	8.00	4,592.90	-9,185.80	
10:00 - 10:15	8.00	2,249.87	- Aller Control of the Control of th	22:00 - 22:15	6.00	4,499.22	-6,748.83	
10:15 - 10:30	8.00	2,249.84	-4,499.68	22:15 - 22:30	6.00	4,667.36	-7,001.04	
10:30 - 10:45	8.00	2,493.68		22:30 - 22:45	6.00	4,399.42	-6,599.13	
10:45 - 11:00	8.00	2,500.91	-5,001.82	22:45 - 23:00	6.00	4,398.47	-6,597.71	
11:00 - 11:15	8.00	2,550.61	-5,101.22	23:00 - 23:15	6.00		-6,508.98	
11:15 - 11:30	8.00	2,555.18	-5,110.36	23:15 - 23:30	6.00	4,339.32 4,218.86	-6,328.29	
11:30 - 11:45	8.00	2,550.04	-5,100.08	23:30 - 23:45	6.00	3,949.87	-5,924.81	
	8.00	2,735.17	-5,470.34	23:45 - 24:00	6.00	3,486.22	-5,229.33	
11:45 - 12:00	0.00	2,730.17	-5,470.34	23.43 - 24.00	0.00	5,400.22	-0,220.33	

Authorised Signatory

Name Designation : Akhilesh Awasthy

^{**} This is a computer generated report.



DAILY OBLIGATION SUMMARY REPORT

Trading Date

: 29-Jun-19

: 30-Jun-19

Entity ID Portfolio Code : E1WB0IPC0000 : E1WB0IPC0002 Entity Name Portfolio Name : IPCL Power Trading Private Limited : India_Power_Corporation_Ltd_(Form erly_DPSC_Ltd)

	Funds Payin(-) / Payout(+)	-305,287.61		
0	Charges			
	> NLDC Application Fees	-7.51		
	> CTU Transmission Charges	-32,173.20		
	> NLDC Scheduling & Operating Charges - Buy	-108.00		
	> NLDC Scheduling & Operating Charges - Sell	0.00		
	> STU Transmission Charges	-8,640.00		
	> Distribution Charges	0.00		
	> Any other Charges	0.00		
	> SLDC Scheduling and Operating Charges	-1,000.00		
	> ALDC Scheduling and Operating Charges	0.00		
•	Fees	-2,160.00		
	> IGST	-388.80		
	> SGST	0.00		
	> CGST	0.00		
	> UTGST	0.00		
	Total	-349,765.12		

- NLDC Application Fee = ₹ 5,000.00 / (No of Successful Portfolios 666).
- Injection CTU Transmission Charges = ₹ 174.10/ MWh.
- Drawal CTU Transmission Charges = ₹ 297.90/ MWh.
- NLDC Scheduling & Operating Charges Buy = ₹ 1.00 x (Total Traded Buy Qty in MWh) NLDC Scheduling & Operating Charges Sell = ₹ 1.00 x (Total Traded Sell Qty in MWh)
- State Transmission/Distribution Charges and Scheduling and Operating Charges are as per the Rate specified in Standing Clearance.
- Trade details displayed on the next page Annexure A.





DAILY OBLIGATION SUMMARY REPORT

Daily Trade Report

Period	Qty in MW	Rate/MWh	Amount in ₹	Period	Qty in MW	Rate/MWh	Amount in ₹
00:00 - 00:15	6.00	3,926.80	-5,890.20	12:00 - 12:15	6.00	2,249.47	-3,374.21
00:15 - 00:30	6.00	3,814.70	-5,722.05	12:15 - 12:30	6.00	2,249.16	-3,373.74
00:30 - 00:45	6.00	3,704.77	-5,557.16	12:30 - 12:45	6.00	2,000.19	-3,000.29
00:45 - 01:00	6.00	3,502.24	-5,253.36	12:45 - 13:00	6.00	1,799.49	-2,699.24
01:00 - 01:15	6.00	3,454.08	-5,181.12	13:00 - 13:15	3.00	2,000.53	-1,500.40
01:15 - 01:30	6.00	3,448.46	-5,172.69	13:15 - 13:30	3.00	1,799.38	-1,349.54
01:30 - 01:45	6.00	3,491.24	-5,236.86	13:30 - 13:45	3.00	2,249.09	-1,686.82
01:45 - 02:00	6.00	3,433.18	-5,149.77	13:45 - 14:00	3.00	2,249.29	-1,686.97
02:00 - 02:15	6.00	3,350.99	-5,026.49	14:00 - 14:15	3.00	2,249.57	-1,687.18
02:15 - 02:30	6.00	3,288.86	-4,933.29	14:15 - 14:30	3.00	2,249.80	-1,687.35
02:30 - 02:45	6.00	3,269.65	-4,904.48	14:30 - 14:45	3.00	2,300.61	-1,725.46
02:45 - 03:00	6.00	3,269.22	-4,903.83	14:45 - 15:00	3.00	2,702.54	-2,026.91
03:00 - 03:15	3.00	3,097.34	-2,323.01	15:00 - 15:15	3.00	2,970.70	-2,228.03
03:15 - 03:30	3,00	3,132.22	-2,349.17	15:15 - 15:30	3.00	2,999.32	-2,249.49
03:30 - 03:45	3.00	2,999.71	-2,249.78	15:30 - 15:45	3.00	2,999.13	-2,249.35
03:45 - 04:00	3.00	2,999.97	-2,249.98	15:45 - 16:00	3.00	2,850.72	-2,138.04
04:00 - 04:15	3.00	2,900.38	-2,175.29	16:00 - 16:15	3.00	2,750.63	-2,062.97
04:15 - 04:30	3.00	2,999.09	-2,249.32	16:15 - 16:30	3.00	2,702.89	-2,027.17
04:30 - 04:45	3.00	2,989.33	-2,242.00	16:30 - 16:45	3.00	2,249.79	-1,687.34
04:45 - 05:00	3.00	2,804.05	-2,103.04	16:45 - 17:00	3.00	2,118.93	-1,589.20
05:00 - 05:15	3.00	2,735.20	-2,051.40	17:00 - 17:15	6.00	2,249.10	-3,373.65
05:15 - 05:30	3.00	2,735.48	-2,051.61	17:15 - 17:30	6.00	1,957.64	-2,936.46
05:30 - 05:45	3.00	2,320.53	-1,740.40	17:30 - 17:45	6.00	2,249.02	-3,373.53
05:45 - 06:00	3.00	2,702.70	-2,027.03	17:45 - 18:00	6.00	2,180.60	-3,270.90
06:00 - 06:15	3.00	3,140.98	-2,355.74	18:00 - 18:15	6.00	1,999.26	-2,998.89
06:15 - 06:30	3.00	2,735.88	-2,051.91	18:15 - 18:30	6.00	2,320.00	-3,480.00
06:30 - 06:45	3.00	2,249.67	-1,687.25	18:30 - 18:45	6.00	2,839.68	-4,259.52
06:45 - 07:00	3.00	1,798.25	-1,348.69	18:45 - 19:00	6.00	2,995.17	-4,492.76
07:00 - 07:15	3.00	1,431.13	-1,073.35	19:00 - 19:15	6.00	3,000.73	-4,501.10
07:15 - 07:30	3.00	1,499.61	-1,124.71	19:15 - 19:30	6.00	3,269.51	-4,904.27
07:30 - 07:45	3.00	1,799.18	-1,349.39	19:30 - 19:45	6.00	3,509.86	-5,264.79
07:45 - 08:00	3.00	1,796.17	-1,347.13	19:45 - 20:00	6.00	3,549.39	-5,324.09
08:00 - 08:15	3.00	1,603.27	-1,202.45	20:00 - 20:15	6.00	3,869.50	-5,804.25
08:15 - 08:30	3,00	1,789.57	-1,342.18	20:15 - 20:30	6.00	3,928.07	-5,892.11
08:30 - 08:45	3.00	1,799.70	-1,349.78	20:30 - 20:45	6.00	3,949.18	-5,923.77
08:45 - 09:00	3.00	1,850.56	-1,387.92	20:45 - 21:00	6.00	3,950.00	-5,925.00
09:00 - 09:15	6.00	1,799.63	-2,699.45	21:00 - 21:15	6.00	3,988.65	-5,982.98
09:15 - 09:30	6.00	1,799.61	-2,699.42	21:15 - 21:30	6.00	3,990.18	-5,985.27
09:30 - 09:45	6.00	2,000.09	-3,000.14	21:30 - 21:45	6,00	4,027.50	-6,041.25
09:45 - 10:00	6.00	2,249.06	-3,373.59	21:45 - 22:00	6.00	4,149.25	-6,223.88
10:00 - 10:15	6.00	2,249.04	-3,373.56	22:00 - 22:15	3.00	3,949.43	-2,962.07
10:15 - 10:30	6.00	2,249.06	-3,373.59	22:15 - 22:30	3.00	3,949.66	-2,962.25
10:30 - 10:45	6.00	2,200.08	-3,300.12	22:30 - 22:45	3.00	3,990.33	-2,992.75
10:45 - 11:00	6.00	2,249.01	-3,373.52	22:45 - 23:00	3.00	3,949.34	-2,962.01
11:00 - 11:15	6.00	2,000.51	-3,000.77	23:00 - 23:15	3,00	3,704.78	-2,778.59
11:15 - 11:30	6.00	2,000.71	-3,001.07	23:15 - 23:30	3.00	3,704.13	-2,778.10
11:30 - 11:45	0.00						
	6.00	2,249.09	-3,373.64	23:30 - 23:45	3.00	3,704.92	-2,778.69
11:45 - 12:00	ATTENDED TO THE PERSON OF THE		-3,373.64 -3,373.83	23:30 - 23:45 23:45 - 24:00	3.00	3,704.92 3,704.86	-2,778.69 -2,778.65



Authorised Signatory

lame : Akhilesh Awasthy

Saranyu Power Trading Private Limited

(Formerly known as IPCL Power Trading Private Limited)

Tax Invoice

					LOI/	GSTIN:19AACO					1 100-1311	ORIGINAL	FOR BU	YER
Invoi	ce No: SP/2019-20/009							Transport Mo	de: NA					
Invoi	ce date: 01-07-2019							Vehicle numb	er: NA					
Rever	rse Charge (Y/N): N							Date of Suppl	y: NA					
State:	: WEST BENGAL					Code	19	Place of Supp	ly:Wes	t Bengal-713	347			
	<u></u>		Bill to	o Party						Ship t	o Part	у		
Name	: INDIA POWER CORPORA	ATION LIM	ITED					Name: INDIA	POWE	R CORPORA	TION	LIMITED		
SECT	ess: -X1-2 & 3 , BLOCK EP OR V, SALT LAKE CITY ATA-700 091	-						Address: PLOT-X1-2 & SECTOR V, SA KOLKATA-70	LT LA			×		
GS'I'IN	N: 19AABCD0340G1Z4							GSTIN: 19AAI	3CD03	40G1Z4	- 00-2011			
State:	West Bengal					Code	19	State: West B	engal	Mark that years			Code	19
							,							
Sr No.	Description of Goods/Services	SAC Code	иом	Qty (In kWh)	Rate Rs(in kwh)	Amount	Discount	Taxable Value	Rate	CGST Amount	Rate	SGST	То	otal
1	Trading Fees for Electrical Energy through IEX trading from delivery date 01.06.19 to 30.06.19	9998	kWh	7640000	0.01	76,400.00		76,400.00	9%	6,876.00	9%	6,876.00	90,:	152.00
	Total			7640000		76,400.00		76,400.00		6,876.00		6,876.00	90,:	152.00
	Total Amount In Words Paise Thirty Only	: Rupees '	rwo La	akhs Sixty T	hree Thousa	and Eight Hun	dred Eigh	nty Nine and Total Amount before Tax				76,	400,00	
				Ceritified t	hat the partic	ulars given abo	ove are tru	e and correct	Add:	CGST			6,8	876.00
	Bank - Axis Bank Limited	1		F	or Saranyu P	ower Trading P	rivate Lim	ited	Add:	SGST	mm		6,8	876.00
	A/c No. 911020015860616 (Forms W) known as RCL Power Trading							te Limited)	Total	Tax Amoun	t		13,7	752.00
	7, Shakespeare Sarani Bra	anch, Kolka	nta	115	Olkata 700 09 V		723	33	Total	Amount afte	er Tax		90,:	152.00
	IFSC Code - UTIB000000		Power Power	GST on Reverse Charge										

